

STATE MEDICAID PROMOTING INTEROPERABILITY PROGRAM 2018 STAGE 3 MODIFIED ATTESTATION REFERENCE GUIDE

ELIGIBLE PROFESSIONALS



May 10, 2019 https://www.azepip.gov/ 801 East Jefferson Street Phoenix, Arizona 85034 (602)417-4000 www.azahcccs.gov



Contents

DISCLAIMER	5
ABOUT EPIP	6
WELCOME TO THE EPIP SYSTEM HOME PAGE	7
REGISTRATION (PROVIDERS WITHOUT AN EPIP ACCOUNT)	8
PI DOCUMENT LIBRARY	9
LOG ON	10
WELCOME TO YOUR EPIP ACCOUNT HOME PAGE	11
MY ACCOUNT - HOW TO MANAGE MY ACCOUNT	12
MY ACCOUNT - HOW TO MANAGE MY ACCOUNT - CONTINUED	13
MY ACCOUNT - HOW TO MANAGE MY PASSWORD	14
MY ACCOUNT - HOW TO MANAGE MY SECURITY QUESTIONS	15
MY ACCOUNT - HOW TO MANAGE MY PAYMENTS	16
MY ACCOUNT - HOW TO MANAGE MY DOCUMENTS	17
MY ACCOUNT - HOW TO MANAGE MY EHR CERTIFICATION NUMBER	18
ATTESTATION	19
ATTESTATION INSTRUCTIONS	20
ATTESTATION INSTRUCTIONS CONTINUED	21
ATTESTATION PROGRESS	22
PROVIDER CONTACT INFORMATION	23
PATIENT VOLUME CRITERIA	24
REPORT MEDICAID PATIENT VOLUME DATA ELEMENTS	25
REPORT HOSPITAL-BASED DATA ELEMENTS	26
REPORT NEEDY PATIENT VOLUME DATA ELEMENTS	27
REPORT NEEDY PATIENT VOLUME DATA ELEMENTS CONTINUED	28
REPORT PRACTICE PREDOMINANTLY DATA ELEMENTS	29
ATTESTATION PROGRESS (AFTER PATIENT VOLUME)	30
ATTESTATION INFORMATION	31
PROGRAM YEAR 2018 FLEXIBILITY INFORMATION	32
ATTESTATION PROGRESS (AFTER ATTESTATION INFORMATION)	33
MEANINGFUL USE REQUIREMENTS FOR PROGRAM YEAR 2018 STAGE 3 MODIFIED	34
STAGE 3 OBJECTIVE 1 MEASURE 1 PROTECT PATIENT HEALTH INFORMATION	35



STAGE 3 OBJECTIVE 2 MEASURE 1 ELECTRONIC PRESCRIBING (ERX)	36
STAGE 3 OBJECTIVE 3 MEASURE 1 CLINICAL DECISION SUPPORT	37
STAGE 3 OBJECTIVE 3 MEASURE 2 CLINICAL DECISION SUPPORT	38
STAGE 3 OBJECTIVE 4 MEASURE 1 COMPUTERIZED PROVIDER ORDER ENTRY	39
STAGE 3 OBJECTIVE 4 MEASURE 2 COMPUTERIZED PROVIDER ORDER ENTRY	40
STAGE 3 OBJECTIVE 4 MEASURE 3 COMPUTERIZED PROVIDER ORDER ENTRY	41
STAGE 3 OBJECTIVE 5 MEASURE 1 PATIENT ELECTRONIC ACCESS	
STAGE 3 OBJECTIVE 5 MEASURE 2 PATIENT ELECTRONIC ACCESS	
STAGE 3 OBJECTIVE 6 MEASURE 1 COORDINATION OF CARE	44
STAGE 3 OBJECTIVE 6 MEASURE 2 COORDINATION OF CARE	45
STAGE 3 OBJECTIVE 6 MEASURE 3 COORDINATION OF CARE	46
STAGE 3 OBJECTIVE 7 MEASURE 1 – 3 HEALTH INFORMATION EXCHANGE	47
STAGE 3 OBJECTIVE 7 MEASURE 1 HEALTH INFORMATION EXCHANGE	48
STAGE 3 OBJECTIVE 7 MEASURE 2 HEALTH INFORMATION EXCHANGE	49
STAGE 3 OBJECTIVE 7 MEASURE 3 HEALTH INFORMATION EXCHANGE	50
STAGE 3 OBJECTIVE 8 MEASURE 1 – 5 PUBLIC HEALTH AND CLINICAL DATA REGISTRY REPORTING	51
STAGE 3 OBJECTIVE 8 MEASURE 1 PUBLIC HEALTH AND CLINICAL DATA REGISTRY REPORTING	52
STAGE 3 OBJECTIVE 8 MEASURE 2 PUBLIC HEALTH AND CLINICAL DATA REGISTRY REPORTING	53
STAGE 3 OBJECTIVE 8 MEASURE 3 PUBLIC HEALTH AND CLINICAL DATA REGISTRY REPORTING	54
STAGE 3 OBJECTIVE 8 MEASURE 4 PUBLIC HEALTH AND CLINICAL DATA REGISTRY REPORTING	55
STAGE 3 OBJECTIVE 8 MEASURE 5 PUBLIC HEALTH AND CLINICAL DATA REGISTRY REPORTING	
ATTESTATION PROGRESS (AFTER OBJECTIVE MEASURES)	57
CLINICAL QUALITY MEASURES	58
CLINICAL QUALITY MEASURES FOR PERSON AND CAREGIVER-CENTERED EXPERIENCE & OUTCOMES	
CLINICAL QUALITY MEASURES FOR PATIENT SAFETY	60
CLINICAL QUALITY MEASURES FOR COMMUNICATION AND CARE COORDINATION	61
CLINICAL QUALITY MEASURES FOR COMMUNITY / POPULATION HEALTH	62
CLINICAL QUALITY MEASURES FOR COMMUNITY / POPULATION HEALTH CONT'D	63
CLINICAL QUALITY MEASURES FOR EFFICIENCY AND COST REDUCTION	64
CLINICAL QUALITY MEASURES FOR EFFECTIVE CLINICAL CARE	65
CLINICAL QUALITY MEASURES FOR EFFECTIVE CLINICAL CARE CONTINUED	66
CLINICAL QUALITY MEASURES FOR EFFECTIVE CLINICAL CARE CONTINUED	67
CLINICAL QUALITY MEASURES FOR EFFECTIVE CLINICAL CARE CONTINUED	68
CLINICAL QUALITY MEASURES FOR EFFECTIVE CLINICAL CARE CONTINUED	69
APPENDICES	70
APPENDIX A – MEDICAID PATIENT VOLUME REPORT LAYOUT	71



APPENDIX B – MEDICAID HOSPITAL-BASED REPORT LAYOUT	72
APPENDIX C – NEEDY PATIENT VOLUME REPORT LAYOUT	73
APPENDIX D – NEEDY PRACTICE PREDOMINANTLY REPORT LAYOUT	74
APPENDIX E – DEFINITIONS	75
APPENDIX F – FREQUENTLY ASKED QUESTIONS REGARDING REGISTRATION	76
APPENDIX F – FREQUENTLY ASKED QUESTIONS REGARDING REGISTRATION	77
APPENDIX F – FREQUENTLY ASKED QUESTIONS REGARDING ATTESTATIONS	78
APPENDIX F – FREQUENTLY ASKED QUESTIONS REGARDING MEANINGFUL USE	79
APPENDIX F – FREQUENTLY ASKED QUESTIONS REGARDING PAYMENT	80
APPENDIX G – ELECTRONIC FUNDS TRANSFER ACH FORM INSTRUCTIONS	81
APPENDIX G – ELECTRONIC FUNDS TRANSFER ACH FORM INSTRUCTIONS (CONTINUED)	82
APPENDIX H – ELECTRONIC FUNDS TRANSFER ACH FORM SAMPLE	83
ADDENDIVI CONTACTUS	0.4



Disclaimer

The Arizona Health Care Cost Containment System Administration (AHCCCS) is providing this material as an informational reference for physician and non-physician practitioner providers.

Although every reasonable effort has been made to assure the accuracy of the information within these pages at the time of posting, the Medicare and Medicaid program is constantly changing, and it is the responsibility of each physician, non-physician practitioner; supplier or provider to remain abreast of the Medicare and Medicaid program requirements.

Medicare and Medicaid regulations can be found on the CMS Web site at *http://www.cms.gov.*

Important Notice – Third Party Attestation

The Arizona Medicaid Program does not allow third party attestation for Eligible Providers in the Electronic Provider Incentive Payment System (ePIP).

Eligible Providers should actively participate in the attestation process in ePIP.

Eligible providers are responsible for the completeness and accuracy of the information provided in their attestation in ePIP.



About ePIP

About ePIP

The Arizona Medicaid Promoting Interoperability Program (formerly the Electronic Health Record Incentive Program) will provide incentive payments to eligible professionals and eligible hospitals as they demonstrate adoption, implementation, upgrading, or meaningful use of certified EHR technology. This incentive program is designed to support providers in this period of Health IT transition and instill the use of EHRs in meaningful ways to help our nation to improve the quality, safety, and efficiency of patient health care.

This web application is for the Arizona Medicaid Promoting Interoperability Program. Those electing to partake in the program will use this system to register and participate in the program.

Administration:

The Arizona Health Care Cost Containment System (AHCCCS) is responsible for the implementation of Arizona's Medicaid Promoting Interoperability Program. Until the end of the program, AHCCCS will disburse payments to providers who adopt, implement, upgrade or demonstrate meaningful use of certified EHR technology. For detailed information, visit AHCCCS website

Resources:

Reference materials for Registration and Attestation are available to explain how to complete these modules. Reference guides, eligibility and payment worksheets, links to a list of EHR technology that is certified for this program, and other general resources will help you complete registration and attestation. For detailed information, visit **AHCCCS website**

Eligible to Participate:

Providers under the AHCCCS Medicaid program are eligible to participate in the Arizona EHR Incentive Program if they meet the program's requirements. For detailed information, visit **AHCCCS website**

Eligible Hospitals (EHs)

Medicaid EHs include:

- Acute Care Hospitals (including Critical Access Hospitals and Cancer Hospitals) with at least 10% Medicaid
 patient volume
- · Children's Hospitals (not required to meet a Medicaid patient volume)

Eligible Professionals (EPs)

Medicaid EPs include:

- Physicians
- · Nurse Practitioners
- · Certified Nurse Midwife
- Dentists
- Physicians Assistants who practice in a Federally Qualified Health Center (FQHC) or Rural Health Clinic (RHC) that is led by the Physician Assistant

Additionally, Medicaid EPs must also:

- Have a minimum of 30% Medicaid patient volume
- · Have a minimum of 20% or 30% patient volume for Pediatricians, OR
- · Practice predominantly in a FQHC or RHC and have at least 30% patient volume attributed to needy individuals

NOTES: EPs may NOT be hospital-based. This is defined as any provider who furnishes 90% or more of their services in a hospital setting (inpatient or emergency department).

Practice predominantly is defined as any provider who furnishes over 50% of their services over a 6-month period at a FQHC/RHC facility.



Providers must complete and submit an attestation in the ePIP System each program year in order to apply for the program.

Go to the ePIP System by clicking here



Welcome to the ePIP System Home Page

AHCCCS Promoting Interoperability Program

(formerly referred to as the EHR Incentive Payment Program)

This is the official web site for the Arizona Promoting Interoperability Program that provides incentive payments to eligible professionals and eligible hospitals as they adopt, implement, upgrade, or demonstrate meaningful use of certified EHR technology.

Your ePIP account is where you interface with the system to maintain your Promoting Interoperability Program information and track your incentive payments.

If you have not already registered with CMS and have not obtained a **CMS Registration ID**, click **here** to find out about registering with CMS.

NOTE: The deadline for registration in the Arizona Promoting Interoperability Program was June 30th, 2017 (The end of the 2016 Program Year). No new registrations are being accepted for this program, except for EPs enrolled in another state on or before Program Year 2016 and are transferring into Arizona. Contact the EHR Incentive Payments

Team for more information

The Centers for Medicare & Medicaid Services (CMS) governs the Promoting Interoperability Program. For more information please see the CMS.gov Promoting Interoperability Program

ePIP Program Announcements

- CMS has re-branded the program as the Promoting Interoperability Program
- Program Year 2018 will be open from January 1st 2019 thru December 31st 2019
- Stage 3 Meaningful Use in Program Year 2018 is optional

Beginning in 2011, the Promoting Interoperability Program (formerly the Electronic Health Records (EHR) Incentive Program) was developed to encourage eligible professionals and eligible hospitals to adopt, implement, upgrade (AIU), and demonstrate meaningful use of certified EHR technology.

- and demonstrate meaningful use of certified EHR technology.
 The program is administered voluntarily by states and territories, and will pay incentives through 2021. Eligible professionals are eligible for incentive payments for 6 years, and participation years do not have to be consecutive.
 - The last year that an eligible professional can begin participation is 2016. Incentive payments for eligible
 professionals under the Medicaid Promoting Interoperability Program are up to \$63,750 over 6 years.
 - Eligible professionals can receive an incentive payment for adopting, implementing, or upgrading (AIU) certified EHR technology in their first year of participation. In subsequent years, eligible professionals can receive incentive payments for successfully demonstrating meaningful use.

What are Meaningful Use Stages?

Meaningful use requirements for 2017-2018

Meaningful Use (MU) for Program Year 2017-2018: EPs with systems certified with a 2014 CEHRT will be attesting to Modified Stage 2 Objectives:

- 1. Protect electronic health information created or maintained by the CEHRT through the implementation of appropriate technical capabilities.
- 2. Use clinical decision support to improve performance on high-priority health conditions
- Use computerized provider order entry for medication, laboratory, and radiology orders directly entered by any licensed health care professional who can enter orders into the medical record per state, local, and professional guidelines
- 4. Generate and transmit permissible prescriptions electronically (eRx).
- The EP who transitions their patient to another setting of care or provider of care or refers their patient to another provider of care provides a summary care record for each transition of care or referral.
- Use clinically relevant information from CEHRT to identify patient-specific education resources and provide those resources to the patient
- 7. The EP who receives a patient from another setting of care or provider of care or believes an encounter is relevant performs medication reconciliation.
 8. Provide patients the ability to view online download, and transmit their health information within 4 business.
- 8. Provide patients the ability to view online, download, and transmit their health information within 4 business days of the information being available to the EP.
- 9. Use secure electronic messaging to communicate with patients on relevant health information.
- 10. The EP is in active engagement with a public health agency to submit electronic public health data from CEHRT except where prohibited and in accordance with applicable law and practice.

Starting with Program Year 2017, providers with systems that have a 2015 CEHRT will be eligible to attest (optional) to Stage 3 Objectives.

- Protect electronic protected health information (ePHI) created or maintained by the CEHRT through the implementation of appropriate technical, administrative, and physical safeguards.
- 2. Generate and transmit permissible prescriptions electronically (eRx)
- Implement clinical decision support (CDS) interventions focused on improving performance on high-priority health conditions.
- 4. Use computerized provider order entry (CPOE) for medication, laboratory, and diagnostic imaging orders directly entered by any licensed healthcare professional, credentialed medical assistant, or a medical staff member credentialed to and performing the equivalent duties of a credentialed medical assistant, who can enter orders into the medical record per state, local, and professional guidelines.
- The EP provides patients (or patient-authorized representative) with timely electronic access to their health information and patient-specific education.
- 6. Use CEHRT to engage with patients or their authorized representatives about the patient's care.
- 7. The EP provides a summary of care record when transitioning or referring their patient to another setting of care, receives or retrieves a summary of care record upon the receipt of a transition or referral or upon the first patient encounter with a new patient, and incorporates summary of care information from other providers into their EHR using the functions of CEHRT.
- The EP is in active engagement with a public health agency or clinical data registry to submit electronic public
 health data in a meaningful way using certified EHR technology, except where prohibited, and in accordance
 with applicable law and practice.

Detailed documentations for all of these objectives can be found in the EHR Document Library.

The ePIP
System
Welcome screen
consists of six
menu
navigational
topics.

- 1. Home
- 2. Log On
- 3. Register
- 4. About
- 5. PI Doc Library
- 6. Contact Us

ePIP Program Announcement Update:

ePIP is accepting attestations for Program Year 2018 until August 31, 2019 (subject to CMS approval).

TIPS:

Helpful links are located in the footer of the web page.



Registration (Providers Without an ePIP Account)

Provider Registration

ePIP New Account Creation / Registration Notice

New providers who have not yet participated in the EHR Incentive Program will not be permitted to register to set-up an ePIP account after July 1st, 2017.

Transferring providers who have participated in the EHR Incentive Program outside of Arizona and received a payment are permitted to register to set-up an ePIP account.

Existing providers who have participated in the EHR Incentive Program in Arizona and received a payment are permitted to update their registration by modifying their CMS registration.

User Agreement

User Agreement / Identification / Verify Information / Register

Provider Incentive Payments User Agreement

Registration Instructions

Welcome to the Registration page. Arizona Medicaid providers must register for the Arizona Medicaid EHR Incentive Program using this system. Completing the State registration is a prerequisite for completing the State attestation.

User Electronic Funds Transfer (EFT) Records

Providers and if applicable, their payee (entity receiving payment) must have an active Electronic Funds Transfer record with AHCCCS in order to receive payments. If you are not currently set up to receive electronic payment, please Click Here to set up electronic funds transfer record.

Data Requirements

Please be prepared to provide the following information:

- National Provider Identifier (NPI)
- Tax Identification Number (TIN)
- CMS Registration ID: (Obtained when registered with www.cms.gov)
- AHCCCS Provider Number (APN)
- CCN (For Hospitals Only)

AHCCCS User Agreement Terms & Conditions:

This site displays confidential information from AHCCCS Administration and is to be used only by AHCCCS providers intending to receive incentive payments. You are liable for the accuracy of all data that you provide to this site in order to receive incentive payments from AHCCCS. If you use the system for any other purpose other than intended, your account may be canceled, your payments withheld and you may be subject to criminal prosecution.

☐ I have reviewed and agree to the Terms & Conditions in the AHCCCS User Agreement listed above

Regarding Providers without an ePIP Account:

Only providers who already received payment and transferring to Arizona from other states can still set-up an ePIP account.

Providers must agree to the Terms & Conditions in order to register.

Program Year 2016 was the last year for providers to begin participation in the Promoting Interoperability Program.

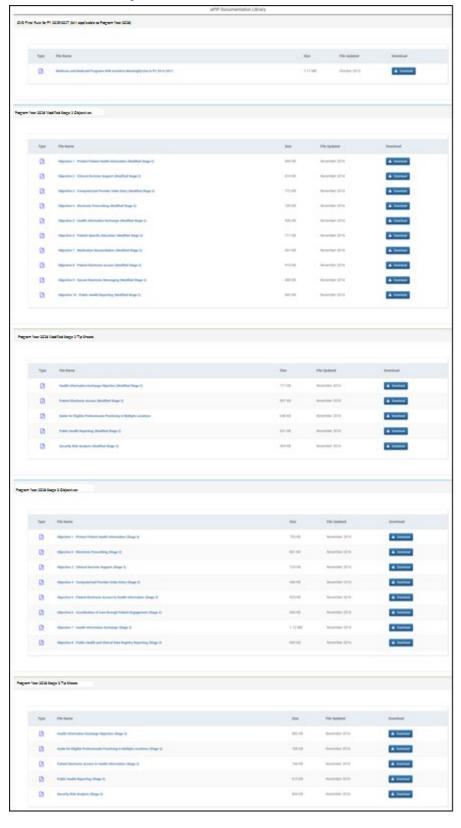
You must agree by checking the box in order to proceed.



Your NPI number can be verified at the following link: https://npiregistry.cms.hhs.gov/registry/



PI Document Library



Use our PI Document Library to navigate quickly to the Meaningful Use requirements.

Click the link or Click the download button to view details on the 2018 Meaningful Use Objectives for Stage 2 Modified or Stage 3.

For more information on the 2018 Program Requirements at CMS, click here.



Log On

Log On User name Password Remember me? Log On Forgot your password? Click Here to reset your password. If you do not have an account, please Register The AHCCCS Promoting Interoperability Program is currently open for Program Year 2018. Any questions or concerns should be directed to the EHR Incentive Team at 602-417-4333 or EHRIncentivePayments@azahcccs.gov	Providers who already have an ePIP account must log on in order to access their account. If you forgot your password, you can reset your password by clicking the link below the Log On button. Please allow an hour for server to respond to your request. Go to the ePIP System by
Password Reset To reset your password please enter your UserName. User Name Continue	clicking here
Need help? E-mail the Promoting Interoperability Program T TIP EHRIncentivePayments@azahcccs.gov or call us at 602-417	



Welcome to Your ePIP Account Home Page

Welcome To Your ePIP Account

Your ePIP account is where you interface with the system to maintain your qualifying information and track your incentive payments. The menu on the left-hand side of this page is where you navigate the various system functions.

The next step after you register is to **Attest** to create your application to receive your incentive payment. This is where you will input your system's CMS EHR Certification ID & required patient volume metrics, as well as make your attestation MU (Meaningful Use) of EHR Certified technology.

You may go to Manage My Account at any time to check your information for accuracy and/or to make any changes to the contact information you have furnished. (e.g. Email address, contact person, etc.)

Once you attestation has been submitted, you can navigate to the **Payments** section to check the processing status of your incentive payments.

ePIP Program Announcements

- . CMS has re-branded the program as the Promoting Interoperability Program
- · Program Year 2018 is now open and accepting attestations
- · Stage 3 Meaningful Use in Program Year 2018 is optional

HOME

Returns you to this page.

MY ACCOUNT

- Manage My Account: Review & edit your contact information.
- · Change My Password: Change the password for your account
- · Modify My Security Questions: Create or modify the security questions associated with your account
- · Payments: Track your payments for separate program years.
- · Manage Documents: Upload supporting documentation for your attestations
- · EHR Certificate Validation Tool: Determine if your CEHRT Identifier is valid

ATTEST

Create & maintain attestations for separate program years.

CONTACT US

Contact the AHCCCS EHR Incentive Payments Group

EHR DOCUMENT LIBRARY

A collection of PDF documents from CMS regarding the EHR Incentive Payment Program



Helpful links are located in the footer of the web page.

The ePIP Account Welcome screen consists of six menu topics to navigate through the attestation.

- 1. Home
- 2. My Account
- □ Manage My Account
- Change My Password
- Modify My Security Questions
- Payments
- □ Manage Documents
- □ EHR Certificate Validation Tool
- 3. Attest
- 4. Contacts
- PI Team
- CONTRACT OF CONTRACTS
- 5. PI Doc Library
- 6. Log Off

ePIP Program Announcement Update:

ePIP is accepting attestations for Program Year 2018 until August 31, 2019 (subject to CMS approval).



My Account - How to Manage My Account

My Account Details CMS Information National Provider Identifier (NPI): Your data will appear here. Tax Identification Number (TIN): Payee NPI: If incorrect or incomplete, follow the instructions below Payee TIN: to modify. Payee TIN Type: Provider Name: Allow 48 hours for an update. Address: Email: Phone: CMS EHR Certification ID: Provider Type: If the above information is incorrect, please navigate to the CMS Registration & Attestation System to correct the above data.

My Account page has six drop down navigation menus to help you manage your ePIP Account.

Let's take a look at:

- □ Change My Password
- ☐ Modify My Security Questions
- Payments
- ☐ Manage Documents
- ☐ EHR Certificate Validation Tool

Manage My Account allows you to add an authorized secondary contact (optional).

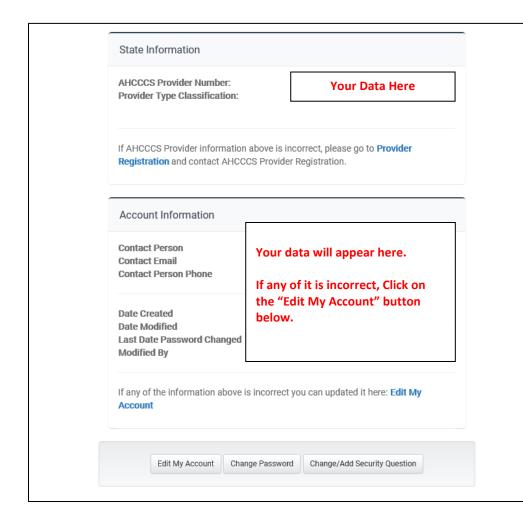
This person does not have access to ePIP but is permitted to communicate with the State to answer general program inquiries and to help you gather your documentation for the attestation.



Click Edit My Account to add or update an authorized secondary contact.



My Account - How to Manage My Account - Continued



My Account page has six drop down navigation menus to help you manage your ePIP Account.

Let's take a look at:

- ☐ Manage My Account
- ☐ Change My Password
- ☐ Modify My Security Questions
- Payments
- ☐ Manage Documents
- EHR Certificate Validation Tool

Manage My Account allows you to add an authorized secondary contact *(optional)*.

This person does not have access to ePIP but is permitted to communicate with the State to answer general program inquiries and to help you gather your documentation for the attestation.



Click Edit My Account to add or update an authorized secondary contact.



My Account - How to Manage My Password

Change Password Use the form below to change your password. New passwords must meet the complexity requirements listed below. Password Complexity Requirements: · Minimum length of nine characters. · Must contain at least one UPPER case alpha character. (ex: A) · Must contain at least one lower case alpha character. (ex: a) · Must contain at least one numeric character (ex: 1, 2, 3, etc.). · Must contain at least one special character (!, @, #, \$. etc.). · The password cannot contain three or more consecutive characters. For example: "111" or "aAa" would not be accepted. · The password cannot have 3 or more characters in common with the user name. Account Information Current password New password Confirm new password Change Password

My Account page has six drop down navigation menus to help you manage your ePIP Account.

Let's take a look at:

- Manage My Account
- □ Change My Password
- ☐ Modify My Security Questions
- Payments
- Manage Documents
- EHR Certificate Validation Tool

Change My Password allows you to modify your password at any time.

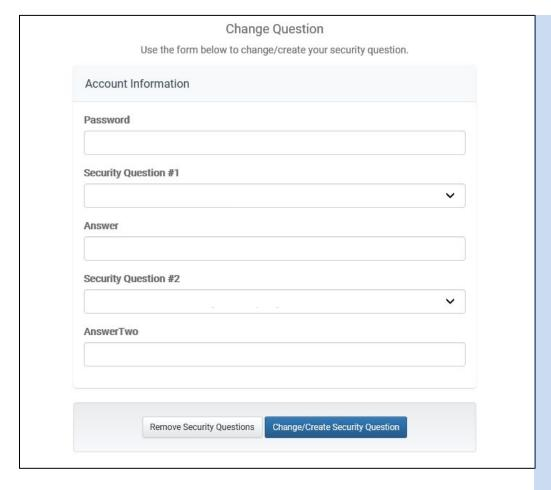
Enter your current password and then your new password.



Passwords must meet the complexity requirements displayed on the screen.



My Account – How to Manage My Security Questions



My Account page has six drop down navigation menus to help you manage your ePIP Account.

Let's take a look at:

\neg	Managa	N/N	/ Account
_	Manauc	IVI	

- Change My Password
- ☐ Modify My Security Questions
- Payments
- □ Manage Documents
- ☐ EHR Certificate Validation Tool

Modify My Security Questions allows you to create or change your security questions and answers.

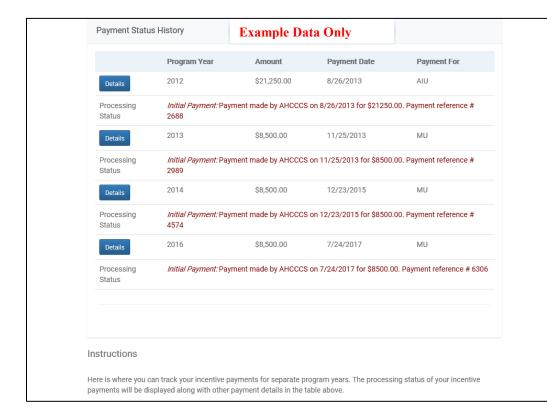
Select your security question from the drop down menu and enter your answer.



You must enter your password to modify your security questions.



My Account - How to Manage My Payments



My Account page has six drop down navigation menus to help you manage your ePIP Account.

Let's take a look:

- □ Manage My Account
- Change My Password
- ☐ Modify My Security Questions
- **Payments**
- □ Manage Documents
- ☐ EHR Certificate Validation Tool

Payments allow you to view your payment history and processing status.

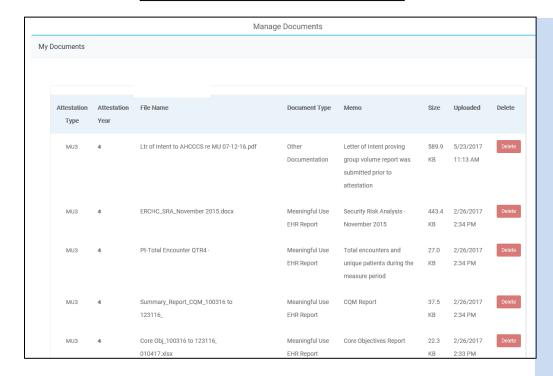


A payment processing status message is displayed to keep you updated.



My Account - How to Manage My Documents

Example Data Only



My Account page has six drop down navigation menus to help you manage your ePIP Account.

Let's take a look at:

- □ Manage My Account
- Change My Password
- ☐ Modify My Security Questions
- Payments
- □ Manage Documents
- ☐ EHR Certificate Validation Tool

Manage Documents allows you to upload your documentation that supports your attestation.

Click Create New to upload documents.



Tag your documents by selecting the appropriate label from the drop down list:

- ☑ Attestation Year describes the program year for the document
- ☑ Document Type describes the type of document you are uploading.

TIP



My Account – How to Manage My EHR Certification Number

	CMS EHR Certification Validation
irst find the CN	AS EHR Certification ID for your system using the instructions in the following CMS Link:
MS EHR Incen	tive Program Web Site
	enter your CMS EHR Certification ID into the CMS EHR Certification ID Validator below and click the Number button.
CMS EHR C	Pertification ID Validator
CMS EHR Ce	rtification ID
Verify Certific	ation Number

My Account page has six drop down navigation menus to help you manage your ePIP Account.

Let's take a look at:

_	N 10	no	~~	1.4	٠,	 sunf
	IVIC	แเล	чe	· IVI	v M	ount

- Change My Password
- ☐ Modify My Security Questions
- Payments
- ☐ Manage Documents
- ☐ EHR Certificate Validation

EHR Certificate
Validation Tool allows
you to verify your
EHR Certification
Number using the
online CMS EHR
Certification ID
Validator.



The EHR Certification Number is a unique alpha-numeric character string assigned by ONC-Authorized Testing & Certification Board after an PI system has been successfully certified.



Attestation

This Screen Shows Example Data Only

			Attest		
My Attesta	itions				
	Medicaid Payment Year	Program Year	CMS EHR Certification ID	Attestation Date	Attestation Type
Details View	First Year	2012	30000001 SVGWEAS	3/26/2013	AIU
Attestation	Completed.				
Details View	Second Year	2013	30000001SVGWEAS	9/30/2013	MU
Attestation	Completed.				
Details View	Third Year	2014	A0H1301O5JBJEAB	7/15/2015	MU
Attestation	Completed.				
Details View	Fourth Year	2016	1314E01QOS1WEAH	3/16/2017	MU
Attestation Completed.					
Begin	Fifth Year	2018			

The Attest page is where you create your attestation & view your attestation activity.

Providers must attest if they want to participate in the program (maximum of 6 payments).

Please be sure to read the Meaningful Use Stage Review and the Data Requirements.

Before Submission:

Click the Create New button to start a new attestation (new users).

Click the Begin button to start a new attestation (existing users).



Click the Edit button to complete your attestation.

After Submission:

Click the Re-submit button to modify a previously failed/rejected attestation.

Click the Details button to view the details of your attestation.

Click the View button to see a status of your Attestation Progress.



Attestation Instructions

Attestation Instructions

Welcome to the Attestation page. Arizona Medicaid providers must attest each payment year for the Medicaid Promoting Interoperability Program. Completing the State attestation is a prerequisite for determining the EHR Incentive Program payment.

In your first participation year, you demonstrated that you Adopted, Implemented or Upgraded your system to certified EHR technology. That was the first step in transforming our nation's health care system to improve quality, safety and efficiency of care to EHR technology.

Attest Options

Depending on the current status of your attestation, please select one of the following actions:

- · Begin: Begin Meaningful Use Attestation. *
- · Edit: Edit a previously started Meaningful Use Attestation that has not yet been submitted.
- · Resubmit: Resubmit a failed or rejected attestation.
- · Detail: View detail Meaningful Use Attestation that has been submitted and accepted.
- * If you are a new user of the Arizona ePIP system, please select the "Create New" option at the top of the page.

Meaningful Use Stage Overview

Meaningful Use attestations require Medicaid Eligible Professionals (EPs) participating in the EHR Incentive Program to successfully demonstrate "meaningful use" of certified EHR technology. The reporting period for Meaningful Use is a minimum of 90 days.

Requirements for Meaningful Use Measures for EPs

- Meaningful Use Stage 2 consists of 10 Meaningful Use Objectives that must be met according to CMS threshold.
 If an EP meets the criteria for and can claim an exclusion for measures that have that option, then the measure(s) is also considered met.
- Meaningful Use Stage 3 consists of 8 Meaningful Use Objectives that must be met according to CMS threshold. If an EP meets the criteria for and can claim an exclusion for measures that have that option, then the measure(s) is also considered met.

Beginning in Program Year 2017, CMS adopted final policies to align specific CQMs available to EPs participating in the Medicaid EHR Incentive Program with those available to professionals participating in the Merit-based Incentive Payment System (MIPS).

Changes include:

- The minimum amount of CQMs EPs must attest to has been reduced from 9 CQMs to 6 CQMs
- · EPs are no longer required to attest to CQMs that cover a minimum amount of NQS domains
- · 11 CQMS have been removed, leaving EPs the option to attest to 53 CQMs instead of 64 CQMs



Attestation Instructions continued

Data Requirements

Please be prepared to provide the following information:

Medicaid Patient Volume

- · Patient Volume Reporting Period [90 days] 1
- · Hospital-Based Reporting Period [12 months] 1
- Patient Volume Methodology (Individual/Aggregate)²
- · Total Patient Encounters
- Medicaid Patient Encounters [Medicaid Title XIX]
- Hospital-Based Patient Encounters [Medicaid Title XIX Inpatient Hospital & Emergency Department]

Notes:

- 1 Reporting periods are from the prior calendar year that precedes the payment year.
- ² For Individual Patient Volume Methodology:
 - · Patient Volume criteria is based on Provider's data
 - · Hospital-Based criteria is based on Provider's data
- · 2 For Aggregate Patient Volume Methodology:
 - · Patient Volume criteria is based on Practice's data
 - · Hospital-Based criteria is based on Provider's data

Additional Requirement:

Non-Hospital-Based Criteria:

EPs selecting Medicaid Patient Volume Type cannot be hospital-based. Hospital-Based Patient Encounters are encounters received at an inpatient hospital or an emergency department place of service. Hospital-Based EPs have 90 percent or more of their covered professional services in a hospital setting during the 12-month reporting period.

Needy Individual Patient Volume

- Patient Volume Reporting Period ¹
- · Practice Predominantly Reporting Period 1
- · Patient Volume Methodology
- · Total Patient Encounters
- Needy Individual Patient Encounters [Medicaid Title XIX, CHIP Title XXI & Patients Paying Below Cost]
- FQHC/RHC Facility Patient Encounters in Practice Predominantly Reporting Period
- · Total Patient Encounters in Practice Predominantly Reporting Period

Notes:

- · 1 Reporting periods
 - Patient Volume Reporting Period is a 90-day period in prior calendar year
 - Practice Predominantly Reporting Period is a 6-month period in prior calendar year

Additional Requirement:

Practice Predominantly Criteria

EPs selecting Needy Individual Patient Volume Type must practice predominantly at FQHC/RHC facilities. Practice Predominantly EPs have more than 50 percent of patient encounters at FQHC/RHC facilities place of service during the 6-month reporting period.

AIU Selection

Note: As of the end of Program Year 2016 (June 30th, 2017) the AIU Selection is no longer available

· Adopted Certified EHR

Adoption of an EHR system requires that a provider acquired, purchased or secured access to certified EHR technology.

· Implemented Certified EHR

Implementation of an EHR system requires that a provider installed or commenced utilization of certified EHR technology.

· Upgraded Certified EHR

Upgrade of an EHR system requires that a provider upgraded from existing EHR technology to certified EHR technology or expanded the functionality of existing certified EHR technology.



Attestation Progress

	Attestation Progress	
Instructions	Program Year Notes	Program Year Requirements
the data required for this attentation is grouped into calegories, in order to complete our attentation, you must complete ALL of the tasks listed below. Click on the Begin button to start performing a given step, if a step has been started, ut not completed click on the Gertinuse button to finish a step. Once a step is finished our sen click on the Modify button to change any information that was previously intered.	The AHCCCS Promoting Interoperability Program is currently open for Program Year 2018.	We encourage all provides to review the CMS documentation for Program Year 2018 before attacking. These documents are explaine at the CMS ERF whate, or in eRF in the ePP Document Library.
Practice Contact Informati	MU Program Year 2018 Attestation Requirements	
triumpels	Enter Contact Information	the part of the pa
Patient Volume (Linkocked) Incompete →	Drive Palant Volume Q	Bage
Meaningful Use (Unlocked)		
transpote	Sinter Athentiation tinls 🔾	Broger .
transport -	Attest to Ospective Measures O	the part of the pa
trompets	Attent to Circus Quality Measures 🕡	the same of the sa
Supporting Documentation	Uploads	
trompets on	Pactice Personnerity Report Q	Strape:
transport on	Meaningful Line (Intil Report 🕢	Project Co.
transpote	Security Riss Analysis Supporting Documentation ()	Steph
trompte	Public Health Reporting Supporting Socumentation (Brain Co.
trooppie	CDHRT Descumentation Q	The Branch Co.
transpire	Exclusion Supporting Documentation 🔾	trups.
Finelize Attestition		
morphi	Arbeitsfort Dylerierits	maps.
buorquie ee	Payment Appgionant Agreement	Proper Color
troomplete	MO Athertation Droclaimer and Submit Athertation	Strape:

This is where you will monitor your progress towards completion of your attestation.

Note that the ability to complete the steps on this page is sequential. You must complete the steps in sequence (top down) to access subsequent sections.

The supporting documentation must be uploaded after you complete each step.

Click the Begin button to complete each step.



Click the Continue button to finish a step.

Click the Modify button to change information previously entered.



Provider Contact Information

Provider Contact Information (*) Red asterisk indicates a required field. Provider Contact Information Provider Name (CMS) Billy Joe Evans Provider Name (State) SMITH/JOHN * Provider Phone * Provider Email Provider Business Phone 602-555-1212 **Provider Business Address** 12345 Main ST Suite 1234 Phoenix, AZ 85034 Provider Authorized Alternate Contact Information (optional) Third Party Contact Name Third Party Contact Phone Third Party Contact Email

Cancel

Example Data Only

Please make certain that your contact detail is always up to date.

You must first update your contact changes in the CMS Registration and Attestation System at the following Link: Click Here

Wait at least 48 hours for the information you modified in the CMS Registration and Attestation System to feed to your ePIP account.

Did you know that you can enter an authorized secondary contact in ePIP?



This person does not have access to ePIP but is permitted to communicate with the State to answer general program inquiries and to help you gather your documentation for the attestation.

Go to My Account, Click Manage My Account and Click Edit My Account to update your authorized secondary contact *(optional)*.



Patient Volume Criteria

Select Patient Volume Criteria Patient Volume Type Medicaid Patient Volume Needy Individuals Patient Volume (option for FQHC/RHC only) Patient Volume Type is the technique used to perform measurements. EPs participating in the EHR Incentive Program must select either Medicaid Patient Volume or Needy Individual Patient Volume. · Medicaid Patient Volume: any provider can utilize · Needy Individual Patient Volume: only available as an option for FQHC/RHC providers Patient Volume Methodology Individual Aggregate Patient Volume Methodology is the way in which EPs will report their patient volume. These providers have the option of selecting either the Individual or Aggregate Patient Volume Methodology. · Individual: sum of patient encounters for a single provider · Aggregate: sum of patient encounters for multiple providers in a Group Practice or Clinic

Patient volume is required each time you apply for the program.

Medicaid Patient Volume is an available option for all providers.

Needy Patient Volume is only an available option for providers practicing in a FQHC, RHC, or Tribal Clinic.

If you are attesting using your group Aggregate patient volume, every provider in the group must also select aggregate".

Out of State
Medicaid Patient
encounters can be
excluded in the
numerator (if not
needed to meet the
patient volume) but
must be reported in
the denominator.



Note that inclusion of out of state patient encounters is optional in the <u>numerator</u> and slows the approval process since we must validate with the respective state(s).



Report Medicaid Patient Volume Data Elements

Report Patient Volume Please enter 90-day patient volume data from the calendar year prior to the Program example, a Program Year 2018 attestation should have patient volume data from ca	
Reporting Period ^(90 days in year prior to Program Year)	
Patient Volume Reporting Period Start Date	
Patient Volume Reporting Period End Date	
All Patient Encounters ⁽⁹⁰ days in year prior to Program Year)	
Total Patient Encounters	
Note: Patient Encounters are measured by counting unique visits based on date of service per pro- same patient on the same day are counted as one visit for the rendering provider. The EP must re- services when reporting the above total (denominator).	
Medicaid Patient Encounters ⁽⁹⁰ days in year prior to Program Year)	
Arizona Medicaid Patient Encounters	
Note: Patient Encounters are measured by counting unique visits based on date of service per pro- same patient on the same day are counted as one visit for the rendering provider. The EP must re- when reporting the above Medicaid patient encounters (numerator).	
Optional Border States	
California Medicaid Patient Encounters	
Colorado Medicaid Patient Encounters	
New Mexico Medicaid Patient Encounters	
Nevada Medicaid Patient Encounters	
Utah Medicaid Patient Encounters	
Next Previous Cancel	

Medicaid Patient Volume is the percentage of Medicaid Title XIX patient encounters in the reporting period.

Providers selecting this option must also demonstrate that they are not hospital-based.

Patient Volume
Reporting dates
must be a
continuous <u>90-day</u>
period selected
from the year prior
to the program
year.

Out of State
Medicaid Patient
encounters can be
excluded in the
numerator (if not
needed to meet the
patient volume) but
must be reported in
the denominator.



Data to determine the Patient Volume includes all Place of Services.

The numerator is Medicaid Title XIX patient encounters only.

The denominator is All patient encounters [Medicaid and Non-Medicaid].



Report Hospital-Based Data Elements

Reporting Period ^(12 months in year prior to Program Year)	
Hospital-Based Reporting Period Start Date	
Hospital-Based Reporting Period End Date	
All Medicaid Patient Encounters (12 months in year prior to Program Year)	
EP Total Medicaid Patient Encounters	
Note: Patient Encounters are measured by counting unique visits based on date of sisame patient on the same day are counted as one visit for the rendering provider. The	
when reporting the above total (denominator).	
when reporting the above total (denominator). Medicaid Hospital-Based Patient Encounters (12 months in year prior to Progra	
Salara Salar	
Medicaid Hospital-Based Patient Encounters (12 months in year prior to Progra EP Medicaid Inpatient Hospital Patient Encounters [POS21]	
Medicaid Hospital-Based Patient Encounters ^{(12 months} in year prior to Progra	am Year) ervice per provider per patient. Multiple claims for the e EP must report all Medicaid Title XIX Inpatient Hospita

Providers selecting
Medicaid Patient
Volume must
demonstrate that they
are not hospital-based.

The Hospital-based Reporting date is the 12month period from the year prior to the program year.

Hospital-Based providers have 90% or more of their Medicaid Title XIX patient encounters in a hospital setting defined as:

→Inpatient
Hospital [POS 21]
→Emergency

Department [POS 23]

Providers may need to obtain patient encounter data from the hospital and should consider requesting it in advance.



Data to determine the Medicaid Hospital-Based includes all Place of Services.

Numerator is Medicaid Title XIX IP & ED patient encounters only [POS 21 & POS 23].

Denominator is All Medicaid Title XIX patient encounters [All Place of Services].



Report Needy Patient Volume Data Elements

Reporting Period ^(90 days in year prior to Program Year)					
Patient Volume I	Reporting Period Start D	ate			
Patient Volume I	Reporting Period End Da	nte			
EP Total Patient	Encounters ⁽⁹⁰ days in	year prior to Progran	n Year)		
Total Patient Enco	unters				
Note: Patient Encounters are measured by counting unique visits based on date of service per provider per patient. Multiple claims for the same patient on the same day are counted as one visit for the rendering provider. The EP must report all Medicaid & Non-Medicaid places of services when reporting the above total (denominator).					
Arizona Encounte	ers (90 days in year prior t	to Program Year)			
	Medicaid Title XIX	CHIP Title XXI	Patients Paying Below Cost		
Arizona Needy Individual Patient Encounters					

Report Patient Volume

Needy Patient Volume is the percentage of needy patient encounters in the reporting period.

Needy patient encounters are classified as Medicaid Title XIX, CHIP Title XXI & Patients Paying Below Cost (sliding scale) encounters.

Non-Needy patient encounters are Medicare, Private Insurance, Self-Pay, Commercial, etc.

Providers selecting this option must also demonstrate that they practiced predominantly in a FQHC, RHC or Tribal Clinic.

Patient Volume
Reporting dates must
be a continuous <u>90-day</u> period selected
from the year prior to
the program year.



Data to determine the Patient Volume includes all Place of Services.

The numerator is Needy Patient Encounters only.

The denominator is All patient encounters [Needy & Non-Needy].



Report Needy Patient Volume Data Elements continued

State	Medicaid Title XIX	CHIP Title XXI	Patients Paying Below Cost
california Needy ndividual Patient incounters			
Colorado Needy ndividual Patient Encounters			
New Mexico Needy Individual Patient Encounters			
Nevada Needy ndividual Patient Encounters			
Jtah Needy ndividual Patient Encounters			

Here is where you report your Medicaid out of state patient encounters for our Border States (optional if you wish to include in the numerator).

Please note that Out of State Medicaid Patient encounters can be excluded in the numerator (if not needed to meet the patient volume) but must be reported in the denominator.



Note that inclusion of out of state patient encounters is optional in the <u>numerator</u> and slows the approval process since we must validate with the respective state(s).



Report Practice Predominantly Data Elements

Report Practice Predominantly Patient Encounters Providers selecting **Needy Patient** Reporting Period Cancel Previous Volume must demonstrate that Practice Predominantly Reporting Period Start Date they practiced predominantly in a FQHC, RHC or Practice Predominantly Reporting Period End Date Tribal Clinic. **Practice** Predominantly All Patient Encounters Reporting dates is a 6-month period from EP Total Patient Encounters (in Practice Predominantly the year prior to the Reporting Period) program year. Practice Practice Predominantly Encounters predominantly providers have more than 50% of their EP FQHC/RHC Facility Patient Encounters (in Practice Predominantly Reporting Period) patient encounters in a FQHC, RHC or Tribal Clinic.



Data to determine the Practice Predominantly includes all Place of Services.

Numerator is FQHC, RHC or Tribal Clinic patient encounters only [inside facility].

Denominator is for All Place of Services [inside & outside the facility].



Attestation Progress (After Patient Volume)



Note that as you complete each step:

- ☑ Column on the left changes from "Incomplete" to "Completed" status
- ☑ Column on the right changes from "Begin" to "Modify" designation.

Remember that each requirement task must be followed sequentially.



Click the Begin button to complete each step.

Click Continue button to finish a step.

Click Modify button to change information previously entered.



Attestation Information

(*) Red asterisk indicat				
EHR certification numb				
* Please provide your	EHR Certification number:			
	date the system with the EHR Cer	tification number above		
was implemented:				
EHR Reporting Period				
Program Year: 2018 (selecting your reporting period fro	m Calendar Year 2018)		
Please select an EHR	Reporting Period of 90 days.			
* EHR Reporting Perio	od Start Date			
* EHR Reporting Perio	nd End Date			
Line reporting i ene	od Elid Date			
0	ies to Meaningful Use Objective M	easures. The Meaningful L	Jse EHR Report s	hould align with this
data range.	Note: This date range applies to C	linical Quality Massuras		
	(selecting your reporting period fro			
	d: Clinical Quality Measures should		eriod of 90 days.	It does not need to match
the 90 day period sele	ected for Meaningful Use.	•	-	
* CQM Reporting Perio	od Start Date			
* CQM Reporting Perio	od End Date			
This data range applie	so to Clinical Quality Managera. The	COM Depart should align	with this data ro	ngo.
EHR Locations	es to Clinical Quality Measures. The	e CQIVI Report siloulu aligii	i witti tilis tiata ia	ilige.
	rk at multiple sites, at least 50% of	all encounters must take	place at a locatio	n(s) with a certified EHR
	ystem. Please specify:			(-,
	ple practice locations?		O V O N-	
* Enter the total number			O Yes ● No	
* Enter the total number	er of locations:			
* Enter the total number	er of locations with certified EHR	tachnologic		
" Litter the total number	ei oi locations with certified Erik	technology.		
Flinible number				td
Eligible prote	essionals who practice in multiple			
			-	
	ully participate in the Medicaid Elec	tronic Health Record (EHR	R) Incentive Progr	
Below are lin	nks to the CMS Tip Sheets for Stag	tronic Health Record (EHR e 2 and Stage 3 outlining t	R) Incentive Progr hese steps.	am.
Below are lin	nks to the CMS Tip Sheets for Stag ye 2 Tip Sheet	etronic Health Record (EHR e 2 and Stage 3 outlining the	R) Incentive Progr hese steps. Stage 3 Tip Shee	am. et
Below are lin Stag * Enter the address(e	uks to the CMS Tip Sheets for Stag le 2 Tip Sheet es) of your service location(s) with	ctronic Health Record (EHR e 2 and Stage 3 outlining the CEHRT that associated wi	R) Incentive Progr hese steps. Stage 3 Tip Shee th this attestation	am. et n:
Below are lin	uks to the CMS Tip Sheets for Stag ge 2 Tip Sheet es) of your service location(s) with Suite #	ctronic Health Record (EHR e 2 and Stage 3 outlining ti : CEHRT that associated wi City	R) Incentive Progr hese steps. Stage 3 Tip Shee th this attestation State	am. et
Below are lin Stag * Enter the address(e	nks to the CMS Tip Sheets for Stag te 2 Tip Sheet es) of your service location(s) with Suite # Enter any additional pra	ctronic Health Record (EHR e 2 and Stage 3 outlining the CEHRT that associated wi	R) Incentive Progr hese steps. Stage 3 Tip Shee th this attestation State EHRT:	am. et n:
Below are lin Stag * Enter the address(e	uks to the CMS Tip Sheets for Stag ge 2 Tip Sheet es) of your service location(s) with Suite #	ctronic Health Record (EHR e 2 and Stage 3 outlining ti : CEHRT that associated wi City	R) Incentive Progr hese steps. Stage 3 Tip Shee th this attestation State	am. et n:
Below are lin Stag * Enter the address(e	nks to the CMS Tip Sheets for Stag te 2 Tip Sheet es) of your service location(s) with Suite # Enter any additional pra	ctronic Health Record (EHR e 2 and Stage 3 outlining ti : CEHRT that associated wi City	R) Incentive Progr hese steps. Stage 3 Tip Shee th this attestation State EHRT:	am. et n:
Below are lin Stag * Enter the address(e	nks to the CMS Tip Sheets for Stag the 2 Tip Sheet theses of your service location(s) with Suite # Enter any additional pro- Address	etronic Health Record (EHR e 2 and Stage 3 outlining to CEHRT that associated wi City actice address(es) with C	R) Incentive Progr hese steps. Stage 3 Tip Shee th this attestation State EHRT:	am. et n: Zip
Below are lin Stag * Enter the address(e	nks to the CMS Tip Sheets for Stag te 2 Tip Sheet es) of your service location(s) with Suite # Enter any additional pra	ctronic Health Record (EHR e 2 and Stage 3 outlining ti : CEHRT that associated wi City	R) Incentive Progr hese steps. Stage 3 Tip Shee th this attestation State EHRT:	am. et n:
Below are lin Stag * Enter the address(e	nks to the CMS Tip Sheets for Stag the 2 Tip Sheet theses of your service location(s) with Suite # Enter any additional pro- Address	etronic Health Record (EHR e 2 and Stage 3 outlining to CEHRT that associated wi City actice address(es) with C	R) Incentive Progr hese steps. Stage 3 Tip Shee th this attestation State EHRT:	am. et n: Zip
Below are lin Stag * Enter the address(e	nks to the CMS Tip Sheets for Stag the 2 Tip Sheet theses of your service location(s) with Suite # Enter any additional pro- Address	etronic Health Record (EHR e 2 and Stage 3 outlining to CEHRT that associated wi City actice address(es) with C	R) Incentive Progr hese steps. Stage 3 Tip Shee th this attestation State EHRT:	am. et n: Zip
Below are lin Stag * Enter the address(e	nks to the CMS Tip Sheets for Stag the 2 Tip Sheet theses of your service location(s) with Suite # Enter any additional pro- Address	etronic Health Record (EHR e 2 and Stage 3 outlining to CEHRT that associated wi City actice address(es) with C	R) Incentive Progr hese steps. Stage 3 Tip Shee th this attestation State EHRT:	am. et n: Zip
Below are lin Stag * Enter the address(e Address	nks to the CMS Tip Sheets for Stag the 2 Tip Sheet theses of your service location(s) with Suite # Enter any additional pro- Address	etronic Health Record (EHR e 2 and Stage 3 outlining to CEHRT that associated wi City actice address(es) with C	R) Incentive Progr hese steps. Stage 3 Tip Shee th this attestation State EHRT:	am. et n: Zip
* Enter the address(Address Encounters	nks to the CMS Tip Sheets for Stag the 2 Tip Sheet the solution of your service location(s) with Suite # Enter any additional pro- Address	etronic Health Record (EHR e 2 and Stage 3 outlining to CEHRT that associated wi City actice address(es) with Ci State	R) Incentive Progr hese steps. Stage 3 Tip Shee th this attestation State EHRT:	am. et n: Zip
* Enter the address * Enter the address Address Encounters * Total patient encount	nks to the CMS Tip Sheets for Stag the 2 Tip Sheet theses of your service location(s) with Suite # Enter any additional pro- Address	etronic Health Record (EHR e 2 and Stage 3 outlining to CEHRT that associated wi City actice address(es) with Ci State	R) Incentive Progr hese steps. Stage 3 Tip Shee th this attestation State EHRT:	am. et n: Zip
* Enter the address(e Address * Encounters * Total patient encounters Period:	nks to the CMS Tip Sheets for Stag ye 2 Tip Sheet es) of your service location(s) with Suite # Enter any additional pro Address City ters at all locations during the EHR	etronic Health Record (EHR e 2 and Stage 3 outlining to CEHRT that associated wi City actice address(es) with C State	R) Incentive Progr hese steps. Stage 3 Tip Shee th this attestation State EHRT:	am. et n: Zip
* Enter the address(e Address * Total patient encount Reporting Period: * Total patient encount	nks to the CMS Tip Sheets for Stag le 2 Tip Sheet es) of your service location(s) with Suite # Enter any additional pro Address City ters at all locations during the EHR ters at locations with CEHRT during	etronic Health Record (EHR e 2 and Stage 3 outlining to CEHRT that associated wi City actice address(es) with C State	R) Incentive Progr hese steps. Stage 3 Tip Shee th this attestation State EHRT:	am. et n: Zip
Encounters * Total patient encount Reporting Period: * Total patient encount the EHR Reporting Period	nks to the CMS Tip Sheets for Stag te 2 Tip Sheet as) of your service location(s) with Suite # Enter any additional pro Address City ters at all locations during the EHR ters at locations with CEHRT during iod:	etronic Health Record (EHR e 2 and Stage 3 outlining to CEHRT that associated wi City actice address(es) with City State	R) Incentive Progr hese steps. Stage 3 Tip Shee th this attestation State EHRT: Address 2	am. st n: Zip
* Enter the address(e Address * Encounters * Total patient encount Reporting Period: * Total patient encount the EHR Reporting Peri	nks to the CMS Tip Sheets for Stag ge 2 Tip Sheet es) of your service location(s) with Suite # Enter any additional pro Address City ters at all locations during the EHR ters at locations with CEHRT during iod: ient encounters as any encounter or	etronic Health Record (EHR e 2 and Stage 3 outlining to CEHRT that associated wi City actice address(es) with Ci State Add	R) Incentive Progr hese steps. Stage 3 Tip Shee th this attestation State EHRT: Address 2	zip Zip or evaluation and
* Enter the address(e Address * Enter the address(e Address Encounters * Total patient encount Reporting Period: * Total patient encount the EHR Reporting Period: Note: CMS defines patimanagement services	ters at all locations during the EHR ters at locations with CEHRT during tod: ient encounters as any encounter ware provided, except a hospital input	etronic Health Record (EHR e 2 and Stage 3 outlining to cell that associated wi City actice address(es) with Ci State Add Add where a medical treatment atient department (Place of	R) Incentive Progr hese steps. Stage 3 Tip Shee th this attestation State EHRT: Address 2	zip Zip Zip or evaluation and a hospital emergency
Encounters * Total patient encount Reporting Period: * Total patient encount the EHR Reporting Peri Note: CMS defines pati management services department (Place of S	nks to the CMS Tip Sheets for Stag ge 2 Tip Sheet es) of your service location(s) with Suite # Enter any additional pro Address City ters at all locations during the EHR ters at locations with CEHRT during iod: ient encounters as any encounter or	etronic Health Record (EHR e 2 and Stage 3 outlining to cell that associated wi City actice address(es) with Ci State Add Add where a medical treatment atient department (Place of	R) Incentive Progr hese steps. Stage 3 Tip Shee th this attestation State EHRT: Address 2	zip Zip Zip or evaluation and a hospital emergency
Encounters * Total patient encount Reporting Period: * Total patient encount the EHR Reporting Peri Note: CMS defines pat management services in department (Place of S this definition.	ters at all locations with CEHRT during iod: ient encounters as any encounter ware provided, except a hospital inpage.	etronic Health Record (EHR e 2 and Stage 3 outlining to CEHRT that associated wi City actice address(es) with C State Add Add Add Add Add Add Add A	R) Incentive Progr hese steps. Stage 3 Tip Shee th this attestation State EHRT: Address 2	zip Zip Zip or evaluation and a hospital emergency ed for the purpose of
Encounters * Total patient encount Reporting Period: * Total patient encount the EHR Reporting Peri Mote: CMS defines pati management services a department (Place of S this definition. Stage 2 (Modified): At	city ters at all locations with CEHRT during loci: eient encounters as any encounter ware provided, except a hospital inputer in a seleast 50% of unique patients seen	etronic Health Record (EHR e 2 and Stage 3 outlining to CEHRT that associated wi City actice address(es) with C State Add Add Add Add Add Add Add A	R) Incentive Progr hese steps. Stage 3 Tip Shee th this attestation State EHRT: Address 2	zip Zip Zip or evaluation and a hospital emergency ed for the purpose of
Encounters * Total patient encount Reporting Period: * Total patient encount the EHR Reporting Period: total patient encount the EHR Reporting Period: Stage 2 (Modified): At data in a certified EHR	ters at all locations during the EHR ters at locations with CEHRT during ide: ient encounters as any encounter ware provided, except a hospital inputerior. Best of your service location(s) with Suite # Enter any additional provides. City The service are provided, except a hospital inputerior in a service 23). Patient encounters in a service 23. Patient encounters in a service was a service in a service 23. Patient encounters in a service 23. Patient encounters as enduring the EHR reporting period.	etronic Health Record (EHR e 2 and Stage 3 outlining to cEHRT that associated wi City actice address(es) with Ci State Add Add where a medical treatment atient department (Place of mbulatory surgical centers at locations with certified in the control of the certified in the	R) Incentive Progr hese steps. Stage 3 Tip Shee th this attestation State EHRT: Address 2 Tis provided and/ of Service 21) or a s would be include EHR technology responses to the stage of the stag	zip Zip zip or evaluation and thospital emergency ed for the purpose of must have their
Encounters * Total patient encount Reporting Period: * Total patient encount the EHR Reporting Peri Note: CMS defines pati management services a department (Place of S this definition. Stage 2 (Modified): At data in a certified EHR Stage 3: At least 80% of	ters at all locations during the EHR ters at locations with CEHRT during ide: ient encounters as any encounter ware provided, except a hospital inputerior. Beast 50% of unique patients seen during the EHR reporting period. If unique patients seen at locations of unique patients seen at locations of unique patients seen at locations.	etronic Health Record (EHR e 2 and Stage 3 outlining to cEHRT that associated wi City actice address(es) with Ci State Add Add where a medical treatment atient department (Place of mbulatory surgical centers at locations with certified in the control of the certified in the	R) Incentive Progr hese steps. Stage 3 Tip Shee th this attestation State EHRT: Address 2 Tis provided and/ of Service 21) or a s would be include EHR technology responses to the stage of the stag	zip Zip zip or evaluation and thospital emergency ed for the purpose of must have their
Encounters * Total patient encount the EHR Reporting Period: * Total patient encount the EHR Re	ters at all locations during the EHR ters at locations with CEHRT during ide: ient encounters as any encounter ware provided, except a hospital inputerior. Best of your service location(s) with Suite # Enter any additional provides. City The service are provided, except a hospital inputerior in a service 23). Patient encounters in a service 23. Patient encounters in a service was a service in a service 23. Patient encounters in a service 23. Patient encounters as enduring the EHR reporting period.	etronic Health Record (EHR e 2 and Stage 3 outlining to cEHRT that associated wi City actice address(es) with Ci State Add Add where a medical treatment atient department (Place of mbulatory surgical centers at locations with certified in the control of the certified in the	R) Incentive Progr hese steps. Stage 3 Tip Shee th this attestation State EHRT: Address 2 Tis provided and/ of Service 21) or a s would be include EHR technology responses to the stage of the stag	zip Zip zip or evaluation and thospital emergency ed for the purpose of must have their
Encounters * Total patient encount Reporting Period: * Total patient encount the EHR Reporting Peri Mote: CMS defines pati management services a department (Place of S this definition. Stage 2 (Modified): At data in a certified EHR Stage 3: At least 80% o certified EHR during the Please specify:	city ters at all locations during the EHR during inter encounters as any encounter ware provided, except a hospital inputervice 23). Patient encounters in a least 50% of unique patients seen at locations e EHR reporting period.	etronic Health Record (EHR e 2 and Stage 3 outlining to cEHRT that associated wi City actice address(es) with Ci State Add Add where a medical treatment atient department (Place of mbulatory surgical centers at locations with certified in the control of the certified in the	R) Incentive Progr hese steps. Stage 3 Tip Shee th this attestation State EHRT: Address 2 Tis provided and/ of Service 21) or a s would be include EHR technology responses to the stage of the stag	zip Zip zip or evaluation and thospital emergency ed for the purpose of must have their
Encounters * Total patient encount Reporting Period: * Total patient encount the EHR Reporting Peri Mote: CMS defines pati management services a department (Place of S this definition. Stage 2 (Modified): At data in a certified EHR Stage 3: At least 80% o certified EHR during the Please specify:	ters at all locations during the EHR ters at locations with CEHRT during ide: ient encounters as any encounter ware provided, except a hospital inputerior. Beast 50% of unique patients seen during the EHR reporting period. If unique patients seen at locations of unique patients seen at locations of unique patients seen at locations.	etronic Health Record (EHR e 2 and Stage 3 outlining to cEHRT that associated wi City actice address(es) with Ci State Add Add where a medical treatment atient department (Place of mbulatory surgical centers at locations with certified in the control of the certified in the	R) Incentive Progr hese steps. Stage 3 Tip Shee th this attestation State EHRT: Address 2 Tis provided and/ of Service 21) or a s would be include EHR technology responses to the stage of the stag	zip Zip zip or evaluation and thospital emergency ed for the purpose of must have their
Encounters * Total patient encount Reporting Period: * Total patient encount the EHR Reporting Peri Mote: CMS defines pati management services a department (Place of S this definition. Stage 2 (Modified): At data in a certified EHR Stage 3: At least 80% or certified EHR during the Please specify: * Total unique patients	city ters at all locations during the EHR during inter encounters as any encounter ware provided, except a hospital inputervice 23). Patient encounters in a least 50% of unique patients seen at locations e EHR reporting period.	etronic Health Record (EHR e 2 and Stage 3 outlining to cEHRT that associated wi City actice address(es) with Ci State Add Add where a medical treatment atient department (Place of mbulatory surgical centers at locations with certified in the control of the certified in the	R) Incentive Progr hese steps. Stage 3 Tip Shee th this attestation State EHRT: Address 2 Tis provided and/ of Service 21) or a s would be include EHR technology responses to the stage of the stag	zip Zip zip or evaluation and thospital emergency ed for the purpose of must have their
Encounters * Total patient encount Reporting Period: * Total patient encount the EHR Reporting Peri Mote: CMS defines pati management services a department (Place of S this definition. Stage 2 (Modified): At data in a certified EHR Stage 3: At least 80% or certified EHR during the Please specify: * Total unique patients	ters at all locations during the EHR ters at locations with CEHRT during iderice 23). Patient encounters in a least 50% of unique patients seen during the EHR reporting period. during the EHR Reporting Period: have their data in a Certified EHR	etronic Health Record (EHR e 2 and Stage 3 outlining to cEHRT that associated wi City actice address(es) with Ci State Add Add where a medical treatment atient department (Place of mbulatory surgical centers at locations with certified in the control of the certified in the	R) Incentive Progr hese steps. Stage 3 Tip Shee th this attestation State EHRT: Address 2 Tis provided and/ of Service 21) or a s would be include EHR technology responses to the stage of the stag	zip Zip zip or evaluation and thospital emergency ed for the purpose of must have their
Encounters * Total patient encount the EHR Reporting Period: * Total unique patients	ters at all locations during the EHR ters at locations with CEHRT during ide 2 3). Patient encounters in a least 50% of unique patients seen during the EHR reporting period. If unique patients seen at locations of unique patients seen at locations e EHR reporting period. If unique patients seen at locations e EHR reporting period. If unique patients seen at locations e EHR reporting period. If unique patients seen at locations e HR reporting period. If unique patients seen at locations e HR reporting period. If unique patients seen at locations e HR reporting period. If unique patients seen at locations e HR reporting period. If unique patients seen at locations e HR reporting period. If unique patients seen at locations e HR reporting Period: If unique patients seen at locations e HR reporting Period:	etronic Health Record (EHR e 2 and Stage 3 outlining to cEHRT that associated wi City actice address(es) with Ci State Add Add Add Add Add where a medical treatment atient department (Place of mbulatory surgical centers at locations with certified is with certified EHR technology.	R) Incentive Progr hese steps. Stage 3 Tip Shee th this attestation State EHRT: Address 2 Tis provided and/ of Service 21) or a s would be include EHR technology responses to the stage of the stag	zip Zip zip or evaluation and thospital emergency ed for the purpose of must have their
Encounters * Total patient encount the EHR Reporting Period: * Total unique patients	ters at all locations during the EHR ters at locations with CEHRT during ide 2 3). Patient encounters in a least 50% of unique patients seen during the EHR reporting period. If unique patients seen at locations of unique patients seen at locations e EHR reporting period. If unique patients seen at locations e EHR reporting period. If unique patients seen at locations e EHR reporting period. If unique patients seen at locations e HR reporting period. If unique patients seen at locations e HR reporting period. If unique patients seen at locations e HR reporting period. If unique patients seen at locations e HR reporting period. If unique patients seen at locations e HR reporting period. If unique patients seen at locations e HR reporting Period: If unique patients seen at locations e HR reporting Period:	etronic Health Record (EHR e 2 and Stage 3 outlining to cEHRT that associated wi City actice address(es) with Ci State Add Add where a medical treatment atient department (Place of mbulatory surgical centers at locations with certified in the control of the certified in the	R) Incentive Progr hese steps. Stage 3 Tip Shee th this attestation State EHRT: Address 2 Tis provided and/ of Service 21) or a s would be include EHR technology research.	zip Zip zip or evaluation and thospital emergency ed for the purpose of must have their

You are now ready to being attesting to the Meaningful Use portion of the attestation.

First, we will need some general information about your PI system. Be sure to tell us if you have patients that are still maintained on paper records (Non-CEHRT).

You must select your PI Reporting Period start & end date from calendar year 2018 for the Meaningful Use Objectives & Clinical Quality Measures that you are attesting to.

Complete the number of unique patient encounters in your PI reporting period.

Complete the number of unique patients in your PI reporting period.



Program Year 2018 Flexibility Information

Program Year 2018 - Flexibility Information

In Program Year 2017 CMS introduced the Stage 3 Objective measures to the EHR Incentive Program. Some providers will have the option of attesting to Stage 3 Objective measures in Program Year 2018.

The rules for Stage 3 participation are:

- A provider who has technology certified to a combination of the 2015 Edition and 2014 Edition may potentially attest to the Stage 3 requirements, if the mix of certified technologies would not prohibit them from meeting the Stage 3 measures.
- · A provider who has technology certified for the 2015 Edition may potentially attest to the Stage 3 requirements.
- · The provider must be in the second year or greater of Meaningful Use participation.

Stage 3 participation is optional in Program Year 2018, no providers are required to attest to Stage 3 in this program year.

Flexibility Selection

Based on the CEHRT year entered and your MU Participation Year you have the option of Attesting to either of the Program Year 2018 Stages

We encourage providers to review the details of Stage 3. Details can be found at CMS Here

NOTE: Once a Stage is chosen, it cannot be undone without deleting your attestation. All information entered so far will be lost and you will need to re-enter.

Please Select a Stage for Program Year 2018

Attest to Modified Stage 2 Attest to Stage 3

Return to Attestation Progress

Providers have the option of attesting to Stage 2 or Stage 3 depending on their system's certification (in effect no later than December 31, 2018).

Rules for Stage 3 participation:

- ☑ Providers with technology certified to a combination of the 2015 Edition & 2014 Edition (if the mix of certified technologies would not prohibit them from meeting the Stage 3 measures).
- ✓ Providers with technology certified for the 2015 Edition.
- ☑ Providers in the second year or greater of Meaningful Use participation.

Flexibility:

Based on the CEHRT year entered & your MU Participation Year you have the option of attesting to either Stage 2 or Stage 3.

Providers must review the details of Stage 3 before making a selection.



Click one of the following buttons:

☐ Attest to Stage 2 Modified

☐ Attest to Stage 3

NOTE: Once a Stage is selected, it cannot be undone without the PI Staff deleting your attestation (will cause re-work for the provider).



Attestation Progress (After Attestation Information)

	Attestation Progress							
Instructions	Program Year Notes	Program Year Requirements						
The data required for this attestation is grouped into categories. In order to complete your attestation, you must complete ALL of the tasks listed below.	The AHCCCS Promoting Interoperability Program is currently open for Program Year 2018.	We encourage all providers to review the CMS documentation for Program. Year 2018 before attesting.						
Click on the Begin button to start performing a given step. If a step has been started, but not completed click on the Continue button to finish a step. Once a step is finished you can click on the Modify button to change any information that was previously entered.		These documents are available at the CMS EHR website, or in ePIP in the ePIP Document Library						
	MU Program Year 2018 Attestation Requirements							
Practice Contact Information								
	Enter Contact Information	Modity						
Patient Volume (Unlocked)								
⊘ Completed	Enter Patient Volume	Modity						
Meaningful Use (Unlocked)								
	Enter Attestation Info 🚱	Modify						
Incomplete	Attest to Objective Measures 🔾	Begin						
Incomplete →	Attest to Clinical Quality Measures 🚱	Bogin						
Supporting Documentation (ploads							
Incomplete	Patient Volume Report Q	Begin						
	Medicald Hospital Based Report ()	Zero HB						
Incomplete	Meaningful Use EHR Report 🕡	Begin						
incomplete	Security Risk Analysis Supporting Documentation ()	Begin						
Incomplete	Public Health Reporting Supporting Documentation	Begin						
incomplete	CIENT Documentation ()	Begin						
incomplete	Exclusion Supporting Documentation ()	Regin						
Finalize Attestation								
Incomplete	Attestation Statements	Bogin						
Incomplete	Payment Assignment Agreement	Regin						
Incomplete	MU Affestation Disclaimer and Submit Affestation	Begin						

Note that as you complete each step:

☑ Column on the left changes from "Incomplete" to "Completed" status

☑ Column on the right changes from "Begin" to "Modify" designation.

Remember that each requirement task must be followed sequentially.



Click the Begin button to complete each step.

Click Continue button to finish a step.

Click Modify button to change information previously entered.



Meaningful Use Requirements for Program Year 2018 Stage 3 Modified

Meaningful Use Objectives for Stage 3 (Ontional)

	Meaningful Use Objectives for Stage 3 (Optional)									
	Providers with systems certified with a 2015 CEHRT as of 12.31.2018									
1	Protect electronic protected health information (ePHI) created or maintained by the certified electronic health record technology (CEHRT) through the implementation of appropriate technical, administrative, and physical safeguards.									
2	Generate and transmit permissible prescriptions electronically (eRx)									
3	Implement clinical decision support (CDS) interventions focused on improving performance on high-priority health conditions.									
4	Use computerized provider order entry (CPOE) for medication, laboratory, and diagnostic imaging orders directly entered by any licensed healthcare professional, credentialed medical assistant, or a medical staff member credentialed to and performing the equivalent duties of a credentialed medical assistant, who can enter orders into the medical record per state, local, and professional guidelines.									
5	The eligible professional (EP) provides patients (or patient-authorized representative) with timely electronic access to their health information and patient-specific education.									
6	Use certified electronic health record technology (CEHRT) to engage with patients or their authorized representatives about the patient's care.									
7	The eligible professional (EP) provides a summary of care record when transitioning or referring their patient to another setting of care, receives or retrieves a summary of care record upon the receipt of a transition or referral or upon the first patient encounter with a new patient, and incorporates summary of care information from other providers into their electronic health record (EHR) using the functions of certified EHR technology (CEHRT).									
8	The eligible professional (EP) is in active engagement with a public health agency (PHA) or clinical data registry (CDR) to submit electronic public health data in a meaningful way using certified electronic health record technology (CEHRT), except where prohibited, and in accordance with applicable law and practice.									

Welcome to Stage 3

Providers must attest to 8 Meaningful Use Objectives using EHR technology certified to the 2015 Edition.

A provider who has technology certified to a combination of the 2015 Edition and 2014 Edition may potentially attest to the Stage 3 requirements, if the mix of certified technologies would not prohibit them from meeting the Stage 3 measures.

However, a provider who has technology certified to the 2014 Edition only may not attest to Stage 3.

Please note there are no alternate exclusions or specifications available.

There are changes to the measure calculations policy, which specifies that actions included in the numerator must occur during the PI reporting period.



Stage 3 includes flexibility within certain objectives to allow providers to choose the measures most relevant to their patient population or practice. Stage 3 flexible measures include:

- → Coordination of Care & Patient Engagement ... You must meet thresholds for at least 2 of 3 measures
- → Health Information Exchange... You must meet the thresholds for at least 2 of 3 measures
- → Public Health Reporting ... You must report on at least 2 of 3 measures.



Stage 3 Objective 1 Measure 1 Protect Patient Health Information

Meaningful Use Objectives - Stage 3 for Program Year 2018

ePIP Measure 1 of 20 - CMS Meaningful Use Objective 1, Measure 1

Protect Patient Health Information

Objective Details:

Protect Patient Health Information: Protect electronic protected health information (ePHI) created or maintained by the CEHRT through the implementation of appropriate technical, administrative, and physical safequards.

Measure Requirements:

Conduct or review a security risk analysis in accordance with the requirements under 45 CFR 164.308(a)(1), including addressing the security (including encryption) of data created or maintained by CEHRT in accordance with requirements under 45 CFR 164.312(a)(2)(iv) and 45 CFR 164.306(d)(3), implement security updates as necessary, and correct identified security deficiencies as part of the provider's risk management process.

Additional Information

- To meet Stage 3 requirements for an PI reporting period in 2018, all providers must use technology certified to the **2015 Edition**. A provider who has technology certified to a combination of the 2015 Edition and 2014 Edition may potentially attest to the Stage 3 requirements, if the mix of certified technologies would not prohibit them from meeting the Stage 3 measures. **A provider who has technology certified to the 2014 Edition may not attest to Stage 3**.
- EPs must conduct or review a security risk analysis of CEHRT including addressing encryption/security of data, and implement updates as necessary at least once each calendar
 year and attest to conducting the analysis or review.
- It is acceptable for the security risk analysis to be conducted outside the PI reporting period; however, the analysis must be unique for each PI reporting period, the scope must include the full PI reporting period and it must be conducted within the calendar year of the PI reporting period (January 1st December 31st).
- An analysis must be done upon installation or upgrade to a new system and a review must be conducted covering each PI reporting period. Any security updates and deficiencies that are identified should be included in the provider's risk management process and implemented or corrected as dictated by that process.
- The security risk analysis requirement under 45 CFR 164.308(a)(1) must assess the potential risks and vulnerabilities to the confidentiality, availability, and integrity of all ePHI that an organization creates, receives, maintains, or transmits. This includes ePHI in all forms of electronic media, such as hard drives, floopy disks, CDs, DVDs, smart cards or other storage devices, personal digital assistants, transmission media, or portable electronic media.
- · At minimum, providers should be able to show a plan for correcting or mitigating deficiencies and that steps are being taken to implement that plan.
- The parameters of the security risk analysis are defined in 45 CFR 164.308(a)(1), which was created by the HIPAA Security Rule. Meaningful use does not impose new or
 expanded requirements on the HIPAA Security Rule nor does it require specific use of every certification and standard that is included in certification of EHR technology. More
 information on the HIPAA Security Rule can be found at http://www.hhs.gov/ocr/privacy/hipaa/administrative/securityrule/
- HHS Office for Civil Rights (OCR) has issued guidance on conducting a security risk analysis in accordance with the Health Insurance Portability and Accountability Act of 1996 (HIPAA). http://www.hhs.gov/hipaa/for-professionals/security/guidance/guidance-risk-analysis/index.html
- Additional free tools and resources available to assist providers include a Security Risk Assessment (SRA) Tool developed by ONC and OCR: http://www.healthit.gov/providers-professionals/security-risk-assessment-tool

Regulatory References:

- This objective may be found in Section 42 of the code of the federal register at 495.24 (d)(1)(i)(A) and (B). For further discussion please see 80 FR 62832
- In order to meet this objective and measure, an EP must possess the capabilities and standards of CEHRT at 45 CFR 170.315 (d)(1) through (d)(9).

The Centers for Medicare and Medicaid Services (CMS) provides documentation to guide you through the measure requirements for this particular objective. (Please Review before attesting to this measure)

For detailed information about the Protect Patient Health Information objective, please click here

Note: (Please Review before attesting to this measure): Further information about SRA can be found in the CMS SRA Fact Sheet, please click here Note: (Please Review before attesting to this measure): Further information about SRA can be found in the AHCCCS SRA Fact Sheet, please click here Supporting Documentation Requirements:

The Security Risk Analysis measure requires supporting documentation to be uploaded. The link for uploading this documentation will appear on the "Attestation Progress" page as a required step in the attestation process. If you previously submitted the SRA documentation to Arizona in a prior program year, please submit any updates to those documents for this program year.

The supporting documentation should include the following elements for verification:

- The date that the Security Risk Analysis was completed, reviewed or updated (Please consult the CMS Measure Documentation and the Tip Sheet via the links above to insure that this date falls within the acceptable date range for the program year)
- · Risk Analysis document (which should include information verifying the items listed below)
 - Potential threats and vulnerabilities were assessed
 - · An Asset Inventory was performed
 - · Assessment of current security measures was performed
 - · Likelihood and Potential impact of a threat occurrence
 - Level of Risk determined by the assessments above
- · Action Plan document (which should include information verifying the items listed below)
 - What steps has the practice taken to re-mediate or mitigate the identified risks?
 - Who is/are the individual(s) responsible for implementing the required changes?
 - · When will the required changes be implemented?

(*) Red asterisk indicates a required field

(*) Gray asterisk indicates a conditionally required field

Measure Entry:

Complete the following information:

* Have you conducted or reviewed a security risk analysis per 45 CFR 164.308 (a)(1), including addressing the security (to include encryption) of ePHI created or maintained by CEHRT in accordance with requirements under 45 CFR 164.312(a)(2)(iv) and 45 CFR 164.306(d)(3) and implemented security updates as necessary and corrected identified security deficiencies as part of your risk management process?

○ Yes ○ No																				
Enter the date you completed your security risk a	nalysis	3:																		
			N	leanir	nafu	ıl Use	e Obi	ective	ns - 1	Navio	ation	1								
					gio	, 000					100	2								
1	2 3 4	4 5	6 7	8	9	10	11	12	13	14	15	16	17	18	19	20				
				Me	aning	gful U	lse Ot	ojectiv	es Su	ımma	iry									

Stage 3 Screen 1

Protect Patient Health Information

☑ Measure 1

Complete all required fields

You must upload your Security Risk Analysis Report documentation separately.

You must have completed the Security Risk Analysis in 2017.

CEHRT is "certified electronic health record technology"

The Navigation bar at the bottom will monitor your progress.

TIP:

Make sure that you upload all documents that support the above entries in your attestation. You can do so on the Attestation Progress page.

Click the hyperlink on the ePIP screen to learn more about this requirement.



Stage 3 Objective 2 Measure 1 Electronic Prescribing (eRx)

Meaningful Use Objectives - Stage 3 for Program Year 2018 ePIP Measure 2 of 20 - CMS Meaningful Use Objective 2, Measure 1 Electronic Prescribing (eRx)

Additional Information:

Electronic Prescribing (eRx): Generate and transmit permissible prescriptions electronically (eRx).

Measure Requirements:

More than 60 percent of all permissible prescriptions written by the EP are queried for a drug formulary and transmitted electronically using CEHRT

- To meet Stage 3 requirements for an PI reporting period in 2018, all providers must use technology certified to the 2015 Edition. A provider who has technology certified to a combination of the 2015 Edition and 2014 Edition may potentially attest to the Stage 3 requirements, if the mix of certified technologies would not prohibit them from meeting the Stage 3 measures. A provider who has technology certified to the 2014 Edition may not attest to Stage 3.
- · The provider is permitted, but not required, to limit the measure of this objective to those patients whose records are maintained using certified EHR technology (CEHRT).
- Authorizations for items such as durable medical equipment, or other items and services that may require EP authorization before the patient could receive them, are not included in the definition of prescriptions. These are excluded from the numerator and the denominator of the measure.
- Instances where patients specifically request a paper prescription may not be excluded from the denominator of this measure. The denominator includes all prescriptions written by the EP during the PI reporting period.
- As electronic prescribing of controlled substances is now possible, providers may choose to include these prescriptions in their permissible prescriptions where feasible and allowable by state and local law. If a provider chooses to include such prescriptions, he or she must do so uniformly across all patients and across all allowable schedules for the duration of the PI reporting period.
- Over the counter (OTC) medications are excluded from the definition of prescription
- · An EP needs to use CEHRT as the sole means of creating the prescription, and when transmitting to an external pharmacy that is independent of the EP's organization such nission must use standards adopted for EHR technology certification
- EPs should include in the numerator and denominator both types of electronic transmissions (those within and outside the organization) for the measure of this objective.
- For purposes of counting prescriptions "generated and transmitted electronically," we consider the generation and transmission of prescriptions to occur concurrently if the prescriber and dispenser are the same person and/or are accessing the same record in an integrated EHR to creating an order in a system that is electronically transmitted to an internal pharmacy.
- · Providers can use intermediary networks that convert information from the certified EHR into a computer-based fax in order to meet this measure as long as the EP generates at electronic prescription and transmits it electronically using the standards of CEHRT to the intermediary network, and this results in the prescription being filled without the need for the provider to communicate the prescription in an alternative manner.
- Prescriptions transmitted electronically within an organization (the same legal entity) do not need to use the NCPDP standards. However, an EP's EHR must meet all applicable certification criteria and be certified as having the capability of meeting the external transmission requirements of §170.304(b). In addition, the EHR that is used to transmit prescriptions within the organization would need to be CEHRT. For more information, refer to ONC's FAQ at https://www.healthit.gov/policy-researchers-implementers/2 auestion-12-10-022
- · Providers may limit their effort to query a formulary to simply using the function available to them in their CEHRT with no further action required. If a query using the function of their CEHRT is not possible or shows no result, a provider is not required to conduct any further manual or paper-based action in order to complete the query, and the provider may count the prescription in the numerator
- EPs practicing at multiple locations are eligible for the exclusion if any of their practice locations that are equipped with CEHRT meet the exclusion criteria
- FPs who are part of an organization that owns or operates its own pharmacy within the 10 mile radius are not eligible for the exclusion regardless of whether that pharmacy can accept electronic prescriptions from EPs outside of the organization Definition of Terms:

Prescription - The authorization by an EP to a pharmacist to dispense a drug that the pharmacist would not dispense to the patient without such authorization.

Permissible Prescriptions may include or not include controlled substances based on provider selection where creation of an electronic prescription for the medication is feasible using CEHRT and allowable by state and local law

Regulatory References:

- This objective may be found in Section 42 of the code of the federal register at 495.24 (d)(2)(i)(A) and (B). For further discussion please see 80 FR 62834
- · In order to meet this objective and measure, an EP must possess the capabilities and standards of CEHRT at 45 CFR 170.315(b)(3) and (a)(10)(ii).

The Centers for Medicare and Medicaid Services (CMS) provides documentation to quide you through the measure requirements for this particular objective. (Please Review before attesting to this measure)

For detailed information about the Electronic Prescribing objective, please click here

Supporting Documentation Requirements:

Meaningful Use Objective Measures require supporting documentation. The supporting documentation for this measure should be included in your Meaningful Use EHR Report. The link for uploading this documentation will appear on the "Attestation Progress" page as a required step in the attestation

(*) Red asterisk indicates a required field

(*) Gray asterisk indicates a conditionally required field

Measure Entry:
Exclusion 1: Based on ALL patient records: Any EP who writes fewer than 100 permissible prescriptions during the PI reporting period would be excluded from this requirement. Exclusion from this requirement does not prevent an EP from achieving meaningful use.

* Does this exclusion apply to you?

Yes No

Exclusion 2: Based on ALL patient records: Any EP who does not have a pharmacy within their organization and there are no pharmacies that accept electronic prescriptions within 10 miles of the EP's practice location at the start of his/her PI reporting period would be excluded from this requirement. Exclusion from this requirement does not prevent an EP from achieving meaningful use

* Does this exclusion apply to you?

O Yes O No

*PATIENT RECORDS: Please select whether the data used to support this measure was extracted from ALL patient records or only from patient records maintained using certified EHR technology

O This data was extracted from both paper records as well as records maintained using Certified EHR Technology (CEHRT).

This data was extracted only from patient records maintained using certified EHR technology.

Complete the following information:

Numerator: The number of prescriptions in the denominator generated, queried for a drug formulary and transmitted electronically using CEHRT. Denominator: Number of prescriptions written for drugs requiring a prescription in order to be dispensed other than controlled substances during the PI reporting period; or number of prescriptions written for drugs requiring a prescription in order to be dispensed during the PI reporting period. * Numerator:

* Denominator:

Meaningful Use Objectives - Navigation

1 2 3 4 5 6 7 8 9 10 11 12 13 14 15 16 17 18 19

Stage 3 Screen 2

Electronic Prescribing (eRx)

☑ Measure 1

Complete all required fields

If you select the exclusions, vou must upload documentation to support that separately.

The Navigation bar at the bottom will monitor your progress.

TIP:

Make sure that you upload all documents that support the above entries in your attestation. You can do so on the Attestation Progress page.

Click the hyperlink on the ePIP screen to learn more about this requirement.



Stage 3 Objective 3 Measure 1 Clinical Decision Support

Meaningful Use Objectives - Stage 3 for Program Year 2018

ePIP Measure 3 of 20 - CMS Meaningful Use Objective 3, Measure 1

Clinical Decision Support - Measure 1 of 2

Objective Details:

Clinical Decision Support - Measure 1 of 2: Implement clinical decision support (CDS) interventions focused on improving performance on high-priority health conditions.

Measure Requirements:

Implement five clinical decision support interventions related to four or more CQMs at a relevant point in patient care for the entire PI reporting period

Absent four CQMs related to an EP's scope of practice or patient population, the clinical decision support interventions must be related to high-priority health conditions

Additional Information:

- To meet Stage 3 requirements for an PI reporting period in 2018, all providers must use technology certified to the 2015 Edition. A provider who has technology certified to a
 combination of the 2015 Edition and 2014 Edition may potentially attest to the Stage 3 requirements, if the mix of certified technologies would not prohibit them from meeting
 the Stage 3 measures. A provider who has technology certified to the 2014 Edition may not attest to Stage 3.
- Providers should implement the CDS intervention at a relevant point in clinical workflows when the intervention can influence clinical decision making before diagnostic or treatment action is taken in response to the intervention.
- Well-designed CDS encompasses a variety of workflow optimized information tools, which can be presented to providers, clinical and support staff, patients, and other
 caregivers at various points in time. These may include but are not limited to: computerized alerts and reminders for providers and patients; information displays or links;
 context-aware knowledge retrieval specifications which provide a standard mechanism to incorporate information from online resources (commonly referred to as InfoButtons);
 clinical guidelines; condition-specific order sets; focused patient data reports and summaries; documentation templates; diagnostic support; and contextually relevant reference
 information. These functionalities may be deployed on a variety of platforms (that is, mobile, cloud-based, installed).
- The same interventions do not have to be implemented for the entire PI reporting period as long as the threshold of 5 is maintained for the duration of the PI reporting period.
- While the ONC 2015 Edition final rule specifies that the CDS module that is certified to the CDS standard must have certain capabilities to provide or enable CDS for provider use it does not certify the supports or resources themselves.
 If there are limited CQMs applicable to an EP's scope of practice, the EP should implement CDS interventions that he or she believes will drive improvements in the delivery of
- If there are limited CQMs applicable to an EP's scope of practice, the EP should implement CDS interventions that he or she believes will drive improvements in the delivery of care for the high-priority health conditions relevant to their specialty and patient population. These high priority conditions must be determined prior to the start of the PI reporting period in order to implement the appropriate CDS to allow for improved performance.
- Drug-drug and drug-allergy interaction alerts are separate from the 5 clinical decision support interventions and do not count toward the 5 required for this first measure.

Definition of Terms:

Clinical Decision Support – HIT functionality that builds upon the foundation of an EHR to provide persons involved in care processes with general and person-specific information, intelligently filtered and organized, at appropriate times, to enhance health and health care.

Regulatory References

- This objective may be found in Section 42 of the code of the federal register at 495.24 (d)(3)(i)(A) and (B). For further discussion please see 80 FR 62838
- In order to meet this objective and measure, an EP must use the capabilities and standards of CEHRT at 45 CFR 170.315(a)(9) and (a)(4).

The Centers for Medicare and Medicaid Services (CMS) provides documentation to guide you through the measure requirements for this particular objective. (Please Review before attesting to this measure)

For detailed information about the Clinical Decision Support objective, please click here

Supporting Documentation Requirements:

Meaningful Use Objective Measures require supporting documentation. The supporting documentation for this measure should be included in your Meaningful Use EHR Report. The link for uploading this documentation will appear on the "Attestation Progress" page as a required step in the attestation process.

- (*) Red asterisk indicates a required field
- (*) Gray asterisk indicates a conditionally required field

Measure Entry:

Complete the following information:

* Have you implemented five clinical decision support interventions related to four or more clinical quality measures, or high-priority health conditions?

○ Yes ○ No

Meaningful Use Objectives - Navigation

1 2 3 4 5 6 7 8 9 10 11 12 13 14 15 16 17 18 19

Meaningful Use Objectives Summary

Stage 3 Screen 3

Clinical Decision Support

☑ Measure 1

Complete all required fields

You must have implemented five clinical devision support interventions related to four or more clinical quality measures for the entire PI reporting period.

If you implemented the required clinical decision support, you must upload documentation to support that separately.

The Navigation bar at the bottom will monitor your progress.

TIP:

Make sure that you upload all documents that support the above entries in your attestation. You can do so on the Attestation Progress page.



Stage 3 Objective 3 Measure 2 Clinical Decision Support

Meaningful Use Objectives - Stage 3 for Program Year 2018

ePIP Measure 4 of 20 - CMS Meaningful Use Objective 3, Measure 2

Clinical Decision Support - Measure 2 of 2

Objective Details:

Clinical Decision Support - Measure 2 of 2: Implement clinical decision support (CDS) interventions focused on improving performance on high-priority health conditions.

Measure Requirements:

The EP has enabled and implemented the functionality for drug-drug and drug-allergy interaction checks for the entire PI reporting period. **Additional Information:**

- To meet Stage 3 requirements for an PI reporting period in 2018, all providers must use technology certified to the 2015 Edition. A provider who has technology certified to a combination of the 2015 Edition and 2014 Edition may potentially attest to the Stage 3 requirements, if the mix of certified technologies would not prohibit them from meeting the Stage 3 measures. A provider who has technology certified to the 2014 Edition may not attest to Stage 3.
- Providers should implement the CDS intervention at a relevant point in clinical workflows when the intervention can influence clinical decision making before diagnostic or treatment action is taken in response to the intervention.
- Well-designed CDS encompasses a variety of workflow optimized information tools, which can be presented to providers, clinical and support staff, patients, and other
 caregivers at various points in time. These may include but are not limited to: computerized alerts and reminders for providers and patients; information displays or links;
 context-aware knowledge retrieval specifications which provide a standard mechanism to incorporate information from online resources (commonly referred to as InfoButtons);
 clinical guidelines; condition-specific order sets; focused patient data reports and summaries; documentation templates; diagnostic support; and contextually relevant reference
 information. These functionalities may be deployed on a variety of platforms (that is, mobile, cloud-based, installed).
- The same interventions do not have to be implemented for the entire PI reporting period as long as the threshold of 5 is maintained for the duration of the PI reporting period.
- While the ONC 2015 Edition final rule specifies that the CDS module that is certified to the CDS standard must have certain capabilities to provide or enable CDS for provider use, if does not certify the supports or resources themselves.
- If there are limited CQMs applicable to an EP's scope of practice, the EP should implement CDS interventions that he or she believes will drive improvements in the delivery of care for the high-priority health conditions relevant to their specialty and patient population. These high priority conditions must be determined prior to the start of the PI reporting period in order to implement the appropriate CDS to allow for improved performance.
- Drug-drug and drug-allergy interaction alerts are separate from the 5 clinical decision support interventions and do not count toward the 5 required for this first measure.

Definition of Terms

Clinical Decision Support - HIT functionality that builds upon the foundation of an EHR to provide persons involved in care processes with general and person-specific information, intelligently filtered and organized, at appropriate times, to enhance health and health care.

Regulatory References:

- This objective may be found in Section 42 of the code of the federal register at 495.24 (d)(3)(i)(A) and (B). For further discussion please see 80 FR 62838
- In order to meet this objective and measure, an EP must use the capabilities and standards of CEHRT at 45 CFR 170.315(a)(9) and (a)(4).

The Centers for Medicare and Medicaid Services (CMS) provides documentation to guide you through the measure requirements for this particular objective. (Please Review before attesting to this measure)

For detailed information about the Clinical Decision Support objective, please click here

Supporting Documentation Requirements:

Meaningful Use Objective Measures require supporting documentation. The supporting documentation for this measure should be included in your Meaningful Use EHR Report. The link for uploading this documentation will appear on the "Attestation Progress" page as a required step in the attestation process.

(*) Red asterisk indicates a required field

(*) Gray asterisk indicates a conditionally required field

Measure Entry:

Exclusion: Based on ALL patient records: Any EP who writes fewer than 100 medication orders during the PI reporting period would be excluded from this requirement. Exclusion from this requirement does not prevent an EP from achieving meaningful use.

* Does this exclusion apply to you?

○ Yes ○ No

Complete the following information:

* Have you enabled and implemented the functionality for drug-drug and drug-allergy interaction checks for the entire EHR reporting period?

O Yes O No

Meaningful Use Objectives - Navigation

1 2 3 4 5 6 7 8 9 10 11 12 13 14 15 16 17 18 19

Meaningful Use Objectives Summary

Stage 3 Screen 4

Clinical Decision Support

☑ Measure 2

Complete all required fields.

You must have enabled drug-drug and drug-allergy for the entire PI reporting period.

If you enabled and implemented the required drug-drug and drug-allergy functionality, you must upload documentation to support that separately.

The Navigation bar at the bottom will monitor your progress.



Make sure that you upload all documents that support the above entries in your attestation. You can do so on the Attestation Progress page under Meaningful Use PI Report.



Stage 3 Objective 4 Measure 1 Computerized Provider Order Entry

Meaningful Use Objectives - Stage 3 for Program Year 2018 ePIP Measure 5 of 20 - CMS Meaningful Use Objective 4, Measure 1 Computerized Provider Order Entry - Measure 1 of 3

Objective Details:

Computerized Provider Order Entry - Measure 1 of 3: Use computerized provider order entry (CPOE) for medication, laboratory, and diagnostic imaging orders directly entered by any licensed healthcare professional, credentialed medical assistant, or a medical staff member credentialed to and performing the equivalent duties of a credentialed medical assistant, who can enter orders into the medical record per state, local, and professional guidelines.

More than 60 percent of medication orders created by the EP during the PI reporting period are recorded using computerized provider order entry. Additional Information:

- To meet Stage 3 requirements for an PI reporting period in 2018, all providers must use technology certified to the 2015 Edition. A provider who has technology certified to a combination of the 2015 Edition and 2014 Edition may potentially attest to the Stage 3 requirements, if the mix of certified technologies would not prohibit them from meeting the Stage 3 measures. A provider who has technology certified to the 2014 Edition may not attest to Stage 3.
- The provider is permitted, but not required, to limit the measure of this objective to those patients whose records are maintained using certified EHR technology (CEHRT).
- · The CPOE function must be used to create the first record of the order that becomes part of the patient's medical record and before any action can be taken on the order to
- In some situations, it may be impossible or inadvisable to wait to initiate an intervention until a record of the order has been created. For example, situations where an intervention is identified and immediately initiated by the provider, or initiated immediately after a verbal order by the ordering provider to a licensed healthcare professional under his/her direct supervision. Therefore in these situations, so long as the order is entered using CPOE by a licensed healthcare professional, certified medical assistant or other appropriately credentialed staff member to create the first record of that order as it becomes part of the patient's medical record, these orders would count in the numerator of the CPOE measure.
- · Any licensed healthcare professionals and clinical staff credentialed to and with the duties equivalent of a medical assistant or is appropriately credentialed and performs assistive services similar to a medical assistant, but carries a more specific title due to either specialization of their duties or to the specialty of the medical professional they assist, can enter orders into the medical record for purposes of including the order in the numerator for the objective of CPOE if they can originate the order per state, local and professional guidelines. It is up to the provider to determine the proper credentialing, training, and duties of the medical staff entering the orders as long as they fit within the guidelines prescribed. Credentialing for a medical assistant must come from an organization other than the organization employing the medical assistant.
- · An EP must satisfy all three measures for this objective through a combination of meeting the thresholds and exclusions (or both)
- · Orders involving tele-health or remote communication (such as phone orders) may be included in the numerator as long as the order entry otherwise meets the requirements of
- · Providers may exclude orders that are predetermined for a given set of patient characteristics or for a given procedure (also known as "protocol" or "standing orders") from the calculation of CPOE numerators and denominators. Note this does not require providers to exclude this category of orders from their numerator and denominator (77 FR 53986).
- · CPOE is the entry of the order into the patient's EHR that uses a specific function of CEHRT. CPOE does not otherwise specify how the order is filled or otherwise carried out.

Computerized Provider Order Entry (CPOE) - A provider's use of computer assistance to directly enter medical orders (for example, medications, consultations with other providers, laboratory services, imaging studies, and other auxiliary services) from a computer or mobile device.

Diagnostic Imaging - Includes other imaging tests such as ultrasound, magnetic resonance and computed tomography in addition to traditional radiology,

Laboratory Order - An order for any service provided by a laboratory that could not be provided by a non-laboratory.

Laboratory - A facility for the biological, microbiological, serological, chemical, immunohematological, hematological, biophysical, cytological, pathological, or other examination of from the human body for the purpose of providing information for the diagnosis, prevention, or treatment of any disease or impairment of, or the assessment of the health of, human beings. These examinations also include procedures to determine, measure, or otherwise describe the presence or absence of various substances or organisms in the body. Facilities only collecting or preparing specimens (or both) or only serving as a mailing service and not performing testing are not considered laboratories

Radiology Order - An order for any imaging service that uses electronic product radiation. The EP can include orders for other types of imaging services that do not rely on electronic product radiation in this definition as long as the policy is consistent across all patients and for the entire PI reporting period. Regulatory References:

- This objective may be found in Section 42 of the code of the federal register at 495.24 (d)(4)(i)(A) and (B). For further discussion please see 80 FR 62840
- In order to meet this objective and measure, an EP must use the capabilities and standards of CEHRT at 45 CFR 170.315(a)(1) through (3).

The Centers for Medicare and Medicaid Services (CMS) provides documentation to guide you through the measure requirements for this particular objective. (Please Review before attesting to this measure)

For detailed information about the Computerized Provider Order Entry objective, please click here

Supporting Documentation Requirements:

Meaningful Use Objective Measures require supporting documentation. The supporting documentation for this measure should be included in your Meaningful Use EHR Report. The link for uploading this documentation will appear on the "Attestation Progress" page as a required step in the attestation

- (*) Red asterisk indicates a required field
- (*) Gray asterisk indicates a conditionally required field

Measure Entry:

Exclusion: Based on ALL patient records: Any EP who writes fewer than 100 medication orders during the PI reporting period would be excluded from this requirement. Exclusion from this requirement does not prevent an EP from achieving meaningful use.

* Does this exclusion apply to you?

- O Yes O No

 * PATIENT RECORDS: Please select whether the data used to support this measure was extracted from ALL patient records or only from patient records maintained using certified EHR technology
- This data was extracted from both paper records as well as records maintained using Certified EHR Technology (CEHRT).
- This data was extracted only from patient records maintained using certified EHR technology.

Complete the following information:

Numerator: The number of medication orders in the denominator during the PI reporting period that are recorded using CPOE. Denominator: The number of medication orders created by the EP during the PI reporting period.

* Numerator:		
* Denominator:		

Meaningful Use Objectives - Navigation

2	3	4	5	6	7	8	9	10	11	12	13	14	15	16	17	18	19
			_				_										

Meaningful Use Objectives Summary

Stage 3 Screen 5

Computerized Provider Order **Entry**

☑ Measure 1

Complete all required fields. If you select the exclusions, you must upload documentation to support that separately. If you are not certain how to run the medication orders using CPOE report, you may need to contact your CEHRT vendor. The Navigation bar at the bottom will monitor your progress.

TIP:

Make sure that you upload all documents that support the above entries in your attestation. You can do so on the Attestation Progress page. Click the hyperlink on the ePIP screen to learn more about this requirement.



Stage 3 Objective 4 Measure 2 Computerized Provider Order Entry

Meaningful Use Objectives - Stage 3 for Program Year 2018

ePIP Measure 6 of 20 - CMS Meaningful Use Obiective 4. Measure 2 Computerized Provider Order Entry - Measure 2 of 3

Objective Details:

Computerized Provider Order Entry - Measure 2 of 3: Use computerized provider order entry (CPOE) for medication, laboratory, and diagnostic imaging orders directly entered by any licensed healthcare professional, credentialed medical assistant, or a medical staff member credentialed to and performing the equivalent duties of a credentialed medical assistant, who can enter orders into the medical record per state, local, and professional guidelines Measure Requirements:

More than 60 percent of laboratory orders created by the EP during the PI reporting period are recorded using computerized provider order entry. Additional Information:

- · To meet Stage 3 requirements for an PI reporting period in 2018, all providers must use technology certified to the 2015 Edition. A provider who has technology certified to a combination of the 2015 Edition and 2014 Edition may potentially attest to the Stage 3 requirements, if the mix of certified technologies would not prohibit them from meeting the Stage 3 measures. A provider who has technology certified to the 2014 Edition may not attest to Stage 3.
- · The provider is permitted, but not required, to limit the measure of this objective to those patients whose records are maintained using certified EHR technology (CEHRT)
- The CPOE function must be used to create the first record of the order that becomes part of the patient's medical record and before any action can be taken on the order to
- · In some situations, it may be impossible or inadvisable to wait to initiate an intervention until a record of the order has been created. For example, situations where an intervention is identified and immediately initiated by the provider, or initiated immediately after a verbal order by the ordering provider to a licensed healthcare professiona under his/her direct supervision. Therefore in these situations, so long as the order is entered using CPOE by a licensed healthcare professional, certified medical assistant or other appropriately credentialed staff member to create the first record of that order as it becomes part of the patient's medical record, these orders would count in the
- Any licensed healthcare professionals and clinical staff credentialed to and with the duties equivalent of a medical assistant or is appropriately credentialed and performs assistive services similar to a medical assistant, but carries a more specific title due to either specialization of their duties or to the specialty of the medical professional they assist, can enter orders into the medical record for purposes of including the order in the numerator for the objective of CPOE if they can originate the order per state, local and professional guidelines. It is up to the provider to determine the proper credentialing, training, and duties of the medical staff entering the orders as long as they fit within the guidelines prescribed. Credentialing for a medical assistant must come from an organization other than the organization employing the medical assistant.
- · An EP must satisfy all three measures for this objective through a combination of meeting the thresholds and exclusions (or both).
- · Orders involving tele-health or remote communication (such as phone orders) may be included in the numerator as long as the order entry otherwise meets the requirements of the objective and measures.
- · Providers may exclude orders that are predetermined for a given set of patient characteristics or for a given procedure (also known as "protocol" or "standing orders") from the calculation of CPOE numerators and denominators. Note this does not require providers to exclude this category of orders from their numerator and denominator (77 FR 53986)
- · CPOE is the entry of the order into the patient's EHR that uses a specific function of CEHRT. CPOE does not otherwise specify how the order is filled or otherwise carried out.

Computerized Provider Order Entry (CPOE) - A provider's use of computer assistance to directly enter medical orders (for example, medications, consultations with other providers, laboratory services, imaging studies, and other auxiliary services) from a computer or mobile device.

Diagnostic Imaging - Includes other imaging tests such as ultrasound, magnetic resonance and computed tomography in addition to traditional radiology

Laboratory Order - An order for any service provided by a laboratory that could not be provided by a non-laboratory

Laboratory - A facility for the biological, microbiological, serological, chemical, immunohematological, hematological, biophysical, cytological, pathological, or other examination of from the human body for the purpose of providing information for the diagnosis, prevention, or treatment of any disease or impairment of, or the assessment of the health of, human beings. These examinations also include procedures to determine, measure, or otherwise describe the presence or absence of various substances or organisms in the body. Facilities only collecting or preparing specimens (or both) or only serving as a mailing service and not performing testing are not considered laboratories

Radiology Order - An order for any imaging service that uses electronic product radiation. The EP can include orders for other types of imaging services that do not rely on lectronic product radiation in this definition as long as the policy is consistent across all patients and for the entire PI reporting period Regulatory References;

- This objective may be found in Section 42 of the code of the federal register at 495.24 (d)(4)(i)(A) and (B). For further discussion please see 80 FR 62840
- · In order to meet this objective and measure, an EP must use the capabilities and standards of CEHRT at 45 CFR 170.315(a)(1) through (3).

The Centers for Medicare and Medicaid Services (CMS) provides documentation to guide you through the measure requirements for this particular objective. (Please Review before attesting to this measure)

For detailed information about the Computerized Provider Order Entry objective, please click here

Supporting Documentation Requirements:

Meaningful Use Objective Measures require supporting documentation. The supporting documentation for this measure should be included in your Meaningful Use EHR Report. The link for uploading this documentation will appear on the "Attestation Progress" page as a required step in the attestation

- (*) Red asterisk indicates a required field
- (*) Gray asterisk indicates a conditionally required field

Measure Entry:

Exclusion: Based on ALL patient records: Any EP who writes fewer than 100 medication orders during the PI reporting period would be excluded from this requirement. Exclusion from this requirement does not prevent an EP from achieving meaningful use

Does this exclusion apply to you?

○ Yes ○ No

* PATIENT RECORDS: Please select whether the data used to support this measure was extracted from ALL patient records or only from patient records maintained using certified EHR technology

This data was extracted from both paper records as well as records maintained using Certified EHR Technology (CEHRT).

This data was extracted only from patient records maintained using certified EHR technology.

Complete the following information:

Numerator: The number of laboratory orders in the denominator during the PI reporting period that are recorded using CPOE. Denominator: The number of laboratory orders created by the EP during the PI reporting period.

* Numerator:

Denominator:

Meaningful Use Objectives - Navigation

1 2 3 4 5 6 7 8 9 10 11 12 13 14 15 16 17 18 19

Meaningful Use Objectives Summary

Stage 3 Screen 6

Computerized **Provider Order Entry**

☑ Measure 2

Complete all required fields.

If you select the exclusions, you must upload documentation to support that separately.

If you are not certain how to run the laboratory orders using CPOE report, you may need to contact your CEHRT vendor.

The Navigation bar at the bottom will monitor your progress.

TIP:

Make sure that you upload all documents that support the above entries in your attestation. You can do so on the **Attestation Progress**



Stage 3 Objective 4 Measure 3 Computerized Provider Order Entry

Meaningful Use Objectives - Stage 3 for Program Year 2018 ePIP Measure 7 of 19 - CMS Meaningful Use Objective 4, Measu Computerized Provider Order Entry - Measure 3 of 3

Computerized Provider Order Entry - Measure 3 of 3: Use computerized provider order entry (CPOE) for medication, laboratory, and diagno healthcare professional, credentialed medical assistant, or a medical staff member credentialed to and performing the equivalent duties of a credentialed medical assistant, who can enter orders into the medical record per state, local, and professional guidelines

Measure Requirements:

More than 60 percent of laboratory orders created by the EP during the PI reporting period are recorded using computerized provider order entry. **Additional Information:**

- To meet Stage 3 requirements for an PI reporting period in 2018, all providers must use technology certified to the 2015 Edition. A provider who has technology certified to a combination of the 2015 Edition and 2014 Edition may potentially attest to the Stage 3 requirements, if the mix of the Stage 3 measures. A provider who has technology certified to the 2014 Edition may not attest to Stage 3. ts, if the mix of certified technologies would not prohibit them from meeting
- . The provider is permitted, but not required, to limit the measure of this objective to those patients whose records are maintained using certified EHR technology (CEHRT).
- . The CPOE function must be used to create the first record of the order that becomes part of the patient's medical record and before any action can be taken on the order to
- In some situations, it may be impossible or inadvisable to wait to initiate an intervention until a record of the order has been created. For example, situations where an intervention is identified and immediately initiated by the provider, or initiated immediately after a verbal order by the ordering provider to a licensed healthcare professional under his/her direct supervision. Therefore in these situations, so long as the order is entered using CPOE by a licensed healthcare professional, certified medical assistant or other appropriately credentialed staff member to create the first record of that order as it becomes part of the patient's medical record, these orders would count in the numerator of the CPOE measure.
- · Any licensed healthcare professionals and clinical staff credentialed to and with the duties equivalent of a medical assistant or is appropriately credentialed and performance of the control of the c assistive services similar to a medical assistant, but carries a more specific title due to either specialization of their duties or to the specialty of the medical professional they assist, can enter orders into the medical record for purposes of including the order in the numerator for the objective of CPOE if they can originate the order per state, local and professional guidelines. It is up to the provider to determine the proper credentialing, training, and duties of the medical staff entering the orders as long as they fit within the guidelines prescribed. Credentialing for a medical assistant must come from an organization other than the organization employing the medical assistant
- An EP must satisfy all three measures for this objective through a combination of meeting the thresholds and exclusions (or both).
- · Orders involving tele-health or remote communication (such as phone orders) may be included in the numerator as long as the order entry otherwise meets the requires the objective and measures.
- · Providers may exclude orders that are predetermined for a given set of patient characteristics or for a given procedure (also known as "protocol" or "standing orders") from the calculation of CPOE numerators and denominators. Note this does not require providers to exclude this category of orders from their numerator and denominator (77 FR 53986).
- · CPOE is the entry of the order into the patient's EHR that uses a specific function of CEHRT. CPOE does not otherwise specify how the order is filled or otherwise carried out.

Computerized Provider Order Entry (CPOE) - A provider's use of computer assistance to directly enter medical orders (for example, medications, consultations with other providers, laboratory services, imaging studies, and other auxiliary services) from a computer or mobile device.

Diagnostic Imaging - Includes other imaging tests such as ultrasound, magnetic resonance and computed tomography in addition to traditional radiology.

Laboratory Order - An order for any service provided by a laboratory that could not be provided by a non-laboratory

Laboratory - A facility for the biological, microbiological, serological, chemical, immunohematological, hematological, biophysical, cytological, pathological, or other examination of from the human body for the purpose of providing information for the diagnosis, prevention, or treatment of any disease or impairment of, or the assessment of the health of, human beings. These examinations also include procedures to determine, measure, or otherwise describe the presence or absence of various substances or organisms in the body. Facilities only collecting or preparing specimens (or both) or only serving as a mailing service and not performing testing are not considered laboratories.

Radiology Order - An order for any imaging service that uses electronic product radiation. The EP can include orders for other types of imaging services that do not rely on nic product radiation in this definition as long as the policy is consistent across all patients and for the entire PI reporting period

• This objective may be found in Section 42 of the code of the federal register at 495.24 (d)(4)(i)(A) and (B). For further discussion please see 80 FR 62840

In order to meet this objective and measure, an EP must use the capabilities and standards of CEHRT at 45 CFR 170.315(a)(1) through (3).

The Centers for Medicare and Medicaid Services (CMS) provides documentation to guide you through the measure requirements for this particular objective. (Please Review before attesting to this measure)

For detailed information about the Computerized Provider Order Entry objective, please click here

Supporting Documentation Requirements:

Meaningful Use Objective Measures require supporting documentation. The supporting documentation for this measure should be included in your Meaningful Use EHR Report. The link for uploading this documentation will appear on the "Attestation Progress" page as a required step in the attestation process.

- (*) Red asterisk indicates a required field
- (*) Gray asterisk indicates a conditionally required field

Measure Entry:

- Exclusion: Any EP who writes fewer than 100 diagnostic imaging orders during the PI reporting period.
- * Does this exclusion apply to you?
- *PATIENT RECORDS: Please select whether the data used to support this measure was extracted from ALL patient records or only from patient records maintained using certified EHR technology

 This data was extracted from both paper records as well as records maintained using Certified EHR Technology (CEHRT).
- This data was extracted only from patient records maintained using certified EHR technology.

Complete the following information: Numerator: The number of orders in the denominator recorded using CPOE.

Denominator: Number of diagnostic imaging orders created by the EP during the PI reporting period.

Numerator:

* Denominator:

Meaningful Use Objectives - Navigation

[1][2][3][4][5][6][7][8][9][10][11][12][13][14][15][16][17][18][19]

Meaningful Use Objectives Summary

Stage 3 Screen 7

Computerized Provider Order Entry

☑ Measure 3

Complete all required fields

If you select the exclusions, you must upload documentation to support that separately.

If you are not certain how to run the radiology orders using CPOE report, you may need to contact your CEHRT vendor.

The Navigation bar at the bottom will monitor your progress.



Make sure that you upload all documents that support the above entries in your attestation. You can do so on the Attestation Progress page under Meaningful Use PI Report.



Stage 3 Objective 5 Measure 1 Patient Electronic Access

Meaningful Use Objectives - Stage 3 for Program Year 2018 ePIP Measure 8 of 20 - CMS Meaningful Use Objective 5, Measure 1 Patient Electronic Access to Health Information - Measure 1 of 2

Patient Electronic Access to Health Information - Measure 1 of 2: The EP provides patients (or patient-authorized representative) with timely electronic access to their health information and patient-specific education.

Measure Requirements:

- Measure Requirements:
 For more than 80 percent of all unique patients seen by the EP:

 1. The patient (or the patient-authorized representative) is provided timely access to view online, download, and transmit his or her health information.

 2. The provider ensures the patient's health information is available for the patient (or patient-authorized representative) to access using any application of their choice that is configured to meet the technical specifications of the Application Programming Interface (API) in the provider's CEHRT.

- Additional Information:
 To meet Stage 3 require ional Information:
 To meet Stage 3 requirements for an PI reporting period in 2018, all providers must use technology certified to the 2015 Edition. A provider who has technology certified to a combination of the 2015 Edition and 2014 Edition may potentially attest to the Stage 3 requirements, if the mix of certified technologies would not prohibit them from meeting the Stage 3 measures. A provider who has technology certified to the 2014 Edition may not attest to Stage 3.
 - To implement an API, the provider would need to fully enable the API functionality such that any application chosen by a patient would enable the patient to gain access to their individual health information provided that the application is configured to meet the technical specifications of the API. Providers may not prohibit patients from using any application, including third-party applications, which meet the technical specifications of the API, including the security requirements of the API. Providers are expected to provide patients with detailed instructions on how to authenticate their access through the API and provide the patient with supplemental information on available applications that leverage the API.
 - Similar to how providers support patient access to VDT capabilities, providers should continue to have identity verification processes to ensure that a patient using an application, which is leveraging the API, is provided access to their health information.
 - In circumstances where there is no information available to populate one or more of the fields previously listed, either because the EP can be excluded from recording such information or because there is no information to record (for example, no medication allergies or laboratory tests), the EP may have an indication that the information is not available and still meet the objective and its associated measure.
 - The patient must be able to access this information on demand, such as through a patient portal or personal health record (PHR) or by other online electronic means. We note that while a covered entity may be able to fully satisfy a patient's request for information through VDT, the measure does not replace the covered entity's responsibilities to meet the broader requirements under HIPAA to provide an individual, upon request, with access to PHI in a designated record set.
 - Providers should also be aware that while meaningful use is limited to the capabilities of CEHRT to provide online access there may be patients who cannot access their EHRs electronically because of a disability. Providers who are covered by civil rights laws must provide individuals with disabilities equal access to information and appropriat auxiliary aids and services as provided in the applicable statutes and regulations.
 - · For Measure 1, providers must offer all four functionalities (view, download, transmit, and access through API) to their patients. And, patient health information needs to be made available to each patient for view, download, and transmit within 48 hours of the information being available to the provider for each and every time that information is generated whether the patient has been 'enrolled' for three months or for three years.
 - · A patient who has multiple encounters during the PI reporting period, or even in subsequent PI reporting periods in future years, needs to be provided access for each encounter where they are seen by the EP.
 - If a patient elects to 'opt out' of participation, that patient must still be included in the denominator.
 - If a patient elects to 'opt out' of participation, the provider may count that patient in the numerator if the patient is provided all of the necessary information to subsequently access their information, obtain access through a patient-authorized representative, or otherwise opt-back-in without further follow up action required by the provider.
 - For Measure 2, beginning in 2017, actions included in the numerator must occur within the PI reporting period if that period is a full calendar year, or if it is less than a full calendar year, within the calendar year in which the PI reporting period occurs (between January 1st and December 31st).
 - · Paper-based actions are no longer allowed or required to be counted for measure 2 calculations. Providers may still provide paper based educational materials for their patients we are just no longer allowing them to be included in measure calculations.

Application Programming Interface (API) - A set of programming protocols established for multiple purposes. APIs may be enabled by a provider or provider or granization to provide the patient with access to their health information through a third-party application with more flexibility than is often found in many current 'patient portals'.

Provide Access - When a patient possesses all of the necessary information needed to view, download, or transmit their information. This could include providing patients with

instructions on how to access their health information, the website address they must visit for online access, a unique and registered username or password, instructions on how to create a login, or any other instructions, tools, or materials that patients need in order to view, download, or transmit their information.

View - The patient (or authorized representative) accessing their health information online

Download - The movement of information from online to physical electronic media

Transmission - This may be any means of electronic transmission according to any transport standard(s) (SMTP, FTP, REST, SOAP, etc.). However, the relocation of physical tronic media (for example, USB, CD) does not qualify as transmission

Business Days - Business days are defined as Monday through Friday excluding federal or state holidays on which the EP or their respective administrative staffs are unavailable.

Diagnostic Test Results - All data needed to diagnose and treat disease. Examples include, but are not limited to, blood tests, microbiology, urinalysis, pathology tests, radiology, cardiac imaging, nuclear medicine tests, and pulmonary function tests.

- This objective may be found in Section 42 of the code of the federal register at 495.24 (d)(5)(i)(A) and (B). For further d
 - In order to meet this objective and measure, an EP must use the capabilities and standards of CEHRT at 45 CFR 170.315 (a)(13) and (g)(8) and (9).

The Centers for Medicare and Medicaid Services (CMS) provides documentation to quide you through the measure requirements for this particular objective. (Please Review before attesting to this measure)

For detailed information about the Patient Electronic Access objective, please click here

Note: (Please Review before attesting to this measure): Further information about Patient Electronic Access objective can be found in the CMS Tip

Sheet, please click here **Supporting Documentation Requirements:**

Meaningful Use Objective Measures require supporting documentation. The supporting documentation for this measure should be included in your Meaningful Use EHR Report. The link for uploading this documentation will appear on the "Attestation Progress" page as a required step in the attestation

(*) Grav asterisk indicates a conditionally required field

Measure Entry:

Exclusion: An EP may exclude from the measure if they have no office visits during the PI reporting period.

* Does this exclusion apply to you?

() Yes() No

Yes No

Exclusion: Any EP that conducts 50 percent or more of his or her patient encounters in a county that does not have 50 percent or more of its housing units. with 4Mbps broadband availability according to the latest information available from the FCC on the first day of the PI reporting period may exclude the

- measure.
 * Does this exclusion apply to you?
- Yes No
 *PATIENT RECORDS: Please select whether the data used to support this measure was extracted from ALL patient records or only from patient records maintained using certified EHR technology

 O This data was extracted from both paper records as well as records maintained using Certified EHR Technology (CEHRT).

This data was extracted only from patient records maintained using certified EHR technology.

Complete the following information:

Numerator: The number of patients in the denominator who have access to view online, download and transmit their health information within 4 business days after the information is available to the EP.

Denominator: Number of unique patients seen by the EP during the PI reporting period. * Numerator

* Denominator:

Meaningful Use Objectives - Navigation

1 2 3 4 5 6 7 8 9 10 11 12 13 14 15 16 17 18 19

Meaningful Use Objectives Summary

Stage 3 Screen 8

Patient Electronic Access

☑ Measure 1

Complete all required fields

If you select the exclusions, you must upload documentation to support that separately.

The Navigation bar at the bottom will monitor your progress.

TIP:

Make sure that you upload all documents that support the above entries in your attestation. You can do so on the Attestation Progress page.



Stage 3 Objective 5 Measure 2 Patient Electronic Access

Meaningful Use Objectives - Stage 3 for Program Year 2018 ePIP Measure 9 of 20 - CMS Meaningful Use Objective 5, Measure 2 Patient Electronic Access to Health Information - Measure 2 of 2

Patient Electronic Access to Health Information - Measure 2 of 2: The EP provides patients (or patient-authorized representative) with timely electronic access to their health information and patient-specific education

The EP must use clinically relevant information from CEHRT to identify patient-specific educational resources and provide electronic access to those materials to more than 35 percent of unique patients seen by the EP during the PI reporting period.

- Additional Information:

 Additional Information:

 To meet Stage 3 requirements for an PI reporting period in 2018, all providers must use technology certified to the 2015 Edition. A provider who has technology certified to a To meet Stage 3 requirements for an PI reporting period in 2018, all providers must use technology certified to the 2015 Edition. A provider who has technology certified to a Tomber of PI reporting period in 2018, all providers must use technology certified to the 2015 Edition. A provider who has technology certified to a Tomber of PI reporting period in 2018, all providers must use technology certified to the 2015 Edition. A provider who has technology certified to a Tomber of PI reporting period in 2018, all providers must use technology certified to a Tomber of PI reporting period in 2018, all providers must use technology certified to the 2015 Edition. A provider who has technology certified to a Tomber of PI reporting period in 2018, all providers must use technology certified to the 2015 Edition. combination of the 2015 Edition and 2014 Edition may potentially attest to the Stage 3 requirements, if the mix of certified technologies would not prohibit them from m the Stage 3 measures. A provider who has technology certified to the 2014 Edition may not attest to Stage 3.
 - To implement an API, the provider would need to fully enable the API functionality such that any application chosen by a patient would enable the patient to gain access to their individual health information provided that the application is configured to meet the technical specifications of the API. Providers may not prohibit patients from using any application, including third-party applications, which meet the technical specifications of the API, including the security requirements of the API. Providers are expected to provide patients with detailed instructions on how to authenticate their access through the API and provide the patient with supplemental information on available applications that leverage the API.
 - · Similar to how providers support patient access to VDT capabilities, providers should continue to have identity verification processes to ensure that a patient using an application, which is leveraging the API, is provided access to their health information
 - In circumstances where there is no information available to populate one or more of the fields previously listed, either because the EP can be excluded from recording such information or because there is no information to record (for example, no medication allergies or laboratory tests), the EP may have an indication that the information is not available and still meet the objective and its associated measure.
 - · The patient must be able to access this information on demand, such as through a patient portal or personal health record (PHR) or by other online electronic means. We note that while a covered entity may be able to fully satisfy a patient's request for information through VDT, the measure does not replace the covered entity's responsibilities to meet the broader requirements under HIPAA to provide an individual, upon request, with access to PHI in a designated record set.
 - · Providers should also be aware that while meaningful use is limited to the capabilities of CEHRT to provide online access there may be patients who cannot access their EHRs electronically because of a disability. Providers who are covered by civil rights laws must provide individuals with disabilities equal access to information and appropriate auxiliary aids and services as provided in the applicable statutes and regulations.
 - For Measure 1, providers must offer all four functionalities (view, download, transmit, and access through API) to their patients. And, patient health information needs to be made available to each patient for view, download, and transmit within 48 hours of the information being available to the provider for each and every time that information is generated whether the patient has been "enrolled" for three months or for three years.
 - A patient who has multiple encounters during the PI reporting period, or even in subsequent PI reporting periods in future years, needs to be provided access for each encounter where they are seen by the EP.
 - · If a patient elects to 'opt out' of participation, that patient must still be included in the denominator
 - If a patient elects to 'opt out' of participation, the provider may count that patient in the numerator if the patient is provided all of the necessary information to subsequently access their information, obtain access through a patient-authorized representative, or otherwise opt-back-in without further follow up action required by the provider
 - For Measure 2, beginning in 2017, actions included in the numerator must occur within the PI reporting period if that period is a full calendar year, or if it is less than a full calendar year, within the calendar year in which the PI reporting period occurs (between January 1st and December 31st).
 - Paper-based actions are no longer allowed or required to be counted for measure 2 calculations. Providers may still provide paper based educational materials for their patients, we are just no longer allowing them to be included in measure calculations.

Application Programming Interface (API) - A set of programming protocols established for multiple purposes. APIs may be enabled by a provider or provider or granization to provide the patient with access to their health information through a third-party application with more flexibility than is often found in many current 'patient portals'.

Provide Access - When a patient possesses all of the necessary information needed to view, download, or transmit their information. This could include providing patients w nstructions on how to access their health information, the website address they must visit for online access, a unique and registered username or password, instructions on how to create a login, or any other instructions, tools, or materials that patients need in order to view, download, or transmit their information.

View - The patient (or authorized representative) accessing their health information online

Download - The movement of information from online to physical electronic media

Transmission - This may be any means of electronic transmission according to any transport standard(s) (SMTP, FTP, REST, SOAP, etc.). However, the relocation of physical electronic media (for example, USB, CD) does not qualify as transmission.

Business Days - Business days are defined as Monday through Friday excluding federal or state holidays on which the EP or their respective administrative staffs are unavailable. Diagnostic Test Results - All data needed to diagnose and treat disease. Examples include, but are not limited to, blood tests, microbiology, urinalysis, pathology tests, radiology, cardiac imaging, nuclear medicine tests, and pulmonary function tests

- . This objective may be found in Section 42 of the code of the federal register at 495.24 (d)(5)(i)(A) and (B). For further discu
- re, an EP must use the capabilities and standards of CEHRT at 45 CFR 170.315 (a)(13) and (g)(8) and (9).

The Centers for Medicare and Medicaid Services (CMS) provides documentation to guide you through the measure requirements for this particular objective. (Please Review before attesting to this measure)

For detailed information about the Patient Electronic Access objective, please click here

Note: (Please Review before attesting to this measure): Further information about Patient Electronic Access objective can be found in the CMS Tip Sheet, please click here

Supporting Documentation Requirements:

Meaningful Use Objective Measures require supporting documentation. The supporting documentation for this measure should be included in your Meaningful Use EHR Report. The link for uploading this documentation will appear on the "Attestation Progress" page as a required step in the attestation

process.
(*) Red asterisk indicates a required field

(*) Gray asterisk indicates a conditionally required field

Measure Entry:

Exclusion: An EP may exclude from the measure if they have no office visits during the PI reporting period.

 Does this exclusion apply to you?
 Yes No
 Exclusion: Any EP that conducts 50 percent or more of his or her patient encounters in a county that does not have 50 percent or more of its housing units.

Exclusion: Any EP that conducts 50 percent or more of his or her patient encounters in a county that does not have 50 percent or more of its housing units. with 4Mbps broadband availability according to the latest information available from the FCC on the first day of the PI reporting period may exclude the

measure.
 Does this exclusion apply to you?

Complete the following information:

Numerator: The number of patients in the denominator (or patient-authorized representative) who view, download, or transmit to a third party their health information

Denominator: Number of unique patients seen by the EP during the PI reporting period.

* Numerator:

Meaningful Use Objectives - Navigation

1 2 3 4 5 6 7 8 9 10 11 12 13 14 15 16 17 18 19

Stage 3 Screen 9

Patient Electronic Access

Complete all required fields.

If you select the exclusions, you must upload documentation to support that separately.

The Navigation bar at the bottom will monitor your progress.

TIP:

Make sure that you upload all documents that support the above entries in your attestation. You can do so on the Attestation Progress



Stage 3 Objective 6 Measure 1 Coordination of Care

Meaningful Use Objectives - Stage 3 for Program Year 2018 ePIP Measure 10 of 20 - CMS Meaningful Use Objective 6, Measure 1 Coordination of Care through Patient Engagement - Measure 1 of 3 Objective Details:

Coordination of Care through Patient Engagement - Measure 1 of 3: Use CEHRT to engage with patients or their authorized representatives about the Coordination of Care through Patient Engagement - Measure 1 of 3: Use CEHRT to engage with patients or their authorized representatives about the patient's care.

Measure Requirements:
For an PI reporting period in 2018, more than 5 percent of all unique patients (or their authorized representatives) seen by the EP actively engage with the electronic health record made accessible by the provider and either:

1. View, download or transmit to a third party their health information.

2. Access their health information through the use of an API that can be used by applications chosen by the patient and configured to the API in the providers CEHRT. A combination of 1 and 2
A combination of 1 and 2
A combination of 1 and 2
To meet Stage 3 requirements for an PI reporting period in 2018, all providers must use technology certified to the 2015 Edition. A provider who has technology certified combination of the 2015 Edition and 2014 Edition may potentially attest to the Stage 3 requirements, if the mix of certified technologies would not prohibit them from more the Stage 3 measures. A provider who has technology certified to the 2014 Edition may not attest to Stage 3. For the numerator for measures 1 and 2, beginning in 2017, the action must occur within the PI reporting period if that period is a full calendar year, or if it is less than a full calendar year, within the calendar year in which the PI reporting period occurs (between January 1st and December 31st).

Providers must attest to all three measures and must meet the thresholds for at least two measures to meet the objective. There are four actions a patient might take as part of Measure 1:
1. View their information
2. Download their information to a third party
4. Access their information through an API
6. Access their information through an API
7. Access their information through an API
8. Access their information through an API
9. Access through the API
9. Access through through the API
9. Access t These actions may overlap, but a provider is able to count any and all actions in the single numerator. Therefore, for the first measure, a provider may meet a combined three for VDT and API actions, or if their technology functions overlap, then any view, download, transmit, or API actions taken by the patient using CEHRT would count toward the In order to meet the objective, the following information must be available within 4 business days of the information being made available to the EP.
Patient name
Provider's name and office contact information
Current and past problem list Procedures Laboratory test results Current medication list and medication history Current medication allergy list and medication allergy history Vital signs (height, weight, blood pressure, BMI, growth charts) Demographic information (preferred language, sex, race, ethnicity, date of birth) Care plan field(s), including goals and instructions Any known care team members including the primary care provider (PCP) of record An EP can make available additional information and still align with the objective. An EY can make available additional information and still align with the objective.

Measure 2 includes provider-imitiated communications (when a provider sends a message to a patient or the patient's authorized representatives), and provider-to-provider communications if the patient is included. A provider can only count messages in the numerator when the provider participates in the communication (e.g any patient-initiated communication only if the provider responds to the patient. Note; Providers are not required to responde se preceived if no response is necessary.

For Measure 3, the types of data that would satisfy the measure are broad. It may include, but is not limited to, social service data, data generated by a patient or a patient's authorized representative, advance directives, medical device data, home health monitoring data, and then sometime to the sources of data vany and may include mobile applications for tracking health and nutrition, home health molitoring data, and then sometime to the social service data way and may include mobile applications for tracking health and nutrition, home health devices with tracking capabilities such as scales and blood pressure monitors, wearable devices such as activity trackers or heart monitors, patient-reported outcome data, and other methods of input for patient and non-clinical setting generated health data. (Note: Data related to billing, payment, or other insurance information would not satisfy this measure.) For Measure 3, providers in non-clinical settlings may include, but are not limited to, care providers such as nutritionists, physical therapists, occupational therapists, psychologists, and non-clinical settlings may include, but are not limited to, care providers such as nutritionists, physical therapists, psychologists, and non-clinical settlings may include, but are not limited to, care team such as behalf the are providers, may also be included, and we encourage to consider ways in which this measure can incorporate this essential information from the broader care team. For the Patient Generated Health Data measure, the data may not be information the patient provides to the EP on location during the office visit as such data does not meet the intent of the measure to support care coordination and patient engagement in a wide range of settings outside the provider's immediate scope of practice. intent of the measure to support care coordination and patient engagement in a wide range or settings outside the providers in mediate scope or practice.

For Measure 3, we do not specify the manner in which providers are required to incorporate the data. Providers may work with their EHR developers to establish the method: processes that work best for their practice and needs. For example, if data provided can be easily incorporated in a structured format or into an existing field within the EHR (such as a C-ODA or care team member reported vital signs or patient reported family health history and demographic information) the provider may elect to do so. Alternat a provider may maintain an isolation between the data and the patient record and instead include the data by other means such as attachments, links, and text references as a best meets their needs.

Ifinition of Terms: Application Programming Interface - A set of programming protocols established for multiple purposes. APIs may be enabled by a provider or provider organization to provide the patient with access to their health information through a third-party application with more flexibility than is often found in many current 'patient portals.'
View- The patient (or authorized representative) accessing their health information online. Download - The movement of information from online to physical electronic media. Transmission - This may be any means of electronic transmission according to any transport standard(s) (SMTP, FTP, REST, SOAP, etc.). However, the reloci electronic media (for example, USB, CD) does not qualify as transmission. Patient Generated Health Data - Data generated by a patient or a patient's authorized representative.

Data from a Non-Clinical Setting - This includes, but is not limited to, social service data, data generated by a patient or a patient's authorized represented device data, home health monitoring data, and fitness monitor data. medical device data, home health monitoring data, and fitness monitor data.

Secure Message - Any electronic communication between a provider and patient that ensures only those parties can access the communication. This electronic mess
be email or the electronic messaging function of a PHR, an online patient portal, or any other electronic means.

Unique Patient—If a patient is seen by an EP more than once during the PI reporting period, then for purposes of measurement, that patient is only counted once in the
denominator for the measure. All the measures relying on the term "unique patient" relate to what is contained in the patient's medical record. Not all of this informatic
to be updated or even be needed by the provider at every patient encounter. This is especially true for patients whose encounter frequency is such that they would see undury herearcus.

This objective may be found in Section 42 of the code of the federal register at 495.24 (d)(6)(i)(A) and (B). For further discussion please see 80 FR 62851

In order to meet this objective and measure, an EP must possess the capabilities and standards of CEHRT as defined at § at 45 CFR 170.315(e)(1)(2) and (3). The Centers for Medicare and Medicaid Services (CMS) provides documentation to quide you through the measure requirements for this particular objective. (Please Review before attesting to this measure). For detailed information about the Coordination of Care through Partient Engagement objective, please click here Supporting Documentation Requirements:

Meaningful Use Objective Measures require supporting documentation. The supporting documentation for this measure should be included in your Meaningful Use EHR Report. The link for uploading this documentation will appear on the "Attestation Progress" page as a required step in the attestation (*) Red asterisk indicates a required field (*) Grav asterisk indicates a conditionally required field (York) asterns indicates a contributionally required field Measure Entry:

Exclusion: An EP may exclude from the measure if they have no office visits during the PI reporting period.

* Does this exclusion apply to you?

Yes No Exclusion: Any EP that conducts 50 percent or more of his or her patient encounters in a county that does not have 50 percent or more of its housing units with 4Mbps broadband availability according to the latest information available from the FCC on the first day of the PI reporting period may exclude the measure.
* Does this exclusion apply to you?

Yes No Complete the following information:

Numerator: The number of unique patients (or their authorized representatives) in the denominator who have viewed online, downloaded, or transmitted numerator: The number of unique patients (or their authorized representatives) in the denominator who have viewed online, downloaded, or transmitted numerator. to a third party the patient's health information during the PI reporting period and the number of unique patients (or their authorized representatives) in the denominator who have accessed their health information through the use of an API during the PI reporting period. Denominator: Number of unique patients seen by the EP during the PI reporting period. * Numerator:

1 2 3 4 5 6 7 8 9 10 11 12 13 14 15 16 17 18 19

Stage 3 Screen 10

Coordination of Care

☑ Measure 1

Complete all required fields.

If you select the exclusions, you must upload documentation to support that separately.

The Navigation bar at the bottom will monitor your progress.

TIP:

Make sure that you upload all documents that support the above entries in your attestation. You can do so on the Attestation Progress page.



Stage 3 Objective 6 Measure 2 Coordination of Care

Meaningful Use Objectives - Stage 3 for Program Year 2018

ePIP Measure 11 of 20 - CMS Meaningful Use Objective 6, Measure 2

Coordination of Care through Patient Engagement - Measure 2 of 3

Objective Details:

Coordination of Care through Patient Engagement - Measure 2 of 3: Use CEHRT to engage with patients or their authorized representatives about the patient's care

For an PI reporting period in 2018, more than 5 percent of all unique patients seen by the EP during the PI reporting period, a secure message was sent using the electronic messaging function of CEHRT to the patient (or the patient authorized representative), or in response to a secure message sent by the patient or their authorized representative.

Additional Information:

- INIOI IIIUTIIGUMI.

 To meet Stage 3 requirements for an PI reporting period in 2018, all providers must use technology certified to the 2015 Edition. A provider who has technology certified to a combination of the 2015 Edition and 2014 Edition may potentially attest to the Stage 3 requirements, if the mix of certified technologies would not prohibit them from meeting the Stage 6 measures. A provider who has technology certified to the 2014 Edition may not attest 0.5 tage 3.

 For the numerator for measures 1 and 2, beginning in 2017, the action must occur within the PI reporting period if that period is a full calendar year, or if it is less than a full calendar, within the calendar year in which the PI reporting period occurs (between January 1st and December 31st).

 Providers must attest to all three measures and must meet the thresholds for at least two measures to meet the objective.

- There are four actions a patient might take as part of Measure 1:

 1. View their information
 2. Download their information
 3. Transmit their information to a third party
 4. Access their information through an API

These actions may overlap, but a provider is able to count any and all actions in the single numerator. Therefore, for the first measure, a provider may meet a combined thres for VDT and API actions, or if their technology functions overlap, then any view, download, transmit, or API actions taken by the patient using CEHRT would count toward the

- Patient and past problem list
 Provider's name and office contact information
 Current and past problem list
 Procedures
 Laboratory test results
 Current medication list and medication history
 Current medication allergy list and medication allergy history
 Vittal signs, fheight, weight, blood pressure, BMI, growth charts)
 Smokling status
 Democraphic information

 - Smoking status
 Demographic information (preferred language, sex, race, ethnicity, date of birth)
 Care plan field(s), including goals and instructions
 Any known care team members including the primary care provider (PCP) of record
- An EP can make available additional information and still align with the objective
- Measure 2 includes provider-initiated communications (when a provider sends a message to a patient or the patient's authorized representatives), and provider-to-provider communications if the patient is included. A provider can only count messages in the numerator when the provider participates in the communication (e.g any patient) in the provider responds to the provider respond to every message received if no responds to the provider responds to the provider respond to every message received if no responds to the provider responds to the provider respond to every message received if no responds to the provider responds to
- communication of the provided responds to the patient. Notice Trivious at its included, but to respond to exploit to respond to the patient provided and the provided responds to the patient or a patient's authorized presentable depression of the patient or a patient's authorized representable depression of the patient provided representable depression of the patient provided representable depression of tracking health and nutrition, home health devices with tracking capabilities such as scales and blood pressure monitors, dear and a provided prov
- For Measure 3, providers in non-clinical settings may include, but are not limited to, care providers such as nutritionists, physical therapists, occupational therapists psychologists, and home health care providers. Other key providers in the care team such as behavioral health care providers, may also be included, and we encourage provide to consider ways in which this measure can incorporate this essential information from the broader care team.
- For the Patient Generated Health Data measure, the data may not be information the patient provides to the EP on location during the office visit as such data does not meet the intent of the measure to support care coordination and patient engagement in a wide range of settings outside the provider's immediate scope of practice.
- For Measure 3, we do not specify the manner in which providers are required to incorporate the data. Providers may work with their EHR developers to establish the methods an processes that work best for their practice and needs. For example, if data provided can be easily incorporated in a structured format or into an existing field within the EHR (such as a C-CDA or care team member reported vital signs or patient reported family health history and demographic information) the provider may elect to do so. Alternately, a provider may maintain an isolation between the data and the patient record and instead include the data by other means such as attachments, links, and text references again

Application Programming Interface - A set of programming protocols established for multiple purposes. APIs may be enabled by a provider or provider organization to prottee patient with access to their health information through a third-party application with more flexibility than is often found in many current 'patient portals.' View - The patient (or authorized representative) accessing their health information online.

Download - The movement of information from online to physical electronic media.

Transmission - This may be any means of electronic transmission according to any transport standard(s) (SMTP, FTP, REST, SOAP, etc.). However, the relocation of physelectronic media (for example, USB, CD) does not qualify as transmission.

Patient Generated Health Data - Data generated by a patient or a patient's authorized representative

Data from a Non-Clinical Setting - This includes, but is not limited to, social service data, data generated by a patient or a pa medical device data, home health monitoring data, and fitness monitor data.

Secure Message - Any electronic communication between a provider and patient that ensures only those parties can access the con be email or the electronic messaging function of a PHR, an online patient portal, or any other electronic means.

. This objective may be found in Section 42 of the code of the federal register at 495.24 (d)(6)(i)(A) and (B). For further disc

In order to meet this objective and measure, an EP must possess the capabilities and standards of CEHRT as defined at § at 45 CFR 170.315(e)(1)(2) and (3). The Centers for Medicare and Medicaid Services (CMS) provides documentation to guide you through the measure requirements for this particular

bjective. (Please Review before attesting to this measure) For detailed information about the Coordination of Care through Patient Engagement objective, please click here Supporting Documentation Requirements: Meaningful Use Objective Meaningf

Meaningful Use Objective Measures require supporting documentation. The supporting documentation for this measure should be included in your Meaningful Use EHR Report. The link for uploading this documentation will appear on the "Attestation Progress" page as a required step in the attestation

*) Gray asterisk indicates a conditionally required field

(*) Gray asterist, indicates a conditionally required field
Measure Entry:
Exclusion: An EP may exclude from the measure if they have no office visits during the PI reporting period.

* Does this exclusion apply to you?

Ores One
Exclusion: Any EP that conducts 50 percent or more of his or her patient encounters in a county that does not have 50 percent or more of its housing units
with 4Mbps broadband availability according to the latest information available from the FCC on the first day of the PI reporting period may exclude the

measure.

* Does this exclusion apply to you?

Or yes Or No

Complete the following information:

Numerator: The number of patients in the denominator for whom a secure electronic message is sent to the patient (or patient-authorized representative

or in response to a secure message sent by the patient (or patient-authorized representative), during the PI reporting period. Denominator: Number of unique patients seen by the EP during the PI reporting period.

* Numerator:

Meaningful Use Objectives - Navigation

7 8 9 10 11 12 13 14 15 16 17 18 19

Meaningful Use Objectives Summary

Stage 3 Screen 11

Coordination of Care

☑ Measure 2

Complete all required fields.

If you select the exclusions, you must upload documentation to support that separately.

The Navigation bar at the bottom will monitor your progress.

TIP:

Make sure that you upload all documents that support the above entries in your attestation. You can do so on the Attestation Progress page.



Stage 3 Objective 6 Measure 3 Coordination of Care

Meaninaful Use Obiectives - Stage 3 for Program Year 2018 ePIP Measure 12 of 20 - CMS Meaningful Use Objective 6, Measure 3 Coordination of Care through Patient Engagement - Measure 3 of 3

Objective Details:

Coordination of Care through Patient Engagement - Measure 3 of 3: Use CEHRT to engage with patients or their authorized representatives about the patient's care.

Measure Requirements:

Patient generated health data or data from a nonclinical setting is incorporated into the CEHRT for more than 5 percent of all unique patients seen by the EP during the PI reporting period.

Additional Information:

- To meet Stage 3 requirements for an PI reporting period in 2018, all providers must use technology certified to the 2015 Edition. A provider who has technology certified to a combination of the 2015 Edition and 2014 Edition may potentially attest to the Stage 3 requirements, if the mix of certified technologies would not prohibit them from meetin the Stage 3 measures. A provider who has technology certified to the Stage 3 measures. A provider who has technology certified to the Stage 3 measures. A provider who has technology certified to the Stage 3 measures. A provider who has technology certified to the Stage 3 measures. A provider who has technology certified to the Stage 3 measures. A provider who has technology certified to a stage 3 measures and the stage 3 measures are staged as the stage 3 measures. A provider who has technology certified to the combination of the Stage 3 measures are staged as the staged
- For the numerator for measures 1 and 2, beginning in 2017, the action must occur within the PI reporting period if that period is a full calendar year, or if it is less than a full calendar year, within the calendar year in which the PI reporting period occurs (between January 1st and December 31st).
- · Providers must attest to all three measures and must meet the thresholds for at least two measures to meet the objective
- Providers must attest to all three measures and must meet the the There are four actions a patient might take as part of Measure 1:

 1. View their information
 2. Download their information to a third party
 4. Access their information through an API

These actions may overlap, but a provider is able to count any and all actions in the single numerator. Therefore, for the first measure, a provider may meet a combined thre for VDT and API actions, or if their technology functions overlap, then any view, download, transmit, or API actions taken by the patient using CEHRT would count toward the

- - Provider's name and office contact information
 - Current and past problem list Procedures Laboratory test results

 - Current medication list and medication history
 - · Current medication allergy list and medication allergy histor
 - Vital signs (height, weight, blood pressure, BMI, growth charts)
- Demographic information (preferred language, sex, race, ethnicity, date of birth)
 Care plan field(s), including goals and instructions
 Any known care team members including the primary care provider (PCP) of record
 An EP can make available additional information and still align with the objective.
- Measure 2 includes provider-initiated communications (when a provider sends a message to a patient or the patient's authorized representatives), and provider-to-provider communications if the patient is included. A provider can only court messages in the numerator when the provider participates in the communication (e.g. any patient-initiated communication only if the provider provider served if no responds to the patient. Not: erroviders are not required to respond to every message received if no responds is necessary.
- For Measures, 3, the types of data that would satisfy the measure are broad. It may include, but is not limited to, spoil as service data, data generated by a patient or a patient's authorized representative, advance directives, medical device data, home health monitoring data, and titlor, the sources of data vary and unobling applications for the tacking health and nutrition, here sources of data vary and the devices with tracking capabilities such as scales and blood pressure monitors, wearable devices such as activity prackers or heart monitors, patient-reported outcome data, and other methods of input for patient and non-clinical setting generated health data. (Note: Data related to billing, paymen, or other insurance information would not satisfy this measure.)
- For Measure 3, providers in non-clinical settings may include, but are not limited to, care providers such as nutritionists, physical therapists, occupational therapists, psychologists, and home health care providers. Other key providers in the care team such as behavioral health care providers, may also be included, and we encourage pt to consider ways in which this measure can incorporate this essential information from the broader care team.
- For the Patient Generated Health Data measure, the data may not be information the patient provides to the EP on location during the office visit as such data does not meet the intent of the measure to support care coordination and patient engagement in a wide range of settings outside the provider's immediate scope of practice.
- Intent of the measure to support care coordination and patient engagement in a wide range of settings outside the provider's immediate scope of practice.

 For Measure 3, we do not specify the manner in which providers are required to incorporate the data. Providers may work with their EHR developers to establish the methods an processes that work best for their practice and needs. For example, if data provided can be easily norporated in a structured format or into an existing field within the EHR (such as a C-CDA or care team member reported vital signs or patient reported family health history and demographic information) the provider may elect to do so. Alternately, a provider may maintain an isolation between the data and the patient record and instead include the data by other means such as attachments, links, and text references again as best meets their needs.

Application Programming Interface - A set of programming protocols established for multiple purposes. APIs may be enabled by a provider or provider orgat the patient with access to their health information through a third-party application with more flexibility than is often found in many current 'patient portals.' View - The patient (or authorized representative) accessing their health information online.

Download - The movement of information from online to physical electronic media.

Transmission - This may be any means of electronic transmission according to any transport standard(s) (SMTP, FTP, REST, SOAP, etc.). However, the relocation of prefetronic media (for example, USB, CD) does not qualify as transmission.

Patient Generated Health Data - Data generated by a patient or a patient's authorized representative

Data from a Non-Clinical Setting - This includes, but is not limited to, social service data, data generated by a patient or a patient's authorize medical device data, home health monitoring data, and fitness monitor data.

medical device data, home health monitoring data, and fitness monitor data.

Secure Message - Any electronic communication between a provider and patient that ensures only those parties can access the communication. This electro be email or the electronic messaging function of a PHR, an online patient portal, or any other electronic means.

Unique Patient- If a patient is seen by an EP more than once during the PI reporting period, then for purposes of measurement, that patient is only counted or denominator for the measures. All the measures relying on the term "unique patient" relate to what is contained in the patient's medical record. Not all of this it to be updated or even be needed by the provider at every patient encounter. This is especially true for patients whose encounter frequency is such that they we provider multiple times in the same PI reporting period.

- on 42 of the code of the federal register at 495.24 (d)(6)(i)(A) and (B). For further disc
- In order to meet this objective and measure, an EP must possess the capabilities and standards of CEHRT as defined at § at 45 CFR 170.315(e)(1)(2) and (3).
 The Centers for Medicare and Medicaid Services (CMS) provides documentation to guide you through the measure requirements for this particular.

Objective. (Please Review before attesting to this measure)

For detailed information about the Coordination of Care through Patient Engagement objective, please click here

Supporting Documentation Requirements:

Meaningful Use Objective Measures require supporting documentation. The supporting documentation for this measure should be included in your

Meaningful Use EHR Report. The link for uploading this documentation will appear on the "Attestation Progress" page as a required step in the attestation

.
*) Red asterisk indicates a required field

Gray asterisk indicates a conditionally required field

Measure Entry:

Exclusion: An EP may exclude from the measure if they have no office visits during the PI reporting period.

* Does this exclusion apply to you?

○ Yes ○ No

Exclusion: Any EP that conducts 50 percent or more of his or her patient encounters in a county that does not have 50 percent or more of its housing units with 4Mbps broadband availability according to the latest information available from the FCC on the first day of the PI reporting period may exclude the

measure.

* Does this exclusion apply to you?

○ Yes ○ No

Complete the following information:

Numerator: The number of patients in the denominator for whom data from non-clinical settings, which may include patient-generated health data, is captured through the CEHRT into the patient record during the PI reporting period. Denominator: Number of unique patients seen by the EP during the PI reporting period.

Numerator:

Denominator:

Meaningful Use Objectives - Navigation
1 2 3 4 5 6 7 8 9 10 11 12 13 14 15 16 17 18 19

Meaningful Use Objectives Summary

Stage 3 Screen 12

Coordination of Care

☑ Measure 3

Complete all required

If you select the exclusions, you must upload documentation to support that separately.

The Navigation bar at the bottom will monitor your progress.

TIP:

Make sure that you upload all documents that support the above entries in your attestation. You can do so on the Attestation Progress page.



Stage 3 Objective 7 Measure 1 – 3 Health Information Exchange

Additional Information:

- To meet Stage 3 requirements, all providers must use technology certified to the 2015 Edition for the Health Information Exchange objective
- For Measure 1 and 3, providers may continue to limit the denominator to those patients whose records are maintained using CEHRT for measures with a denominator other than unique patients seen by the EP during the PI reporting period.
- For Measure 1, beginning in 2017, in order to count in the numerator, the exchange must occur within the PI reporting period if that period is a full calendar year, or if it is less than a full calendar year, within the calendar year in which the PI reporting period occurs.
- · For Measure 1, the referring provider must have reasonable certainty of receipt by the receiving provider to count the action toward the measure a provider must have this may include confirmation of receipt or that a query of the summary of care record has occurred in order to count the action in the numerator
- · Apart from the three fields noted as required for the summary of care record (i.e., current problem list, current medication list, and current medication allergy list), in circumstances where there is no information available to populate one or more of the fields listed (because the EP does not record such information or because there is no information to record), the EP may leave the field(s) blank and still meet the objective and its associated measure
- A provider must have the ability to transmit all data pertaining to laboratory test results in the summary of care document, but may work with their system developer to establish clinically relevant parameters for the most appropriate results for the given transition or referral.
- A provider who limits the transmission of laboratory test result data in a summary of care document must send the full results upon request (i.e. all lab results as opposed to a subset).
- . The exchange must comply with the privacy and security protocols for ePHI under HIPAA.
- In cases where the providers share access to an EHR, a transition or referral may still count toward the measure if the referring provider creates the summary of care document using CEHRT and sends the summary of care document electronically. If a provider chooses to include such transitions to providers where access to the EHR is shared, they must do so universally for all patient and all transitions or referrals.
- For Measure 1, the initiating provider must send a C-CDA document that the receiving provider would be capable of electronically incorporating as a C-CDA on the receiving end. In other words, if a provider sends a C-CDA and the receiving provider converts the C-CDA into a pdf or a fax or some other format, the sending provider may still count the transition or referral in the numerator. If the sending provider converts the file to a format the receiving provider could not electronically receive and incorporate as a C-CDA, the initiating provider may not count the transition in their numerator.
- For the purposes of defining the cases in the denominator for Measure 2, we stated that what constitutes "unavailable" and, therefore, may be excluded from the denominator. will be that a provider:
 - Requested an electronic summary of care record to be sent and did not receive an electronic summary of care document; and
 - - Queried at least one external source via HIE functionality and did not locate a summary of care for the patient, or the provider does not have access to HIE functionality to support such a query, or
 - Confirmed that HIE functionality supporting query for summary of care documents was not operational in the provider's geographic region and not available within the provider's EHR network as of the start of the PI reporting period.
- For Measure 2, a record cannot be considered to be incorporated if it is discarded without the reconciliation of clinical information or if it is stored in a manner that is not accessible for provider use within the EHR
- · For Measure 3, the process may include both automated and manual reconciliation to allow the receiving provider to work with both the electronic data provided with any necessary review, and to work directly with the patient to reconcile their health information.
- For Measure 3, if no update is necessary, the process of reconciliation may consist of simply verifying that fact or reviewing a record received on referral and determining that such information is merely duplicative of existing information in the patient record.
- · Non-medical staff may conduct reconciliation under the direction of the provider so long as the provider or other credentialed medical staff is responsible and accountable for review of the information and for the assessment of and action on any relevant CDS.

Transition of Care - The movement of a patient from one setting of care (hospital, ambulatory primary care practice, ambulatory, specialty care practice, long-term care, home

Summary of Care Record - All summary of care documents used to meet this objective must include the following information if the provider knows it

- Referring or transitioning provider's name and office contact information (EP only)
- · Encounter diagnosis Immunizations
- · Laboratory test results
- · Vital signs (height, weight, blood pressure, BMI)
- · Functional status, including activities of daily living, cognitive and disability status
- · Demographic information (preferred language, sex, race, ethnicity, date of birth)
- · Care plan field, including goals and instructions
- · Care team including the primary care provider of record and any additional known care team members beyond the referring or transitioning provider and the receiving
- · Reason for referral (EP only)
- · Current problem list (Providers may also include historical problems at their discretion)
- · Current medication list*
- · Current medication allergy list*

* Note: An EP must verify that the fields for current problem list, current medication list, and current medication allergy list are not blank and include the most recent information known by the EP as of the time of generating the summary of care document or include a notation of no current problem, medication and/or medication allergies.

Current problem lists - At a minimum a list of current and active diagnoses

Active/current medication list - A list of medications that a given patient is currently taking.

Active/current medication allergy list - A list of medications to which a given patient has known allergies.

Allergy - An exaggerated immune response or reaction to substances that are generally not harmful.

Care Plan - The structure used to define the management actions for the various conditions, problems, or issues. A care plan must include at a minimum the following components: problem (the focus of the care plan), goal (the target outcome) and any instructions that the provider has given to the patient. A goal is a defined target or measure to be achieved in the process of patient care (an expected outcome).

Stage 3 **Screens 13 - 15**

Health Information Exchange

Additional Information and Definition of Terms applicable to:

- ☑ Measure 2
- ✓ Measure 3

Complete all required fields.

If you select the exclusions, you must upload documentation to support that separately.

The Navigation bar at the bottom will monitor your progress.

TIP:

Make sure that you upload all documents that support the above entries in your attestation. You can do so on the Attestation Progress page.



Stage 3 Objective 7 Measure 1 Health Information Exchange

Meaningful Use Objectives - Stage 3 for Program Year 2018 ePIP Measure 13 of 20 - CMS Meaningful Use Objective 7, Measure 1 Health Information Exchange - Measure 1 of 3

Objective Details:

Health Information Exchange - Measure 1 of 3: The EP provides a summary of care record when transitioning or referring their patient to another setting of care, receives or retrieves a summary of care record upon the receipt of a transition or referral or upon the first patient encounter with a new patient, and incorporates summary of care information from other providers into their EHR using the functions of CEHRT.

Measure Requirements:

For more than 50 percent of transitions of care and referrals, the EP that transitions or refers their patient to another setting of care or provider of care, creates a summary of care record using CEHRT and electronically exchanges the summary of care record

Regulatory References:

- · This objective may be found in Section 42 of the code of the federal register at 495.24 (d)(7)(i)(A) and (B). For further discussion please see 80 FR 62861
- In order to meet this objective and measure, an EP must use the capabilities and standards of CEHRT at 45 CFR 170.315 (b)(1) through (b)(3) and (a)(6) through (a)(8).

The Centers for Medicare and Medicaid Services (CMS) provides documentation to guide you through the measure requirements for this particular objective. (Please Review before attesting to this measure)

Note: (Please Review before attesting to this measure): For more information regarding the Health Information Exchange objective, please click here

Supporting Documentation Requirements:

Meaningful Use Objective Measures require supporting documentation. The supporting documentation for this measure should be included in your Meaningful Use EHR Report. The link for uploading this documentation will appear on the "Attestation Progress" page as a required step in the attestation process.

- (*) Red asterisk indicates a required field
- (*) Gray asterisk indicates a conditionally required field

Measure Entry:

Exclusion: Any EP who transfers a patient to another setting or refers a patient to another provider less than 100 times during the PI reporting period.

* Does this exclusion apply to you?

○ Yes ○ No.

Exclusion: Any EP that conducts 50 percent or more of his or her patient encounters in a county that does not have 50 percent or more of its housing units with 4Mbps broadband availability according to the latest information available from the FCC on the first day of the PI reporting period may exclude the measures

- * Does this exclusion apply to you?
- Yes No
- * PATIENT RECORDS: Please select whether the data used to support this measure was extracted from ALL patient records or only from patient records maintained using certified EHR technology
- O This data was extracted from both paper records as well as records maintained using Certified EHR Technology (CEHRT).
- This data was extracted only from patient records maintained using certified EHR technology.

Complete the following information:

Numerator: The number of transitions of care and referrals in the denominator where a summary of care record was created using CEHRT and exchanged electronically.

electronically.
Denominator: Number of transitions of care and referrals during the PI reporting period for which the EP was the transferring or referring provider.
* Numerator:
* Denominator:
Meaningful Use Objectives - Navigation
1 2 3 4 5 6 7 8 9 10 11 12 13 14 15 16 17 18 19

Meaningful Use Objectives Summary



Make sure that you upload all documents that support the above entries in your attestation. You can do so on the Attestation Progress page under Meaningful Use PI Report.

Click the hyperlink on the ePIP screen to learn more about this requirement.

Stage 3 Screen 13

Health Information Exchange

☑ Measure 1

Complete all required fields

If you select the exclusions, you must upload documentation to support that separately.

The Navigation bar at the bottom will monitor your progress.



Stage 3 Objective 7 Measure 2 Health Information Exchange

Meaningful Use Objectives - Stage 3 for Program Year 2018 ePIP Measure 14 of 20 - CMS Meaningful Use Objective 7. Measure 2 Health Information Exchange - Measure 2 of 3

Objective Details:

Health Information Exchange - Measure 2 of 3: The EP provides a summary of care record when transitioning or referring their patient to another setting of care, receives or retrieves a summary of care record upon the receipt of a transition or referral or upon the first patient encounter with a new patient, and incorporates summary of care information from other providers into their EHR using the functions of CEHRT.

Measure Requirements:

For more than 40 percent of transitions or referrals received and patient encounters in which the provider has never before encountered the patient, the EP incorporates into the patient's EHR an electronic summary of care document.

Regulatory References:

- . This objective may be found in Section 42 of the code of the federal register at 495.24 (d)(7)(i)(A) and (B). For further discussion please see 80 FR 62861
- In order to meet this objective and measure, an EP must use the capabilities and standards of CEHRT at 45 CFR 170.315 (b)(1) through (b)(3) and (a)(6) through (a)(8).

The Centers for Medicare and Medicaid Services (CMS) provides documentation to guide you through the measure requirements for this particular objective. (Please Review before attesting to this measure)

For detailed information about the Health Information Exchange objective, please click here

Note: (Please Review before attesting to this measure): For more information regarding the Health Information Exchange objective, please click here Supporting Documentation Requirements:

Meaningful Use Objective Measures require supporting documentation. The supporting documentation for this measure should be included in your Meaningful Use EHR Report. The link for uploading this documentation will appear on the "Attestation Progress" page as a required step in the attestation process.

- (*) Red asterisk indicates a required field
- (*) Gray asterisk indicates a conditionally required field

Measure Entry:

Exclusion: Any EP for whom the total of transitions or referrals received and patient encounters in which the provider has never before encountered the patient, is fewer than 100 during the PI reporting period is excluded from this measure.

* Does this exclusion apply to you?

○ Yes ○ No

Exclusion: Any EP that conducts 50 percent or more of his or her patient encounters in a county that does not have 50 percent or more of its housing units with 4Mbps broadband availability according to the latest information available from the FCC on the first day of the PI reporting period may exclude the measures.

- * Does this exclusion apply to you?
- Yes No
- * PATIENT RECORDS: Please select whether the data used to support this measure was extracted from ALL patient records or only from patient records maintained using certified EHR technology
- O This data was extracted from both paper records as well as records maintained using Certified EHR Technology (CEHRT).
- This data was extracted only from patient records maintained using certified EHR technology.

Complete the following information:

Numerator: Number of patient encounters in the denominator where an electronic summary of care record received is incorporated by the provider into the certified EHR technology.

Denominator: Number of patient encounters during the PI reporting period for which an EP was the receiving party of a transition or referral or has never before encountered the patient and for which an electronic summary of care record is available.

*	P	I	u	Ī	ľ	1	e	ſ	a	t	0	ľ	

ŀ۱	n،	an	om	ıin	at	nΓ

Meaningful Use Objectives - Navigation

1 2 3 4 5 6 7 8 9 10 11 12 13 14 15 16 17 18 19



Make sure that you upload all documents that support the above entries in your attestation. You can do so on the Attestation Progress page under Meaningful Use PI Report.

Click the hyperlink on the ePIP screen to learn more about this requirement.

Stage 3 Screen 14

Health Information Exchange

Complete all required fields.

If you select the exclusions, you must upload documentation to support that separately.

If you are in active engagement to submit immunization data to a public health agency, you must upload documentation to support that separately.

The Navigation bar at the bottom will monitor your progress.



Stage 3 Objective 7 Measure 3 Health Information Exchange

Meaningful Use Objectives - Stage 3 for Program Year 2018 ePIP Measure 15 of 20 - CMS Meaningful Use Objective 7. Measure 3 Health Information Exchange - Measure 3 of 3

Objective Details:

Health Information Exchange - Measure 3 of 3: The EP provides a summary of care record when transitioning or referring their patient to another setting of care, receives or retrieves a summary of care record upon the receipt of a transition or referral or upon the first patient encounter with a new patient, and incorporates summary of care information from other providers into their EHR using the functions of CEHRT.

Measure Requirements:

For more than 80 percent of transitions or referrals received and patient encounters in which the provider has never before encountered the patient, the EP performs a clinical information reconciliation. The provider must implement clinical information reconciliation for the following three clinical information

- 1. Medication Review of the patient's medication, including the name, dosage, frequency, and route of each medication.
- 2. Medication allergy Review of the patient's known medication allergies.
- 3. Current Problem list Review of the patient's current and active diagnoses.

Regulatory References:

- This objective may be found in Section 42 of the code of the federal register at 495.24 (d)(7)(i)(A) and (B). For further discussion please see 80 FR 62861
- In order to meet this objective and measure, an EP must use the capabilities and standards of CEHRT at 45 CFR 170.315 (b)(1) through (b)(3) and (a)(6) through (a)(8).

The Centers for Medicare and Medicaid Services (CMS) provides documentation to guide you through the measure requirements for this particular objective. (Please Review before attesting to this measure)

For detailed information about the Health Information Exchange objective, please click here

Note: (Please Review before attesting to this measure): For more information regarding the Health Information Exchange objective, please click here Supporting Documentation Requirements:

Meaningful Use Objective Measures require supporting documentation. The supporting documentation for this measure should be included in your Meaningful Use EHR Report, The link for uploading this documentation will appear on the "Attestation Progress" page as a required step in the attestation process.

(*) Red asterisk indicates a required field

(*) Gray asterisk indicates a conditionally required field

Measure Entry:

Exclusion: Any EP for whom the total of transitions or referrals received and patient encounters in which the provider has never before encountered the patient, is fewer than 100 during the PI reporting period is excluded from this measure.

- * Does this exclusion apply to you?
- Yes No
- *PATIENT RECORDS: Please select whether the data used to support this measure was extracted from ALL patient records or only from patient records maintained using certified EHR technology
- This data was extracted from both paper records as well as records maintained using Certified EHR Technology (CEHRT).
- This data was extracted only from patient records maintained using certified EHR technology.

Complete the following information:

Numerator: The number of transitions of care or referrals in the denominator where the following three clinical information reconciliations were performed: medication list, medication allergy list, and current problem list.

Denominator: Number of transitions of care or referrals during the PI reporting period for which the EP was the recipient of the transition or referral or has

never before encountered the patient. * Numerator:				
* Denominator:				
	Mooningful Hea	Objectives Navige	tion	
	Meaningiui Ose	Objectives - Naviga	uon	

[1 2 3 4 5 6 7 8 9 10 11 12 13 14 15 16 17 18 19

Meaningful Use Objectives Summary



Make sure that you upload all documents that support the above entries in your attestation. You can do so on the Attestation Progress page under Meaningful Use PI Report.

Click the hyperlink on the ePIP screen to learn more about this requirement.

Stage 3 Screen 15

Health Information Exchange

✓ Measure 3

Complete all required fields.

If you select the exclusions, you must upload documentation to support that separately.

If you are in active engagement to submit syndromic surveillance data to a public health agency, you must upload documentation to support that separately.

The Navigation bar at the bottom will monitor your progress.

Complete all required fields.



Stage 3 Objective 8 Measure 1 – 5 Public Health and Clinical Data Registry Reporting

Additional Information:

- · To meet all the measures within the public health objective, EPs must use CEHRT and the standards included in the 2015 Edition proposed rule. CMS anticipates that as new public health registries and clinical data registries are created, ONC and CMS will work with the public health community and clinical specialty societies to develop ONC-certified electronic reporting standards for those registries so providers have the option to count participation in those registries under the measures for this objective.
- EPs must attest to at least two measures from the Public Health Reporting Objective, Measures 1 through 5.
- If public health agencies have not declared 6 months before the start of the PI reporting period whether the registry they are offering will be ready on January 1 of the upcoming year for use by providers seeking to meet PI reporting periods in that upcoming year, a provider can claim an exclusion
- · An exclusion for a measure does not count toward the total of two measures. Instead, in order to meet this objective, an EP would need to meet two of the total number of measures available to them. If the EP qualifies for multiple exclusions and the remaining number of measures available to the EP is less than two, the EP can meet the objective by meeting all of the remaining measures available to them and claiming the applicable exclusions. Available measures include ones for which the EP does not qualify for an exclusion.
- · For Measure 1, provider's health IT system may layer additional information on the immunization history, forecast, and still successfully meet this measure.
- Bi-directionality provides that certified health IT must be able to receive and display a consolidated immunization history and forecast in addition to sending the immunization
- For Measure 1, an exclusion does not apply if an entity designated by the immunization registry or immunization information system can receive electronic immunization data submissions. For example, if the immunization registry cannot accept the data directly or in the standards required by CEHRT, but if it has designated a Health Information Exchange to do so on their behalf and the Health Information Exchange is capable of accepting the information in the standards required by CEHRT, the provider could not claim
- For Measure 2, because syndromic surveillance reporting is more appropriate for urgent care settings and eligible hospitals, we removed this measure for eligible professionals for Stage 3 with the exception of providers who are practicing in urgent care settings. Note: some states have chosen to waive the urgent care setting requirement. Please contact your state Medicaid agency for more information.
- · For Measure 2, an exclusion does not apply if an entity designated by public health agency can receive electronic syndromic surveillance data submissions. For example, if the public health agency cannot accept the data directly or in the standards required by CEHRT, but if it has designated a Health Information Exchange to do so on their behalf and the Health Information Exchange is capable of accepting the information in the standards required by CEHRT, the provider could not claim the second exclusion
- · Measure 3, Electronic Case Reporting is not required until 2019, since we believe that the standards will be mature and that jurisdictions will be able to accept these types of
- For Measure 4, EPs may choose to report to more than one public health registry to meet the number of measures required to meet the objective.
- For Measure 4, a provider may count a specialized registry (such as prescription drug monitoring) if the provider achieved the phase of active engagement defined under Active Engagement Option 3: Production, including production data submission with the specialized registry, in a prior year under the applicable requirements of the EHR Incentive
- · For Measure 5, EPs may choose to report to more than one clinical data registry to meet the number of measures required to meet the objective.
- For Measure 5, the definition of jurisdiction is general, and the scope may be local, state, regional or at the national level. The definition will be dependent on the type of registry to which the provider is reporting. A registry that is 'borderless' would be considered a registry at the national level and would be included for purposes of this measure.
- · Providers who have previously registered, tested, or begun ongoing submission of data to registry do not need to 'restart' the process beginning at active engagement option 1. The provider may simply attest to the active engagement option which most closely reflects their current status.
- · In determining whether an EP meets the first exclusion, the registries in question are those sponsored by the public health agencies with jurisdiction over the area where the EP practices and national medical societies covering the EP's scope of practice. Therefore, an EP must complete two actions in order to determine available registries or claim an
 - · Determine if the jurisdiction (state, territory, etc.) endorses or sponsors a registry; and,
- Determine if a National Specialty Society or other specialty society with which the provider is affiliated endorses or sponsors a registry.
 If a provider is part of a group which submits data to a registry, but the provider does not contribute to that data (for example they do not administer immunizations), the provider should not attest to meeting the measure but instead should select the exclusion. The provider may then select a different more relevant measure to meet
- · If a provider does the action that results in a data element for a registry in the normal course of their practice and is in active engagement to submit to a registry, but simply has no cases for the reporting period, the provider is not required to take the exclusion and may attest to meeting the measure.
- · CMS has published a centralized repository for public health agency (PHA) and clinical data registry (CDR) reporting. That centralized registry is available at https://www.cms.gov/Regulations-and-Guidance/Legislation/EHRIncentivePrograms/CentralizedRepository-.html

Active engagement means that the provider is in the process of moving towards sending "production data" to a public health agency or clinical data registry, or is sending production data to a public health agency or clinical data registry

Active Engagement Option 1 - Completed Registration to Submit Data: The EP registered to submit data with the PHA or, where applicable, the CDR to which the information is being submitted; registration was completed within 60 days after the start of the PI reporting period; and the EP is awaiting an invitation from the PHA or CDR to begin testing and validation. This option allows providers to meet the measure when the PHA or the CDR has limited resources to initiate the testing and validation process. Providers that have registered in previous years do not need to submit an additional registration to meet this requirement for each PI reporting period.

Active Engagement Option 2 - Testing and Validation: The EP is in the process of testing and validation of the electronic submission of data. Providers must respond to requests from the PHA or, where applicable, the CDR within 30 days; failure to respond twice within an PI reporting period would result in that provider not meeting the measure.

Active Engagement Option 3 - Production: The EP has completed testing and validation of the electronic submission and is electronically submitting production data to the PHA

Production data refers to data generated through clinical processes involving patient care, and it is used to distinguish between data and "test data" which may be submitted for the purposes of enrolling in and testing electronic data transfers.

Stage 3 **Screens 16 - 20**

Public Health and Clinical Data Registry Reporting

Additional Information and Definition of Terms applicable to:

- ☑ Measure 1
- ☑ Measure 2
- ☑ Measure 3
- ☑ Measure 4
- ☑ Measure 5

Complete all required fields.

If you select the exclusions, you must upload documentation to support that separately.

If you are in active engagement to submit data to a specialized registry, you must upload documentation to support that separately.

The Navigation bar at the bottom will monitor your progress.



Make sure that you upload all documents that support the above entries in your attestation. You can do so on the Attestation Progress page under Meaningful Use PI Report.



Stage 3 Objective 8 Measure 1 Public Health and Clinical Data Registry Reporting

Meaningful Use Objectives - Stage 3 for Program Year 2018
ePIP Measure 16 of 20 - CMS Meaninoful Use Objective 8. Measure 1
Public Health and Clinical Data Registry Reporting - Measure 1 of 5

Objective Details:

Public Health and Clinical Data Registry Reporting - Measure 1 of 5: The EP is in active engagement with a public health agency or clinical data registry to submit electronic public health data in a meaningful way using certified EHR technology, except where prohibited, and in accordance with applicable law and practice.

Measure Requirements:

The EP is in active engagement with a public health agency to submit immunization data and receive immunization forecasts and histories from the public health immunization registry/immunization information system (IIS).

Regulatory References:

- This objective may be found in Section 42 of the code of the federal register at 495.24 (d)(8)(i)(A) and (B). For further discussion please see 80 FR 62870
- In order to meet this objective and measure, an EP must use the capabilities and standards of CEHRT at 45 CFR 170.315 (f)(1), (f)(2), (f)(4), (f)(5), (f)(6) and (f)(7).

The Centers for Medicare and Medicaid Services (CMS) provides documentation to guide you through the measure requirements for this particular objective. (Please Review before attesting to this measure)

For detailed information about the Public Health and Clinical Data Registry Reporting objective, please click here

Note: (Please Review before attesting to this measure): For more information regarding the Public Health Reporting objective, please click here

Supporting Documentation Requirements:

The Public Health Objective Measures require supporting documentation to be uploaded. The link for uploading this documentation will appear on the "Attestation Progress" page as a required step in the attestation process.

Please provide supporting documentation outlining your active engagement with the **Immunization Registry**. If you are choosing one of the available exclusions please provide documentation to support your exclusion choice.

(*) Red asterisk indicates a required field

(*) Gray asterisk indicates a conditionally required field

Measure Entry:

Exclusion: Does not administer any immunizations to any of the populations for which data is collected by their jurisdictions immunization registry or immunization information system during the PI reporting period.

* Does this exclusion apply to you?

○ Yes ○ No

Exclusion: Operates in a jurisdiction for which no immunization registry or immunization information system is capable of accepting the specific standards required to meet the CEHRT definition at the start of the PI reporting period

* Does this exclusion apply to you?

○ Yes ○ No

Exclusion: Operates in a jurisdiction where no immunization registry or immunization information system has declared readiness to receive immunization data as of 6 months prior to the start of the PI reporting period.

* Does this exclusion apply to you?

○ Yes ○ No

Complete the following information:

* Are you in active engagement with a public health agency to submit immunization data?

O Yes O No

Meaningful Use Objectives - Navigation

1 2 3 4 5 6 7 8 9 10 11 12 13 14 15 16 17 18 19

Meaningful Use Objectives Summary

Stage 3 Screen 16

Public Health and Clinical Data Registry Reporting

☑ Measure 1

Complete all required fields.

If you select the exclusions, you must upload documentation to support that separately.

If you are in active engagement to submit data to a specialized registry, you must upload documentation to support that separately.

The Navigation bar at the bottom will monitor your progress.

TIP:

Make sure that you upload all documents that support the above entries in your attestation. You can do so on the Attestation Progress page.



Stage 3 Objective 8 Measure 2 Public Health and Clinical Data Registry Reporting

Meaningful Use Objectives - Stage 3 for Program Year 2018

ePIP Measure 17 of 20 - CMS Meaningful Use Objective 8, Measure 2

Public Health and Clinical Data Registry Reporting - Measure 2 of 5

Objective Details:

Public Health and Clinical Data Registry Reporting - Measure 2 of 5: The EP is in active engagement with a public health agency or clinical data registry to submit electronic public health data in a meaningful way using certified EHR technology, except where prohibited, and in accordance with applicable law and practice.

Measure Requirements:

The EP is in active engagement with a public health agency to submit syndromic surveillance data from an urgent care setting.

Regulatory References:

- This objective may be found in Section 42 of the code of the federal register at 495.24 (d)(8)(i)(A) and (B). For further discussion please see 80 FR 62870
- In order to meet this objective and measure, an EP must use the capabilities and standards of CEHRT at 45 CFR 170.315 (f)(1), (f)(2), (f)(4), (f)(5), (f)(6) and (f)(7).

The Centers for Medicare and Medicaid Services (CMS) provides documentation to guide you through the measure requirements for this particular objective. (Please Review before attesting to this measure)

For detailed information about the Public Health and Clinical Data Registry Reporting objective, please click here

Note: (Please Review before attesting to this measure): For more information regarding the Public Health Reporting objective, please click here

Supporting Documentation Requirements:

The Public Health Objective Measures require supporting documentation to be uploaded. The link for uploading this documentation will appear on the "Attestation Progress" page as a required step in the attestation process.

Please provide supporting documentation outlining your active engagement with the **Syndromic Surveillance Registry**. If you are choosing one of the available exclusions please provide documentation to support your exclusion choice.

- (*) Red asterisk indicates a required field
- (*) Gray asterisk indicates a conditionally required field

Measure Entry:

Exclusion: Is not in a category of providers from which ambulatory syndromic surveillance data is collected by their jurisdiction's syndromic surveillance system.

* Does this exclusion apply to you?

Yes	No

Exclusion: Operates in a jurisdiction for which no public health agency is capable of receiving electronic syndromic surveillance data from EPs in the specific standards required to meet the CEHRT definition at the start of the PI reporting period.

* Does this exclusion apply to you?

\cap	Yes	\cap	No
\cup	162	\cup	IVU

Exclusion: Operates in a jurisdiction where no public health agency has declared readiness to receive syndromic surveillance data from EPs as of 6 months prior to the start of the PI reporting period.

* Does this exclusion apply to you?

\sim	Maa.	\sim	Ma
()	res	()	INO

Complete the following information:

* Are you in active engagement with a public health agency to submit syndromic surveillance data?

○ Yes ○ No

Meaningful Use Objectives - Navigation

1 2 3 4 5 6 7 8 9 10 11 12 13 14 15 16 17 18 19

Meaningful Use Objectives Summary

Stage 3 Screen 17

Public Health and Clinical Data Registry Reporting

☑ Measure 2

Complete all required fields.

If you select the exclusions, you must upload documentation to support that separately.

If you are in active engagement to submit immunization data to a public health agency, you must upload documentation to support that separately.

The Navigation bar at the bottom will monitor your progress.

TIP:

Make sure that you upload all documents that support the above entries in your attestation. You can do so on the Attestation Progress page.



Stage 3 Objective 8 Measure 3 Public Health and Clinical Data Registry Reporting

Meaningful Use Objectives - Stage 3 for Program Year 2018

ePIP Measure 18 of 20 - CMS Meaningful Use Objective 8, Measure 3

Public Health and Clinical Data Registry Reporting - Measure 3 of 5

Objective Details:

Public Health and Clinical Data Registry Reporting - Measure 3 of 5: The EP is in active engagement with a public health agency or clinical data registry to submit electronic public health data in a meaningful way using certified EHR technology, except where prohibited, and in accordance with applicable law and practice.

Measure Requirements:

The EP is in active engagement with a public health agency to submit case reporting of reportable conditions.

Regulatory References:

- This objective may be found in Section 42 of the code of the federal register at 495.24 (d)(8)(i)(A) and (B). For further discussion please see 80 FR 62870
- In order to meet this objective and measure, an EP must use the capabilities and standards of CEHRT at 45 CFR 170.315 (f)(1), (f)(2), (f)(4), (f)(5), (f)(6) and (f)(7).

The Centers for Medicare and Medicaid Services (CMS) provides documentation to guide you through the measure requirements for this particular objective. (Please Review before attesting to this measure)

For detailed information about the Public Health and Clinical Data Registry Reporting objective, please click here

- (*) Red asterisk indicates a required field
- (*) Gray asterisk indicates a conditionally required field

Measure Entry:

CMS has indicated that Stage 3, Objective 8, Measure 3 is not required for Program Year 2018.

You are not required to attest to this measure in 2018. Please click Save & Continue below to go to the next measure.

Meaningful Use Objectives - Navigation



Meaningful Use Objectives Summary

ੂ TIP Make sure that you upload all documents that support the above entries in your attestation. You can do so on the Attestation Progress page under Meaningful Use PI Report.

Click the hyperlink on the ePIP screen to learn more about this requirement.

Stage 3 Screen 18

Public Health and Clinical Data Registry Reporting

☑ Measure 3

Complete all required fields.

If you select the exclusions, you must upload documentation to support that separately.

If you are in active engagement to submit immunization data to a public health agency, you must upload documentation to support that separately.

The Navigation bar at the bottom will monitor your progress.



Stage 3 Objective 8 Measure 4 Public Health and Clinical Data Registry Reporting

Meaningful Use Objectives - Stage 3 for Program Year 2018 ePIP Measure 19 of 20 - CMS Meaningful Use Objective 8, Measure 4 Public Health and Clinical Data Registry Reporting - Measure 4 of 5

Objective Details:

Public Health and Clinical Data Registry Reporting - Measure 4 of 5: The EP is in active engagement with a public health agency or clinical data registry to submit electronic public health data in a meaningful way using certified EHR technology, except where prohibited, and in accordance with applicable law and practice.

Measure Requirements:

The EP is in active engagement with a public health agency to submit data to public health registries.

Regulatory References:

- . This objective may be found in Section 42 of the code of the federal register at 495.24 (d)(8)(i)(A) and (B). For further discussion please see 80 FR 62870
- In order to meet this objective and measure, an EP must use the capabilities and standards of CEHRT at 45 CFR 170.315 (f)(1), (f)(2), (f)(4), (f)(5), (f)(6) and (f)(7).

The Centers for Medicare and Medicaid Services (CMS) provides documentation to guide you through the measure requirements for this particular objective. (Please Review before attesting to this measure)

For detailed information about the Public Health and Clinical Data Registry Reporting objective, please click here

Note: (Please Review before attesting to this measure): For more information regarding the Public Health Reporting objective, please click here

Supporting Documentation Requirements:

The Public Health Objective Measures require supporting documentation to be uploaded. The link for uploading this documentation will appear on the "Attestation Progress" page as a required step in the attestation process.

Please provide supporting documentation outlining your active engagement with the **Public Health Registry**. If you are choosing one of the available exclusions please provide documentation to support your exclusion choice.

- (*) Red asterisk indicates a required field
- (*) Gray asterisk indicates a conditionally required field

Measure Entry:

Exclusion: Does not diagnose or directly treat any disease or condition associated with a public health registry in their jurisdiction during the PI reporting period

- * Does this exclusion apply to you?
- Yes No

Exclusion: Operates in a jurisdiction for which no public health agency is capable of accepting electronic registry transactions in the specific standards required to meet the CEHRT definition at the start of the PI reporting period.

- * Does this exclusion apply to you?
- Yes No

Exclusion: Operates in a jurisdiction where no public health registry for which the eligible hospital or CAH is eligible has declared readiness to receive electronic registry transactions as of 6 months prior to the start of the PI reporting period.

- * Does this exclusion apply to you?
- Yes No

Complete the following information:

- * Are you in active engagement with a public health agency to submit data to public health registries?
- Yes No

Meaningful Use Objectives - Navigation



Meaningful Use Objectives Summary

Stage 3 Screen 19

Public Health and Clinical Data Registry Reporting

☑ Measure 4

Complete all required fields.

If you select the exclusions, you must upload documentation to support that separately.

If you are in active engagement to submit immunization data to a public health agency, you must upload documentation to support that separately.

The Navigation bar at the bottom will monitor your progress.

TIP:

Make sure that you upload all documents that support the above entries in your attestation. You can do so on the Attestation Progress page.



Stage 3 Objective 8 Measure 5 Public Health and Clinical Data Registry Reporting

Meaningful Use Objectives - Stage 3 for Program Year 2018 ePIP Measure 20 of 20 - CMS Meaningful Use Objective 8, Measure 5 Public Health and Clinical Data Registry Reporting - Measure 5 of 5

Objective Details:

Public Health and Clinical Data Registry Reporting - Measure 5 of 5: The EP is in active engagement with a public health agency or clinical data registry to submit electronic public health data in a meaningful way using certified EHR technology, except where prohibited, and in accordance with applicable law and practice.

Measure Requirements:

The EP is in active engagement to submit data to a clinical data registry.

Regulatory References:

- This objective may be found in Section 42 of the code of the federal register at 495.24 (d)(8)(i)(A) and (B). For further discussion please see 80 FR 62870
- In order to meet this objective and measure, an EP must use the capabilities and standards of CEHRT at 45 CFR 170.315 (f)(1), (f)(2), (f)(4), (f)(5), (f)(6) and (f)(7).

The Centers for Medicare and Medicaid Services (CMS) provides documentation to guide you through the measure requirements for this particular objective. (Please Review before attesting to this measure)

For detailed information about the Public Health and Clinical Data Registry Reporting objective, please click here

Note: (Please Review before attesting to this measure): For more information regarding the Public Health Reporting objective, please click here

Supporting Documentation Requirements:

The Public Health Objective Measures require supporting documentation to be uploaded. The link for uploading this documentation will appear on the "Attestation Progress" page as a required step in the attestation process.

Please provide supporting documentation outlining your active engagement with the **Clinical Data Registry**. If you are choosing one of the available exclusions please provide documentation to support your exclusion choice.

- (*) Red asterisk indicates a required field
- (*) Gray asterisk indicates a conditionally required field

Measure Entry:

Exclusion: Does not diagnose or directly treat any disease or condition associated with a clinical data registry in their jurisdiction during the PI reporting period.

- * Does this exclusion apply to you?
- Yes No

Exclusion: Operates in a jurisdiction for which no clinical data registry is capable of accepting electronic registry transactions in the specific standards required to meet the CEHRT definition at the start of the PI reporting period.

- * Does this exclusion apply to you?
- Yes No

Exclusion: Operates in a jurisdiction where no clinical data registry for which the eligible hospital or CAH is eligible has declared readiness to receive electronic registry transactions as of 6 months prior to the start of the PI reporting period.

- * Does this exclusion apply to you?
- Yes No

Complete the following information:

- * Are you in active engagement with a public health agency to submit data to a clinical data registry?
- Yes No

Meaningful Use Objectives - Navigation

1 2 3 4 5 6 7 8 9 10 11 12 13 14 15 16 17 18 19 20

Meaningful Use Objectives Summary



Make sure that you upload all documents that support the above entries in your attestation. You can do so on the Attestation Progress page under Meaningful Use PI Report.

Click the hyperlink on the ePIP screen to learn more about this requirement.

Stage 3 Screen 20

Public Health and Clinical Data Registry Reporting

☑ Measure 5

Complete all required fields.


If you select the exclusions, you must upload documentation to support that separately.

If you are in active engagement to submit immunization data to a public health agency, you must upload documentation to support that separately.

The Navigation bar at the bottom will monitor your progress.



Attestation Progress (After Objective Measures)



When you complete a step and the status has changed from "Begin" to "Modify", you can close the program and it will automatically save your work.

You can return later and modify previous steps in this section.



Click the Begin button to complete each step.

Click Continue button to finish a step.

Click Modify button to change information previously entered.



Clinical Quality Measures

	Meaningful Use Clinical Quality Measures					
	National Quality Strategy (NQS) Domains	Number CQMs Available				
1	Person and Caregiver-Centered Experience and Outcomes	4				
2	Patient Safety	5				
3	Communication and Care Coordination	2				
4	Community/Population Health	11				
5	Efficiency and Cost Reduction	4				
6	Effective Clinical Care	29				

Clinical Quality Measures (CQMs) Selection:

Providers are required to report on 6 of 55 separate CQMs from any of the National Quality Strategy domains.

Select the CQMs that best apply to your scope of practice.

The CQM Reporting Period is a 90-day period selected from 2018.

If your certified EHR technology does not contain patient data for at least 6 CQMs:

- ☑ Report the CQMs for which there is patient data
- ☑ Report the remaining required CQMs as "zero denominators" as displayed by your certified EHR technology.



Make sure that you upload all documents that support the above entries in your attestation. You can do so on the Attestation Progress page under Meaningful Use PI Report.



Clinical Quality Measures for Person and Caregiver-Centered Experience & Outcomes

Person and Caregiver-Cent		Person and	
Objective	Measure	Selected	Caregiver-Centered Experience &
CMS 157v6 \ NQF 0384 - Oncology: Medical and Radiation – Pain Intensity Quantified	Percentage of patient visits, regardless of patient age, with a diagnosis of cancer currently receiving chemotherapy or radiation therapy in which pain intensity is quantified		Outcomes
CMS 66v6 - Functional Status Assessment for Total Knee Replacement	Percentage of patients 18 years of age and older who received an elective primary total knee arthroplasty (TKA) and completed a functional status assessment within 90 days prior to the surgery and in the 270-365 days after the surgery		Select the CQMs that best apply to your scope of practice.
CMS 56v6 - Functional Status Assessment for Total Hip Replacement	Percentage of patients 18 years of age and older who received an elective primary total hip arthroplasty (THA) and completed a functional status assessment within 90 days prior to the surgery and in the 270-365 days after the surgery		4 of 55 CQMs are available under this domain.
CMS 90v7 - Functional Status Assessments for Congestive Heart Failure	Percentage of patients 18 years of age and older with congestive heart failure who completed initial and follow-up patient-reported functional status assessments		The Navigation bar at the bottom will monitor your progress.



Make sure that you upload all documents that support the above entries in your attestation. You can do so on the Attestation Progress page under Meaningful Use PI Report.



Clinical Quality Measures for Patient Safety

Patient Safety		Patient Safety	
Objective	Measure	Selected	
CMS 156v6 \ NQF0022 - Use of High-Risk Medications in the Elderly	Percentage of patients 65 years of age and older who were ordered high-risk medications. Two rates are reported. Percentage of patients who were ordered at least one high-risk medication. Percentage of patients who were ordered at least two of the same high-risk medications.		Select the CQMs that best apply to your scope of practice. 5 of 55 CQMs are available under this
CMS 139v6 \ NQF 0101 - Falls: Screening for Future Fall Risk	Percentage of patients 65 years of age and older who were screened for future fall risk during the measurement period.		domain.
CMS 68v7 \ NQF 0419 - Documentation of Current Medications in the Medical Record	Percentage of visits for patients aged 18 years and older for which the eligible professional attests to documenting a list of current medications using all immediate resources available on the date of the encounter. This list must include ALL known prescriptions, over-the-counters, herbals, and vitamin/mineral/dietary (nutritional) supplements AND must contain the medications name, dosage, frequency and route of administration.		The Navigation bar at the bottom will monitor your progress.
CMS 132v6 \ NQF 0564 - Cataracts: Complications within 30 Days Following Cataract Surgery Requiring Additional Surgical Procedures	Percentage of patients aged 18 years and older with a diagnosis of uncomplicated cataract who had cataract surgery and had any of a specified list of surgical procedures in the 30 days following cataract surgery which would indicate the occurrence of any of the following major complications: retained nuclear fragments, endophthalmitis, dislocated or wrong power IOL, retinal detachment, or wound dehiscence		
CMS 177v6 \ NQF 1365 - Child and Adolescent Major Depressive Disorder (MDD): Suicide Risk Assessment	Percentage of patient visits for those patients aged 6 through 17 years with a diagnosis of major depressive disorder with an assessment for suicide risk		



Make sure that you upload all documents that support the above entries in your attestation. You can do so on the Attestation Progress page under Meaningful Use PI Report.

progress.



Clinical Quality Measures for Communication and Care Coordination

Communication and Care	e Coordination		Communication	
Objective	Measure	Selected	and Care Coordination	
CMS 50v6 - Closing the Referral Loop: Receipt of Specialist Report	Percentage of patients with referrals, regardless of age, for which the referring provider receives a report from the provider to whom the patient was referred.		Select the CQMs that best apply to	
CMS 142v6 \ NQF 0089 - Diabetic Retinopathy: Communication with the Physician Managing	Percentage of patients aged 18 years and older with a diagnosis of diabetic retinopathy who had a dilated macular or fundus exam performed with documented communication to the physician who manages the ongoing care of the patient with diabetes mellitus		your scope of practice.	
Ongoing Diabetes Care	regarding the findings of the macular or fundus exam at least once within 12 months.		2 of 55 CQMs is available under this domain.	
			The Navigation bar at the bottom will monitor your	



Make sure that you upload all documents that support the above entries in your attestation. You can do so on the Attestation Progress page under Meaningful Use PI Report.



Clinical Quality Measures for Community / Population Health

Community/Population Health			Community /
Objective	Measure	Selected	Population Health
CMS 155v6 \ NQF 0024 - Weight Assessment and Counseling for Nutrition and Physical Activity for Children and Adolescents	Percentage of patients 3-17 years of age who had an outpatient visit with a Primary Care Physician (PCP) or Obstetrician / Gynecologist (OB/GYN) and who had evidence of the following during the measurement period. Three rates are reported. • Percentage of patients with height, weight, and body mass index (BMI) percentile documentation • Percentage of patients with counseling for nutrition • Percentage of patients with counseling for physical activity		Select the CQMs that best apply to your scope of practice. 11 of 55 CQMs are available under this
CMS 138v6 \ NQF 0028 - Preventive Care and Screening: Tobacco Use: Screening and Cessation Intervention	Percentage of patients aged 18 years and older who were screened for tobacco use one or more times within 24 months AND who received cessation counseling intervention if identified as a tobacco user. Three Rates are Reported: • Percentage of patients aged 18 years and older who were screened for tobacco use one or more times within 24 months. • Percentage of patients aged 18 years and older who were screened for tobacco use and identified as a tobacco user who received tobacco cessation intervention. • Percentage of patients aged 18 years and older who were screened for tobacco use one or more times within 24 months AND who received tobacco cessation intervention if identified as a tobacco user.		domain. The Navigation bar at the bottom will monitor your progress.
CMS 153v6 \ NQF 0033 - Chlamydia Screening for Women	Percentage of women 16-24 years of age who were identified as sexually active and who had at least one test for chlamydia during the measurement period		
CMS 117v6 \ NQF 0038 - Childhood Immunization Status	Percentage of children 2 years of age who had four diphtheria, tetanus and acellular pertussis (DTaP); three polio (IPV), one measles, mumps and rubella (MMR); three H influenza type B (HiB); three hepatitis B (Hep B); one chicken pox (VZV); four pneumococcal conjugate (PCV); one hepatitis A (Hep A); two or three rotavirus (RV); and two influenza (flu) vaccines by their second birthday		
CMS 147v7 \ NQF 0041 - Preventive Care and Screening: Influenza Immunization	Percentage of patients aged 6 months and older seen for a visit between October 1 and March 31 who received an influenza immunization OR who reported previous receipt of an influenza immunization.		



Make sure that you upload all documents that support the above entries in your attestation. You can do so on the Attestation Progress page under Meaningful Use PI Report.



Clinical Quality Measures for Community / Population Health cont'd.

CMS 2v7 \ NQF 0418 - Preventive Care and Screening: Screening for Clinical Depression and Follow-Up Plan	Percentage of patients aged 12 years and older screened for clinical depression on the date of the encounter using an age appropriate standardized depression screening tool AND if positive, a follow up plan is documented on the date of the positive screen.		Community / Population Health
CMS 69v6 \ NQF 0421 - Preventive Care and Screening: Body Mass Index (BMI) Screening and Follow-Up Plan	Percentage of patients aged 18 years and older with a BMI documented during the current encounter or during the previous twelve months AND with a BMI outside of normal parameters, a follow-up plan is documented during the encounter or during the previous twelve months of the current encounter. Normal Parameters: Normal Parameters: Age 18 years and older BMI => 18.5 and < 25 kg/m2	0	Select the CQMs that best apply to your scope of practice. 11 of 55 CQMs are
CMS 82v5 \ NQF1401 - Maternal depression screening	The percentage of children who turned 6 months of age during the measurement year, who had a face-to-face visit between the clinician and the child during child's first 6 months, and who had a maternal depression screening for the mother at least once between 0 and 6 months of life.		available under this domain. The Navigation bar
CMS 22v6 - Preventive Care and Screening: Screening for High Blood Pressure and Follow-Up Documented	Percentage of patients aged 18 years and older seen during the reporting period who were screened for high blood pressure AND a recommended follow-up plan is documented based on the current blood pressure (BP) reading as indicated.		at the bottom will monitor your progress.
CMS 75v6 - Children Who Have Dental Decay or Cavities	Percentage of children, ages 0-20 years, who have had tooth decay or cavities during the measurement period.		
CMS 127v6 \ NQF 0043 - Pneumonia Vaccination Status for Older Adults	Percentage of patients 65 years of age and older who have ever received a pneumococcal vaccine.		



Make sure that you upload all documents that support the above entries in your attestation. You can do so on the Attestation Progress page under Meaningful Use PI Report.



Clinical Quality Measures for Efficiency and Cost Reduction

Efficiency and Cost Reduction			Efficiency and Cost
Objective	Measure	Selected	Reduction
CMS 146v6 \ NQF 0002 - Appropriate Testing for Children with Pharyngitis	Percentage of children 3-18 years of age who were diagnosed with pharyngitis, ordered an antibiotic and received a group A streptococcus (strep) test for the episode.		Select the CQMs that best apply to your scope of
CMS 166v7 \ NQF 0052 - Use of Imaging Studies for Low Back Pain	Percentage of patients 18-50 years of age with a diagnosis of low back pain who did not have an imaging study (plain X-ray, MRI, CT scan) within 28 days of the diagnosis.		practice.
CMS 154v6 \ NQF 0069 - Appropriate Treatment for Children with Upper Respiratory Infection (URI)	Percentage of children 3 months-18 years of age who were diagnosed with upper respiratory infection (URI) and were not dispensed an antibiotic prescription on or three days after the episode.		4 of 55 CQMs are available under this domain.
CMS 129v7 \ NQF 0389 - Prostate Cancer: Avoidance of Overuse of Bone Scan for Staging Low Risk Prostate Cancer Patients	Percentage of patients, regardless of age, with a diagnosis of prostate cancer at low risk of recurrence receiving interstitial prostate brachytherapy, OR external beam radiotherapy to the prostate, OR radical prostatectomy, OR cryotherapy who did not have a bone scan performed at any time since diagnosis of prostate cancer.		The Navigation bar at the bottom will monitor your progress.



Make sure that you upload all documents that support the above entries in your attestation. You can do so on the Attestation Progress page under Meaningful Use PI Report.



Clinical Quality Measures for Effective Clinical Care

Effective Clinical Care			Effective Clinical
Objective	Measure	Selected	Care
CMS 137v6 \ NQF 0004 - Initiation and Engagement of Alcohol and Other Drug Dependence Treatment	Percentage of patients 13 years of age and older with a new episode of alcohol and other drug (AOD) dependence who received the following. Two rates are reported: • Percentage of patients who initiated treatment within 14 days of the diagnosis. • Percentage of patients who initiated treatment and who had two or more additional services with an AOD diagnosis within 30 days of the initiation visit.		Select the CQMs that best apply to your scope of practice. 29 of 55 CQMs are available under this
CMS 165v6 \ NQF 0018 - Controlling High Blood Pressure	Percentage of patients 18-85 years of age who had a diagnosis of hypertension and whose blood pressure was adequately controlled (<140/90mmHg) during the measurement period.		domain. The Navigation bar at the bottom will
CMS 125v6 - Breast Cancer Screening	Percentage of women 50-74 years of age who had a mammogram to screen for breast cancer.		monitor your
CMS 124v6 \ NQF 0032 - Cervical Cancer Screening	Percentage of women 21-64 years of age who were screened for cervical cancer using either of the following criteria: Women age 21-64 who had cervical cytology performed every 3 years. Women age 30-64 who had cervical cytology/human papillomavirus (HPV) co-testing performed every 5 years.		progress.
CMS 130v6 \ NQF 0034 - Colorectal Cancer Screening	Percentage of adults 50-75 years of age who had appropriate screening for colorectal cancer.		
CMS 127v6 \ NQF 0043 - Pneumonia Vaccination Status for Older Adults	Percentage of patients 65 years of age and older who have ever received a pneumococcal vaccine.		
CMS 131v6 \ NQF 0055 - Diabetes: Eye Exam	Percentage of patients 18-75 years of age with diabetes who had a retinal or dilated eye exam by an eye care professional during the measurement period or a negative retinal exam (no evidence of retinopathy) in the 12 months prior to the measurement period.		



Make sure that you upload all documents that support the above entries in your attestation. You can do so on the Attestation Progress page under Meaningful Use PI Report.



Clinical Quality Measures for Effective Clinical Care continued

CMS 123v6 \ NQF 0056 -The percentage of patients 18-75 years of age with diabetes (type 1 **Effective Clinical** Diabetes: Foot Exam and type 2) who received a foot exam (visual inspection and sensory exam with mono filament and a pulse exam) during the measurement Care CMS 122v6 \ NOF 0059 -Percentage of patients 18-75 years of age with diabetes who had hemoglobin A1c > 9.0% during the measurement period Select the CQMs Diabetes: Hemoglobin A1c (HbA1c) Poor Control (> that best apply to your scope of practice. CMS 134v6 \ NOF 0062 -The percentage of patients 18-75 years of age with diabetes who had Diabetes: Medical a nephropathy screening test or evidence of nephropathy during the Attention for Nephropathy measurement period 29 of 55 CQMs are available under this CMS 164v6 \ NQF 0068 -Percentage of patients 18 years of age and older who were diagnosed Ischemic Vascular Disease with acute myocardial infarction (AMI), coronary artery bypass graft domain. (IVD): Use of Aspirin or (CABG) or percutaneous coronary interventions (PCI) in the 12 months Another Antiplatelet prior to the measurement period, or who had an active diagnosis of The Navigation bar ischemic vascular disease (IVD) during the measurement period, and who had documentation of use of aspirin or another antiplatelet during at the bottom will the measurement period monitor your progress. Percentage of patients aged 18 years and older with a diagnosis of CMS 145v6 \ NQF 0070 -Coronary Artery Disease coronary artery disease seen within a 12 month period who also have a prior MI or a current or prior LVEF <40% who were prescribed beta-(CAD): Beta-Blocker Therapy—Prior Myocardial blocker therapy. Infarction (MI) or Left Ventricular Systolic Dysfunction (LVEF <40%) CMS 135v6 \ NQF 0081 -Percentage of patients aged 18 years and older with a diagnosis of Heart Failure (HF): heart failure (HF) with a current or prior left ventricular ejection Angiotensin-Converting fraction (LVEF) < 40% who were prescribed ACE inhibitor or ARB Enzyme (ACE) Inhibitor or therapy either within a 12 month period when seen in the outpatient Angiotensin Receptor setting OR at each hospital discharge. Blocker (ARB) Therapy for Left Ventricular Systolic Dysfunction (LVSD)



Make sure that you upload all documents that support the above entries in your attestation. You can do so on the Attestation Progress page under Meaningful Use PI Report.



Clinical Quality Measures for Effective Clinical Care continued

CMS 136v7 \ NQF 0108 -Follow-Up Care for Children Prescribed ADHD Medication (ADD) Percentage of children 6-12 years of age and newly dispensed a medication for attention-deficit/ hyperactivity disorder (ADHD) who had appropriate follow-up care. Two rates are reported.

- Percentage of children who had one follow-up visit with a practitioner with prescribing authority during the 30-Day Initiation Phase.
- Percentage of children who remained on ADHD medication for at least 210 days and who, in addition to the visit in the Initiation Phase, had at least two additional follow-up visits with a practitioner within 270 days (9 months) after the Initiation Phase ended.

CMS 169v6 - Bipolar Disorder and Major Depression: Appraisal for alcohol or chemical substance use Percentage of patients with depression or bipolar disorder with evidence of an initial assessment that includes an appraisal for alcohol or chemical substance use.

CMS 52v6 \ NQF 0405 -HIV/AIDS: Pneumocystis Jiroveci Pneumonia (PCP) Prophylaxis Percentage of patients aged 6 weeks and older with a diagnosis of HIV/AIDS who were prescribed Pneumocystis jiroveci pneumonia (PCP) prophylaxis.

CMS 133v6 \ NQF 0565 -Cataracts: 20/40 or Better Visual Acuity within 90 Days Following Cataract Surgery Percentage of patients aged 18 years and older with a diagnosis of uncomplicated cataract who had cataract surgery and no significant ocular conditions impacting the visual outcome of surgery and had best-corrected visual acuity of 20/40 or better (distance or near) achieved within 90 days following the cataract surgery.

CMS 158v6 - Pregnant women that had HBsAg testing This measure identifies pregnant women who had a HBsAg (hepatitis B) test during their pregnancy.

CMS 159v6 \ NQF 0710 -Depression Remission at Twelve Months Adult patients age 18 and older with major depression or dysthymia and an initial PHQ-9 score > 9 who demonstrate remission at twelve months defined as PHQ-9 score less than 5. This measure applies to both patients with newly diagnosed and existing depression whose current PHQ-9 score indicates a need for treatment.

Effective Clinical Care

Select the CQMs that best apply to your scope of practice.

29 of 55 CQMs are available under this domain.

The Navigation bar at the bottom will monitor your progress.



Make sure that you upload all documents that support the above entries in your attestation. You can do so on the Attestation Progress page under Meaningful Use PI Report.



Clinical Quality Measures for Effective Clinical Care continued

Heart Failure (HF): Beta- Blocker Therapy for Left Ventricular Systolic Dysfunction (LVSD)	heart failure (HF) with a current or prior left ventricular ejection fraction (LVEF) < 40% who were prescribed beta-blocker therapy either within a 12 month period when seen in the outpatient setting OR at each hospital discharge.	
CMS 143v6 \ NQF 0086 - Primary Open Angle Glaucoma (POAG): Optic Nerve Evaluation	Percentage of patients aged 18 years and older with a diagnosis of POAG who have an optic nerve head evaluation during one or more office visits within 12 months.	
CMS 167v6 \ NQF 0088 - Diabetic Retinopathy: Documentation of Presence or Absence of Macular Edema and Level of Severity of Retinopathy	Percentage of patients aged 18 years and older with a diagnosis of diabetic retinopathy who had a dilated macular or fundus exam performed which included documentation of the level of severity of retinopathy and the presence or absence of macular edema during one or more office visits within 12 months.	
CMS 161v6 \ NQF 0104 - Adult Major Depressive Disorder (MDD): Suicide Risk Assessment	Percentage of patients aged 18 years and older with a diagnosis of major depressive disorder (MDD) with a suicide risk assessment completed during the visit in which a new diagnosis or recurrent episode was identified	
CMS 128v6 \ NQF 0105 - Anti-depressant Medication Management	Percentage of patients 18 years of age and older who were diagnosed with major depression and treated with antidepressant medication, and who remained on antidepressant medication treatment. Two rates are reported.	
	 Percentage of patients who remained on an antidepressant medication for at least 84 days (12 weeks). Percentage of patients who remained on an antidepressant medication for at least 180 days (6 months). 	



Select the CQMs that best apply to your scope of practice.

29 of 55 CQMs are available under this domain.

The Navigation bar at the bottom will monitor your progress.



Make sure that you upload all documents that support the above entries in your attestation. You can do so on the Attestation Progress page under Meaningful Use PI Report.



CMS 160v6 \ NQF 0712 - Depression Utilization of the PHQ-9 Tool	Adult patients age 18 and older with the diagnosis of major depression or dysthymia who have a PHQ-9 tool administered at least once during a 4 month period in which there was a qualifying visit.	Effective Clinical Care
CMS 74v7 - Primary Caries Prevention Intervention as Offered by Primary Care Providers, including Dentists	Percentage of children, age 0-20 years, who received a fluoride varnish application during the measurement period.	Select the CQMs that best apply to your scope of
CMS 149v6 - Dementia: Cognitive Assessment	Percentage of patients, regardless of age, with a diagnosis of dementia for whom an assessment of cognition is performed and the results reviewed at least once within a 12 month period.	practice.
CMS 65v7 - Hypertension: Improvement in Blood Pressure	Percentage of patients aged 18-85 years of age with a diagnosis of hypertension whose blood pressure improved during the measurement period.	29 of 55 CQMs are available under this domain.
CMS 347v1 - Statin Therapy for the Prevention and Treatment of Cardiovascular Disease	Percentage of the following patients - all considered at high risk of cardiovascular events - who were prescribed or were on statin therapy during the measurement period: • Adults aged >= 21 years who were previously diagnosed with or currently have an active diagnosis of clinical atherosclerotic cardiovascular disease (ASCVD); OR • Adults aged >= 21 years who have ever had a fasting or direct low-density lipoprotein cholesterol (LDL-C) level >= 190 mg/dL or were previously diagnosed with or currently have an active diagnosis of familial or pure hypercholesterolemia; OR • Adults aged 40-75 years with a diagnosis of diabetes with a fasting or direct LDL-C level of 70-189 mg/dL	The Navigation bar at the bottom will monitor your progress.
CMS 645v1 - Bone density evaluation for patients with prostate cancer and receiving androgen deprivation therapy	Patients determined as having prostate cancer who are currently starting or undergoing androgen deprivation therapy (ADT), for an anticipated period of 12 months or greater and who receive an initial bone density evaluation. The bone density evaluation must be prior to the start of ADT or within 3 months of the start of ADT.	
	Return to Attestation Progress Start	



Make sure that you upload all documents that support the above entries in your attestation. You can do so on the Attestation Progress page under Meaningful Use PI Report.



Appendices

Appendix	Description
Α	Medicaid Patient Volume Report Layout
В	Medicaid Hospital-Based Report Layout
С	Needy Patient Volume Report Layout
D	Needy Practice Predominantly Report Layout
E	Definitions
F	Frequently Asked Questions
G	Electronic Funds Transfer – ACH Form Instructions
н	Electronic Funds Transfer – ACH Form
I	Contacts



Appendix A - Medicaid Patient Volume Report Layout

Patient Encounters are measured by counting unique visits based on date of service per provider per patient. Multiple claims for the same patient on the same day are counted as one visit for each rendering provider.

The Medicaid Patient Volume calculation using all places of services is:

- Numerator: Medicaid Title XIX Patient Encounters
- Denominator: All Patient Encounters [Medicaid + Non-Medicaid]
 - → Non-Medicaid includes CHIP Title XXI (KidsCare), Medicare, Private Insurance, Self-Pay, Commercial, Sliding Scale, etc.

Reporting Period is a continuous 90-day period in the prior calendar year.

Description	Field Format
Date of Service*	MM/DD/YYYY
Patient Date of Birth	MM/DD/YYYY
Patient Identifier (unique ID or if not available, SSN)	Alpha or Numeric
Patient Insurance ID (AHCCCS Member ID or Other Member ID)	Alpha or Numeric
Patient Name	Alpha
Payer Financial Class Medicaid, CHIP (KidsCare), Medicare, Private Insurance, Self-Pay, Commercial, etc. Correctional Facilities: Use Medicaid or Non-Medicaid description	Alpha
Payer Name (if applicable specify Health Plan Name)	Alpha
Payer Health Plan ID / Site ID (Medicaid or CHIP)	Numeric
Payer Medicaid/CHIP Coordination of Benefits For Medicaid Title XIX: Enter Medicaid Primary, Medicaid Secondary, Medicaid Tertiary, etc. For CHIP (KidsCare) Title XXI: Enter CHIP Primary, CHIP Secondary, CHIP Tertiary, etc.	Alpha
Place of Service (POS) Codes (include all Place of Services) Two-digit codes placed on health care professional claims to indicate the setting in which a service was provided.	Alpha or Numeric
Rendering/Servicing Provider Name	Alpha
Visit Count - Numerator (Enter 1= unique visit; 0 = duplicate visit)	Numeric
Visit Count – Denominator (Enter 1= unique visit; 0 = duplicate visit	Numeric

^{*}Correctional Facility is a practice location for providers rendering care to inmates in a prison, jail, reformatory, work farm, detention center, or any other similar facility maintained by Federal, State or local authorities for the purpose of confinement or rehabilitation of adult or juvenile criminal offenders. NOTE: Incarceration & Release Date must be included in your report.



Appendix B – Medicaid Hospital-Based Report Layout

Patient Encounters are measured by counting unique visits based on date of service per provider per patient. Multiple claims for the same patient on the same day are counted as one visit for each rendering provider.

The Medicaid Hospital-Based calculation using all Medicaid Title XIX places of service only is:

- Numerator: Medicaid Title XIX Hospital-Based Patient Encounters [Place of Service 21 & 23 Only]
- Denominator: All Medicaid Title XIX Patient Encounters [All Place of Services]

Reporting Period is a continuous 12-month period in the prior calendar year.

Description	Field Format
Date of Service*	MM/DD/YYYY
Patient Date of Birth	MM/DD/YYYY
Patient Identifier (unique ID or if not available, SSN)	Alpha or Numeric
Patient Insurance ID (AHCCCS Member ID or Other Member ID)	Alpha or Numeric
Patient Name	Alpha
Payer Financial Class Medicaid, CHIP (KidsCare), Medicare, Private Insurance, Self-Pay, Commercial, etc. Correctional Facilities: Use Medicaid or Non-Medicaid description	Alpha
Payer Name (if applicable specify Health Plan Name)	Alpha
Payer Health Plan ID / Site ID (Medicaid or CHIP)	Numeric
Payer Medicaid/CHIP Coordination of Benefits For Medicaid Title XIX: Enter Medicaid Primary, Medicaid Secondary, Medicaid Tertiary, etc. For CHIP (KidsCare) Title XXI: Enter CHIP Primary, CHIP Secondary, CHIP Tertiary, etc.	Alpha
Place of Service (POS) Codes (include all Place of Services) Two-digit codes placed on health care professional claims to indicate the setting in which a service was provided.	Alpha or Numeric
Rendering/Servicing Provider Name	Alpha
Visit Count - Numerator (Enter 1= unique visit; 0 = duplicate visit)	Numeric
Visit Count – Denominator (Enter1= unique visit; 0 = duplicate visit)	Numeric

^{*}Correctional Facility is a practice location for providers rendering care to inmates in a prison, jail, reformatory, work farm, detention center, or any other similar facility maintained by Federal, State or local authorities for the purpose of confinement or rehabilitation of adult or juvenile criminal offenders. **NOTE:** Incarceration & Release Date must be included in your report.



Appendix C - Needy Patient Volume Report Layout

Patient Encounters are measured by counting unique visits based on date of service per provider per patient. Multiple claims for the same patient on the same day are counted as one visit for each rendering provider.

The Needy Patient Volume calculation using all places of services is:

- Numerator (Needy Patient Encounters):
 →Needy includes Medicaid Title XIX, CHIP Title XXI (KidsCare) & Patients Paying Below Cost (Sliding Scale)
- Denominator: All Patient Encounters [Needy + Non-Needy]
 Non-Needy includes Medicare, Private Insurance, Self-Pay, Commercial, etc.

Reporting Period is a continuous 90-day period in the prior calendar year.

Description	Field Format
Date of Service*	MM/DD/YYYY
Patient Date of Birth	MM/DD/YYYY
Patient Identifier (unique ID or if not available, SSN)	Alpha or Numeric
Patient Insurance ID (AHCCCS Member ID or Other Member ID)	Alpha or Numeric
Patient Name	Alpha
Payer Financial Class Medicaid, CHIP (KidsCare), Medicare, Private Insurance, Self-Pay, Commercial, etc. Correctional Facilities: Use Medicaid or Non-Medicaid description	Alpha
Payer Name (if applicable specify Health Plan Name)	Alpha
Payer Health Plan ID / Site ID (Medicaid or CHIP)	Numeric
Payer Medicaid/CHIP Coordination of Benefits For Medicaid Title XIX: Enter Medicaid Primary, Medicaid Secondary, Medicaid Tertiary, etc. For CHIP (KidsCare) Title XXI: Enter CHIP Primary, CHIP Secondary, CHIP Tertiary, etc.	Alpha
Place of Service (POS) Codes (include all Place of Services) Two-digit codes placed on health care professional claims to indicate the setting in which a service was provided.	Alpha or Numeric
Rendering/Servicing Provider Name	Alpha
Visit Count - Numerator (Enter 1= unique visit; 0 = duplicate visit)	Numeric
Visit Count - Denominator (Enter 1= unique visit; 0 = duplicate visit)	Numeric



Appendix D - Needy Practice Predominantly Report Layout

Patient Encounters are measured by counting unique visits based on date of service per provider per patient. Multiple claims for the same patient on the same day are counted as one visit for each rendering provider.

The Practice Predominantly calculation using all places of services is:

- Numerator: All FQHC/RHC/Tribal Clinic Patient Encounters [Place of Services inside facility only]
- Denominator: All Total Patient Encounters [All Place of Services inside & outside facility]

Reporting Period is a continuous 6-month period in the prior calendar year.

Description	Field Format
Date of Service*	MM/DD/YYYY
Patient Date of Birth	MM/DD/YYYY
Patient Identifier (unique ID or if not available, SSN)	Alpha or Numeric
Patient Insurance ID (AHCCCS Member ID or Other Member ID)	Alpha or Numeric
Patient Name	Alpha
Payer Financial Class Medicaid, CHIP (KidsCare), Medicare, Private Insurance, Self-Pay, Commercial, etc. Correctional Facilities: Use Medicaid or Non-Medicaid description	Alpha
Payer Name (if applicable specify Health Plan Name)	Alpha
Payer Health Plan ID / Site ID (Medicaid or CHIP)	Numeric
Payer Medicaid/CHIP Coordination of Benefits For Medicaid Title XIX: Enter Medicaid Primary, Medicaid Secondary, Medicaid Tertiary, etc. For CHIP (KidsCare) Title XXI: Enter CHIP Primary, CHIP Secondary, CHIP Tertiary, etc.	Alpha
Place of Service (POS) Codes (include all Place of Services) Two-digit codes placed on health care professional claims to indicate the setting in which a service was provided.	Alpha or Numeric
Rendering/Servicing Provider Name	Alpha
Visit Count - Numerator (Enter 1= unique visit; 0 = duplicate visit)	Numeric
Visit Count - Denominator (Enter 1= unique visit; 0 = duplicate visit)	Numeric



Appendix E – Definitions

Attestation

The attestation process allows the providers to attest to the Promoting Interoperability Program's as they demonstrate adoption, implementation, upgrade (AIU), or meaningful use of EHR technology. AIU attestations are not available after 2016.

Promoting Interoperability (PI)

A longitudinal electronic record of patient health information generated by one or more encounters in any care delivery setting. Included in this information are patient demographics, progress notes, problems, medications, vital signs, past medical history, immunizations, laboratory data and radiology reports. The Promoting Interoperability automates and streamlines the clinician's workflow. The Promoting Interoperability has the ability to generate a complete record of a clinical patient encounter - as well as supporting other care-related activities directly or indirectly via interface - including evidence-based decision support, quality management, and outcomes reporting.

Eligible Professionals (EP)

Physicians (Doctor of Medicine, Doctor of Osteopathy), Dentists, Nurse Practitioners, Certified Nurse Midwives and Physician Assistants (PA) practicing in a FQHC/RHC/Tribal Clinic led by the PA.

ePIF

An online application that interfaces with the CMS Registration and Attestation system and the Prepaid Medicaid Management Information System (PMMIS) to allow providers to complete applications for the Medicaid Promoting Interoperability (PI) Program for Arizona.

Meaningful Use

Use of certified EHR technology (CEHRT) to Improve quality, safety, efficiency, & reduce health disparities; Engage patients & families in their health care; Improve care coordination; Improve population & public health and all the while maintaining privacy and security.

Meaningful Use Exclusion

A reason or reasons associated with a Meaningful Use objective that can be selected, if applicable, to exempt a provider from having to meet the measure

Meaningful Use Exemption

Found mainly in the Clinical Quality Measures, this counts the number of members that were seen by a provider during the Meaningful Use Reporting Period, but were not eligible to be included in the measure being reported.

Meaningful Use Stages

Stage 1 Data Capture & Information Sharing: Requirements focus on electronic data capture and information sharing with the patient or other health care professionals.

Stage 2 / Stage 2 Modified Advanced Clinical Processes: Requirements focus on expanding Stage 1 requirements by emphasizing patient engagement and care coordination. Improvements to ease reporting requirements and align with other quality reporting programs (Stage 2 Modified).

Stage 3 Improved Outcome: Requirements focus on using CEHRT to improve health outcomes.

Patient Volume Methodology

Method in which an EP reports his/her patient encounters. Individual is the sum of patient encounters for a single EP. Aggregate is the sum of patient encounters for the entire practice (includes all providers).

Program Year

The calendar year in which a provider is attesting. Providers can participate and receive payment up to a maximum of 6 years.

Registration

The registration process allows the provider to participate in the Promoting Interoperability Program. Providers must complete a federal and state level registration process. *Only providers transferring from other States are permitted to register to set-up an ePIP account after Program Year 2016.*



Appendix F – Frequently Asked Questions regarding Registration

Q1	Can I switch between Medicare and Medicaid programs?
	Providers can switch between the Medicare and Medicaid programs any time before they receive their first incentive payment.
	Eligible Professionals can switch one time (before 2015) between the Medicare and Medicaid Incentive Programs if they have received one incentive payment.
Q2	Can I skip a year after I have started the Promoting Interoperability program?
	Eligible Professionals (EPs) in the Medicaid Promoting Interoperability (PI) program can skip a year without a Medicaid penalty. It is not necessary to notify Medicaid that you are skipping a year. When you
	return, you continue with the next payment year.
Q3	Are physicians who work in hospitals eligible to receive Medicaid Promoting Interoperability (PI) payments?
	Physicians who furnish substantially all, defined as 90% or more, of their covered professional services in an inpatient (POS 21) and emergency department (POS 23) of a hospital are not eligible for incentive payments under the Medicare and Medicaid Promoting Interoperability (PI) Programs.
Q4	Is my practice eligible to apply & receive payments through the Medicare and Medicaid Promoting Interoperability (PI) Programs?
	No, your practice cannot apply for payment.
	Attestations are submitted by individual Eligible Professionals (EPs) who can voluntarily re-assign payment to their practice.
Q5	Will Promoting Interoperability Payments be subject to audit?
	Incentive payments made to Eligible Professionals under the Medicaid Promoting Interoperability (PI) Program is subject to audit by the Promoting Interoperability Programs.
	AHCCCS is responsible for conducting the audit for your attestation. Unless otherwise indicated, you will be contacted by AHCCCS with instructions when you are selected for the State audit.
	PI audit questions can be directed to the Promoting Interoperability Post Payment Audit Team at: EHRPost-PayAudits@azahcccs.gov or 602.417.4440



Appendix F – Frequently Asked Questions regarding Registration

How often do I need to Register?							
You need to Register <u>once</u> in order to participate in the Promoting Interoperability Program. Thereafter, you must keep your registration information updated in each system.							
When updating information in your CMS registration, make sure that you "re-submit" you Registration information and allow 24 – 48 hours to feed to ePIP.							
Each time you attest, it is recommended that you review and update the "Contact Information" in both systems as needed.							
I registered in the CMS Registration & Attestation System but my registration is still showing 'Send for State Approval'. How can I troubleshoot the problem?							
After completing the registration in the CMS Registration and Attestation System, allow 24 to 48 hours for your registration information to transfer from that system to Arizona's Electronic Provider Incentive Payment System (ePIP).							
If your CMS registration status shows 'Sent for State Approval', please send an inquiry to Medicaid at EHRIncentivePayments@azahcccs.gov for assistance.							
If your CMS registration status shows 'Registration Started/Modified/In Progress', please resubmit your CMS registration.							
Can providers participating in the Medicare or Medicaid Promoting Interoperability (PI) Programs update their information (for example, if an address was mistakenly entered)? If so, will the State receive an update or full refresh of this information for its Medicaid Promoting Interoperability (PI) Program?							
Yes, providers who have registered for the Medicare or Medicaid Promoting Interoperability (PI) Programs may correct errors or update information through the registration module on the CMS registration website https://ehrincentives.cms.gov/hitech/login.action							
The updated registration information will be sent to the State.							
I previously received an Promoting Interoperability payment from another Medicaid State and have since moved to Arizona. Can I continue to participate in the program?							
Yes, you can continue to participate in the Arizona Medicaid Promoting Interoperability (PI) Program.							
First you must update your changes in the CMS Registration & Attestation System and then register in the State's Registration & Attestation System to create your ePIP account.							



Appendix F – Frequently Asked Questions regarding Attestations

O10

I am ready to start a new attestation but I do not see that option when I log in to ePIP. What are the possible reasons for such?

If a payment decision has not been issued for the prior Program Year in which you attested, you cannot begin a new Program Year attestation.

If your previous attestation was denied or rejected, you may need to have your attestation refreshed.

In any instance if you cannot start a new Program Year, please email the Promoting Interoperability Program team at EHRIncentivePayments@azahcccs.gov.

Q11

How do I know if my Promoting Interoperability (PI) system is certified?

The Medicare and Medicaid Promoting Interoperability (PI) Programs require the use of certified EHR technology, as established by a set of standards and certification criteria.

EHR technology needs to be certified by an ONC-Authorized Testing and Certification Body (ONC-ATCB) in order to qualify for incentive payments. The Certified Health IT Product List (CHPL) is available at http://www.healthit.hhs.gov/CHPL. Providers must maintain the proper certification requirements & submit the required documentation to demonstrate that their EHR technology is properly certified.

Q12

How do we submit documentation to support the attestation?

ePIP is the State's repository for storing your attestation information. Providers are required to upload their documentation at the time of attestation. Passwords should follow standard operating procedures to prevent access to your ePIP accounts.

The ePIP website, https://www.azepip.gov/, has a Hypertext Transfer Protocol Secure (HTTPS) feature which has a built in communications protocol for secure communication over a computer network. Therefore, documents uploaded to ePIP are secure and encrypted.

Q13

How can I change my attestation information after I have attested for the Medicaid Promoting Interoperability (PI) Program?

If you discover that the information you entered during your Medicaid attestation was not complete and accurate for some reason, please email Medicaid at EHRIncentivePayments@azahcccs.gov.



Appendix F – Frequently Asked Questions regarding Meaningful Use

Q14

What is the deadline for Medicaid Eligible Professionals to submit attestations for Program Year 2018?

Eligible Professionals participate in the Medicaid Promoting Interoperability (PI) Programs on a calendar year basis.

Generally, the Medicaid attestation deadline is 90-days following the end of the calendar year. At this time, the deadline for Program Year 2018 has been extended to **August 31**, **2019**.

Q15

What are the reporting periods for Eligible Professionals participating in the Promoting Interoperability (PI) Program?

For Program Year 2018, the reporting periods are as follows:

<u>Volume</u> (select a period from 2017):

Patient Volume - a continuous 90-day period in the prior calendar year

Hospital-Based - a 12-month period in the prior calendar year

Practice Predominantly - continuous 6-month period in the prior calendar year

Meaningful Use (select a period from 2018):

The Promoting Interoperability reporting period for the Meaningful Use Objectives & the Clinical Quality Measures is a continuous 90-day period within the calendar year.

Q16

Under the Medicare and Medicaid Promoting Interoperability (PI) Program, who is responsible for demonstrating meaningful use of certified EHR technology, the provider or the vendor?

To receive an Promoting Interoperability payment, the Eligible Professional is responsible for demonstrating meaningful use of certified EHR technology under both the Medicare and Medicaid Promoting Interoperability (PI) programs.

Q17

Is there a penalty if I start the Promoting Interoperability program and do not attest to Meaningful Use?

Providers who have a Medicare patient population and have not attested to Meaningful Use will have a reduction in Medicare payments.

Providers that do not serve Medicare members are not penalized if they do not attest or if they withdraw from the Medicaid Promoting Interoperability (PI) Program after receiving an incentive payment.



Appendix F – Frequently Asked Questions regarding Payment

I am choosing to reassign my PI payment to my practice. Will I have any financial liability if I do so?

The State of Arizona issues 1099s to the Payee (recipient) of the Promoting Interoperability funds. If you have reassigned your payment to your practice, you will not personally receive a 1099. For more information on 1099s, visit the AHCCCS website at https://www.azahcccs.gov/PlansProviders/CurrentProviders/EHR/.

Click the Payment drop down and see IMPORTANT TAX INFORMATION.

Q19 How is the Eligible Professional payment amounts determined?

Medicaid EPs can receive a maximum of \$63,750 over a six year period. Note: There are special eligibility & payment options for Pediatricians.

Q20 How often are payments made?

Payments are disbursed once per month via Electronic Funds Transfer.

Are payments from the Medicare and Medicaid Promoting Interoperability (PI) Programs subject to federal income tax?

We note that nothing in the Act excludes such payments from taxation or as tax-free income. Therefore, it is our belief that incentive payments would be treated like any other income. Providers should consult with a tax advisor or the Internal Revenue Service regarding how to properly report this income on their filings.

Are payments from the Medicare and Medicaid Promoting Interoperability (PI) Programs subject to recoupments?

Both Medicare and Medicaid are required to recoup any or all portions of the Promoting Interoperability payment if any of the following conditions are determined:

- Provider or Payee received an improper payment
- Provider does not meet the requirements of the program
- Evidence of fraud and abuse

Q23 How long will it take to receive a payment?

We must first perform the pre-payment audit. The Promoting Interoperability Team strives to complete within eight (8) weeks of attestation during off peak periods. Delays are experienced when waiting for missing information, resolving issues, during peak periods, training or staffing changes.



Appendix G – Electronic Funds Transfer ACH Form Instructions

			CALTH CARE COST CONTAINMENT SYSTEM orization Agreement Instructions 25530 Physician A7 85003	.C-
			x 25520, Phoenix, AZ 85002	System
			PROVIDER INFORMATION	
II.	Provider Name		Complete legal name of institution, corporate entity, practice or individual provider	Required
	Doing Business		The trade name, or fictitious business name, under which the business or operation is conducted and presented to the world	
ď	As Name (DBA)		is not the legal name, the legal person (or persons) who actually own it and are responsible for it	Optional
	Provider Address			
į		Street	The number and street name where a person or organization can be found	Required
5		City	City associated with provider address field	Required
		State/Province	2 Character Code associated with the State/Province/Region of the applicable Country	Required
		Zip Codel Postal Code	5 or 15 Character Code	Required
t			PROVIDER IDENTIFIERS INFORMATION	ricquires
E	Provider Identifie	s		
SECTION 2		Provider Federal Tax Identification Number (TIN) or Employer Identification Number (EIN)	A Federal Tax Identification Number also known as an Employer Idenfication Number (EIN) used to identify a business entity; Numeric, 9 digits	Required
		National Provider Identifier (NPI)	A Health Insurance Poratbilty Accountabilty Act (HIPAA) - Required when provider has been enumerated with an NPI; Numeric, 10 digits	Optional
		Trading Partner ID	AHCCCS Povider ID; 6 digits- 2 digits	Required
			PROVIDER CONTACT INFORMATION	
	Provider Contact Name		Name of a contact in provider office for handling EFT issues	Demina
_	i danie		Totalle of a contact in provider office for finding ET 1 55465	Required
		Title Tel Number	Number associated with contact person; Numeric, 10 digits	Optional
,		Tel Number Est	Taumber associated with contract person, realienc, to digits	Required Optional
5				may not
		Email Address	An electronic mail address at which AHCCCS might contact the provider	have one
		Fas Number	A number at which the provider can be sent facsimiles	Optional
T			PROVIDER AGENT INFORMATION - IF APPLICABLE	
ı	Provider Agent Na	ame	Name of provider's authorized agent	Required
ı,	Agent Address			
		Street	The number and street name where a person or organization can be found	Required
		Cite	City associated with provider address field	Required
		State/Province	2 Character Code associated with the State	Required
		Zip Code/Postal Code	5 or 15 Character Code	Required
	Provider Agent Contact Name		Name of a contact in agent office for handling EFT issues	Required
		Tel Number	Number associated with contact person; Numeric, 10 digits	Required
		Tel Number Est		Optional
				Required
		Email Address	An electronic mail address at which AHCCCS might contact the provider	may not have one
		Fax Number	A number at which the provider can be sent facsimiles	Optional



Appendix G – Electronic Funds Transfer ACH Form Instructions (continued)

			FINANCIAL INSTITUTION INFORMATION								
	Financial Institution Name		Official name of the provider's financial institution								
	Institution		Chiefa Halle Civile protect 2 manda management								
	Address										
		Street	Street address associated with receiving depository financial institution name field	Required							
		City	City associated with receiving depository financial institution address field	Required							
		State/Province	2 Character Code associated with the State	Required							
		Code	5 or 15 Character Code								
		Tel Number	A contact telephone number at the provider's bank	Optional							
		Tel Number Est		Optional							
0	Institution Routing Number		A 9-digit identifier of the financial institution where the provider maintains an account to which payments are to be deposited	Required							
SECTION 5	at Financial Institution		The type of account the provider will use to receive EFT payments, e.g., Checking, Saving	Required							
SI	Account Number with Financial Institution		Provider's account number at the financial institution to which EFT payments are to be deposited	Required							
	Account Number Linkage to Provider Identifier		Provider preference for grouping (bulking) claim payments – must match preference for v5010 X12 835 remittance advice	Required; select from one of the two below							
		Provider Federal Tax Identification Number (TIN)	Numeric, 9 digits	Optional – required if NPI is not applicable							
		or National Provider Identifier (NPI)	Numeric, 10 digits	Optional – required if TIN is not applicable							
			SUBMISSION INFORMATION								
	Reason for Submi	ssion									
		New Enrollment		Required							
9		•	Required								
₫	IIIGIQQE VIÇII	Cancel Enrollment									
SECTION 6	Enrollment Submission										
		Yoided Check	A voided check is attached to provide confirmation of identification/account numbers	Required							
		er .									
		Bank Letter	A letter on bank letterhead that formally certifies the account owners routing and account numbers	Required							
	AUTHORIZATION										
	Authorized Signat	ure	The signature of an individual authorized by the provider or its agent to initiate modify or terminate an enrollment.								
SECTION 7		Print Name of Authorized Signer	The printed name of the person submitting the form	Required							
E		Title	The title of person signing the form	Optional							
SE	Submission Date Requested EFT		The date on which the enrollment is submitted - CCYYMMDD	Required							
	Start/Change/Ca ncel Date		The date on which the requested action is to begin - CCYYMMDD	Required							

For a full, printable PDF of this document, please click on the following link, <u>Click Here</u>



Appendix H – Electronic Funds Transfer ACH Form Sample

	ATE OF ARIZONA	– ARIZONA HEA	ALTH CARE CO	ST C	ONTAL	NMENT SYSTEM	ıſ						All				
	ctronic Funds Transfer (Aŀ	HC(CS		
	n: AHCCCS Finance- MI Number: 602-258-5943	D 5400, P.O. Box 2:	5520, Phoenix, A2	Z 8500	02								Arizona He	alth Care Cost Co	ntoinment System		
		* REQUIRED I					l proven										
							+ KEQUIK	ŒD FIELD	IF SECTION I	S APPLICA	BLE (2E)	CHON 3)					
	PROVIDER IDENTIFIER	R INFORMATION															
	Provider Name * _			_				Doit	ng Business .	As Name	(DBA)						
N 1	Provider Address																
SECTION	1104444114441635	Street *				Cit	y *		State/Pr	ovince ?	k		Z	ip Code/	Postal Coo	ie *	
SE									*								
	Provider Federal Tax	Identification Nu	mber (TIN) or	Empl	loyer Id	lentification Nu	mber (EIN)										
	National Provider Identif	ier (NPI) *					Tra	ding Partn	er ID(AHCCC	S Provider 1	Number)	*					
	PROVIDER CONTACT	INFORMATION															
ON 2		Provider Cont	act Name	*					Ti	tle *							
SECTION 2																	
SE	Telephone Nun	nber & Extension	*														
													_				
	PROVIDER AGENT INF	Email Address ORMATION - IF	* APPLICABLE						Fax Nun	iber							
	Provider Agent Name																
	1 Tovider Agent Ivanie																
3	Agent Address	Street +				City +		Stat	e/Province +	.		Zip Co	ode/Pos	tal Code	+		
SECTION 3																	
SEC		Provider Ages	nt Contact Nam	ıe +				Title									
		Telephone Nun	nber & Extensi	on +													
		Email	Address +				_	Fax Nun	nber								
	FINANCIAL INSTI	TUTION INFO	ORMATION														
	Financial Institution	Name *															
			_														
						_				_							
	Financial Institution A	ddress	Street 3	įt į		_	City	*		State 3	ķ				Zip Cod	e/] *	
					extension	- m	City	*		State 3	ķ				Zip Cod	e/] *	
ON 4		ddress	ephone Number	& E	Extensio	- on	City	*		State 3	k				Zip Cod	e/] *	
SCTION 4		al Institution Tele		& E	Extensio	m	City	aje		State 3	k		_		Zip Cod	e/I*	
SECTION 4	Financi	al Institution Tele	ephone Number	& E		n Checking	City	* Savings		State 3	*				Zip Cod	e/I *	
SECTION 4	Financial Institution Ro	al Institution Tele outing Number nancial Institution	ephone Number	& E			City			State 3	k				Zip Cod	e/] *	
SECTION 4	Financial Institution Ro Type of Account at Fi	al Institution Tele outing Number nancial Institution	ephone Number	& E			City			State 3	k				Zip Cod	e/] *	
SECTION 4	Financial Institution Ro Type of Account at Fi Provider's Account No Account Number Link	al Institution Tele outing Number nancial Institution number with Finan	ephone Number a n n cial Institution	r & E	*		City		National Pro			iumber			Zip Cod	e/] *	
SECTION 4	Financial Institution Ro Type of Account at Fi Provider's Account No Account Number Link	al Institution Tele outing Number nancial Institution	ephone Number a n n cial Institution	r & E	*				National Pro			umber			Zip Cod	e/] *	
SECTION 4	Financial Institution Ro Type of Account at Fi Provider's Account No Account Number Link	al Institution Tele outing Number nancial Institution umber with Finar tage to Provider vider's Federal T	ephone Number a n n cial Institution	r & E	*				National Pro			umber			Zip Cod	e/] *	
	Financial Institution Re Type of Account AF Provider's Account Number Link Pro	al Institution Tele outing Number nancial Institution umber with Finar tage to Provider vider's Federal T	ephone Number a n n cial Institution	r & E	* mber				National Pro	wider Ider		umber		Cancel Enr		e/] *	
	Financial Institution Re Type of Account AF Provider's Account Number Link Pro SUBMISSION INFORM	al Institution Tele outing Number nancial Institution umber with Finar tage to Provider vider's Federal T	ephone Number an acial Institution Identifier ax Identification	r & E	* [Checking	OR	Savings	Change Er	wider Ider	itifier N					e/] *	
SECTION 5 SECTION 4	Financial Institution Ref Type of Account At Fi Provider's Account Number Link Prov SUBMISSION INFORM Reason for Submission	al Institution Tele outing Number nancial Institution umber with Finar tage to Provider vider's Federal T	phone Number an acial Institution Identifier ax Identification	r & E	* [white is a second of the content	Checking	OR ed check is at	Savings ttached to	Change E	wider Ider	ntifier N	tion/accor	unt num	bers	rollment	e/] *	
	Financial Institution Ro Type of Account at Fi Provider's Account Number Link Prov SUBMISSION INFORM Reason for Submission Include with Enrollment	al Institution Tele outing Number nancial Institution umber with Finar tage to Provider vider's Federal T	phone Number an acial Institution Identifier ax Identification	r & E	* [white is a second of the content	Checking	OR ed check is at	Savings ttached to	Change E	wider Ider	ntifier N	tion/accor	unt num	bers	rollment	e/] *	
	Financia Institution Ro Type of Account at Fi Provider's Account Number Link Pro SUBMISSION INFORM Reason for Submission Include with Enrollment	al Institution Tele outing Number nancial Institution umber with Finar tage to Provider vider's Federal T	phone Number a a a a a a a a a	c & E	* Woide	Checking	OR ed check is at	Savings ttached to	Change Esprovide confin	avoider Iden	dentifica	tion/accor	unt num	bers count num	ollment		
	Financial Institution Ro Type of Account at Fi Provider's Account Number Link Prov SUBMISSION INFORM Reason for Submission Include with Enrollment	al Institution Tele outing Number mancial Institution umber with Finar tage to Provider vider's Federal T IATION Submission	phone Number and a scial Institution Identifier ax Identification * Arizona Departme	C & E	* Woide	Checking New Enrollment d Check : A void Letter : A letter o	OR ed check is at n bank letterf	Savings ttached to thead that for	Change Er	arollment mation of its	dentifica	tion/accor	unt num	ount num	ollment		syments
	Financial Institution Ro Type of Account at Fi Provider's Account N Account Number Link Pro SUBMISSION INFORM Reason for Submission Include with Enrollment: AUTHORIZATION Pursuant to A R.S. Sec. 35- oved to me via Automated	al Institution Tele outing Number mancial Institution umber with Finar rage to Provider vider's Federal T IATION Submission 185, I authorize the Clearing House (AC	phone Number a a a a a a a a a	OR	* Voide Voide Administr	New Enrollment d Check: A void Letter: A letter o ration (ADOA), G na and AHCCCSA	OR ed check is at n bank letterf	Savings ttached to thead that for the ACH parties of the ACH parties o	Change Er provide confu ormally certifie (GAO) and the syments in the	arollment mation of its the account Arizona Heinancial inst	dentifica unt owner that Care trutton and	ers routing	unt num	ount num ystem (AF d above.	bers	process pa	
	Financial Institution Ro Type of Account at Fi Provider's Account Ni Account Number Link Pro SUBMISSION INFORM Reason for Submission Include with Enrollment : AUTHORIZATION Pursuant to A.R.S. Sec. 35- owed to me via Auttomated * 1 recognize that if I fail	al Institution Tele outing Number mancial Institution umber with Finar rage to Provider vider's Federal T ATION Submission 185, I authorize the Clearing House (AC Lto provide comple	phone Number and a street and accurate is	OR	* Voide Voide Bank Administration on Arizon	New Enrollment d Check: A void Letter: A letter or ration (ADOA), G na and AHCCCSA	OR ed check is at n bank lettertheneral Account shall deposit form, the proc	Savings ttached to the ad that for the ACH particle accessing of the the ACH particle accessing on the ACH particle accessing on the the ACH particle accessing on the	Change Errovide confinence of the confinence of	arollment mation of its the account of a constant of the account of a constant of the account of	dentifica dentifica tith Care titution and adde important	tion/accor ers routing Cost Conta dd account	unt num g and acc ainment S designate	bers count num ystem (AF d above.	bers ICCCSA) to	process pr	made.
	Financial Institution Ro Type of Account Ni Account Number Link Pro SUBMISSION INFORM Reason for Submission Include with Enrollment: AUTHORIZATION Pursuant to A.R.S. Sec. 35- owed to me via Automated * I recognize that if I fail authorize the State of Aria minurificient balance to al	al Institution Tele outing Number nancial Institution umber with Finat tage to Provider vider's Federal T LATION Submission 185, I authorize the Clearing House (AC Lto provide complete) Lto provide complete Lto with Additional Company Action Lto provide complete Lto with Additional Company Action Lto with Additional Company Lto with Action Lto	phone Number and a street and action action and action action and action a	OR State of a tate of	* Voide Bank Administ of Arizo ation on	New Enrollment d Check: A void Letter: A letter or and AHCCCSA this authorization and AHCCCSA to	OR ed check is at n bank letterth seneral Account shall deposit form, the procure of the procur	Savings ttached to the ad that for the ACH pacessing of the selectronically payment of payment of payment of the selectronically payment of the selectronical pa	Change En provide confluence of the confluence o	arollment mation of in the state of in the sta	dentifica ant owner tuttion an AACH	cost Control cost	g and accaminent S designate my electric timeline:	count num ystem (AFd above. onic payme	ollment	process pa	made. ed or has are repaid.
SECTION 5	Financial Institution Ro Type of Account at Fi Provider's Account Ni Account Number Link Prov SUBMISSION INFORM Reason for Submission Include with Enrollment i AUTHORIZATION Pursuant to A.R.S. Sec. 35- owed to me via Automated * I recognize that if I fail Lauthorize the State of Aria an insufficient balance to at If decide to change or rever	al Institution Tele buting Number mancial Institution umber with Finar tage to Provider vider's Federal T IATION Submission 185, I authorize the Clearing House (AC Ito provide comple zona and AHCCCS) low withdrawal, the set his authorizatio	phone Number 1	OR State of a tate of	* Voide Bank Administ of Arizo ation on	New Enrollment d Check: A void Letter: A letter or and AHCCCSA this authorization and AHCCCSA to	OR ed check is at n bank letterth seneral Account shall deposit form, the procure of the procur	Savings ttached to the ad that for the ACH pacessing of the selectronically payment of payment of payment of the selectronically payment of the selectronical pa	Change En provide confluence of the confluence o	arollment mation of in the state of in the sta	dentifica ant owner tuttion an AACH	cost Control cost	g and accaminent S designate my electric timeline:	count num ystem (AFd above. onic payme	ollment	process pa	made. ed or has are repaid.
SECTION 5	Financial Institution Ro Type of Account at Fi Provider's Account N Account Number Link Pro SUBMISSION INFORM Reason for Submission Include with Enrollment AUTHORIZATION Pursuant to A.R.S. Sec. 35- owed to me via Automated * I recognize that if I fail Lauthorize the State of Aria an insufficient balance to at If decide to change or rew the day that ADOA GAO	al Institution Tele buting Number mancial Institution umber with Finar tage to Provider vider's Federal T IATION Submission 185, I authorize the Clearing House (AC I to provide comple zona and AHCCCS/ low withdrawal, the ske this authorizatio and AHCCCS/ provide comple con and AHCCCS/ provide con and AHCCCS/ provi	ephone Number a	OR OR OR OR Interest of A State of attention of the detate of I must	* Voide Bank Administration of Arizonation forward	New Enrollment d Check: A void Letter: A letter o ration (ADOA), G na and AHCCCSA this authorization d account all amou and AHCCCSA to such notice to AE	OR on bank lettern n bank lettern shall deposit form, the proc nts deposited of withhold any CCCSA, Attn	Savings ttached to the ad that ft the ACH pa's payment of the ACH payment payment of the ACH payment payment of the ACH payment payme	Change Er provide confin provide confin provide confin provide (GAO) and the provide confine p	nrollment Arizona He accordinate in a state of a factor of the state of	dentifica unt owne lith Care tutution an ade impor	cost Conta da account of a rules and a AHCCC 20, Phoenin	g and accasinment S designate my electronic timeline: CSA until x, AZ 850	ount num ystem (AF d above. onic payme the errone 002. The cl	ollment	process prices prices of a discount is closed ad amounts is closed and amounts is closed at a cartion is etc.	made. ed or has are repaid. ffective on
SECTION 5	Financial Institution Ro Type of Account at Fi Provider's Account Ni Account Number Link Prov SUBMISSION INFORM Reason for Submission Include with Enrollment i AUTHORIZATION Pursuant to A.R.S. Sec. 35- owed to me via Automated * I recognize that if I fail Lauthorize the State of Aria an insufficient balance to at If decide to change or rever	al Institution Tele outing Number nancial Institution umber with Finar tage to Provider's Federal T ATION Submission 185, I authorize the Clearing House (AC I to provide comple zona and AHCCCS. Jow withdrawal, the ke this authorization and AHCCCS and AHCCCS and and AHCCCS and and AHCCCS of a gree to comply we d agree to comply we	phone Number Anizona Departme Anizona Departme	OR OR In the datate of I must	* Voide Bank Administration on Arizonation forward	Checking	OR ed check is at n bank letterh eneral Account shall deposite form, the pro- to withhold any ICCCSA, Attra verning paymen	Savings Sav	Change Er provide confin provide confin provide confin provide (GAO) and the provide confine p	nrollment Arizona He accordinate in a state of a factor of the state of	dentifica unt owne lith Care tutution an ade impor	cost Conta da account of a rules and a AHCCC 20, Phoenin	g and accasinment S designate my electronic timeline: CSA until x, AZ 850	ount num ystem (AF d above. onic payme the derrone 002. The cl	ollment	process prices prices of a discount is closed ad amounts is closed and amounts is closed at a cartion is etc.	made. ed or has are repaid. ffective on
	Financial Institution Ro Type of Account at Fi Provider's Account N Account Number Link Pro SUBMISSION INFORM Reason for Submission Include with Enrollment AUTHORIZATION Pursuant to A.R.S. Sec. 35- owed to me via Automated * I recognize that if I fail I authorize the State of Aria an insufficient balance to change or revet the day that ADOA (GAO. I certify that I have read an amended, or repealed. I cor I authorize the State of Aria	al Institution Tele buting Number mancial Institution umber with Finar tage to Provider vider's Federal T ATION Submission 185, I authorize the Clearing House (AC I to provide comple zona and AHCCCS/ and AHCCSA pro d agree to comply of d agree to comply and agree to comply agree to comply and agree to comply and agree to comply agree to comply and agree to comply agree to comply and agree to	ephone Number a cial Institution Identifier ax Identification * Arizona Departme H) deposits. The te and accurate in A to withdraw from 1 recognize that cess the request. in, i recognize that cost of the recognition of	OR OR OR In the datate of I must izona a se rule electron	* Voide	New Enrollment d Check: A void Letter: A letter o ration (ADOA), G na and AHCCCSA this authorization d account all amou and AHCCCSA t such notice to AF CCCSA's rules go they conflict with fers to my account	OR ed check is at n bank lettern in bank lettern form, the proc on withhold any CCCSA, Attn werning payme this authoriza without advan	Savings Sav	Change Er provide confine mally certifie (GAO) and the hyments in the i e form may be y in error in acc wed to me by t ept., Mail Drop tronic transfers	nrollment Anzona He according to the State of the State o	dentifica unt owne lith Care tutution an ade impor	cost Conta da account of a rules and a AHCCC 20, Phoenin	g and accasinment S designate my electronic timeline: CSA until x, AZ 850	ount num ystem (AF d above. onic payme the derrone 002. The cl	ollment	process prices prices of a discount is closed of a mounts is closed of a mounts is closed of a mounts of the control of the co	made. ed or has are repaid. ffective on
SECTION 5	Financial Institution Ro Type of Account Ni Account Number Link Provider's Account Ni Account Number Link Pro SUBMISSION INFORM Reason for Submission Include with Enrollment: AUTHORIZATION Pursuant to A.R.S. Sec. 35- owed to me via Automated * I recognize that H I I ail I authorize the State of Aria an insufficient balance to al If I decide to change or revet the day that ADOA GAO I certify that I have read an amended, or repealed. I cor I authorize the State of Aria I certify that I have read an amended, or repealed. I cor	al Institution Tele buting Number mancial Institution umber with Finar tage to Provider vider's Federal T ATION 185, I authorize the Clearing House (AC 1 to provide comple com and AHCCCS, low withdrawal, the set his authorizatio and AHCCSA pro d agree to comply wesent to, and agree to com and AHCCSS, ed to contract for the	ephone Number Accial Institution	OR Num OR OR Int of A A State of I must izona a ser rule dectron eposits	* Woide Bank Bank Administration on Administration forward Arizonaand AH and A	New Enrollment d Check: A void Letter: A letter o ration (ADOA), G na and AHCCCSA this authorization d account all amous and AHCCCSA t such notice to AF CCCSA's rules go they conflict with fers to my account	OR ed check is at n bank letterf seneral Account shall deposit form, the process of the process	Savings Sav	Change Er provide confine mally certifie (GAO) and the hyments in the i e form may be y in error in acc wed to me by t ept., Mail Drop tronic transfers	nrollment Anzona He according to the State of the State o	and emperature and an emperature and an emperature and emperature	tion/accorders routing Cost Contaid account of the cost of the co	and accasined to a signature to timeline: CSA until x, AZ 850 signature	ount num ystem (AF d above. onic payme the derrone 002. The cl	ollment	process prices prices of a discount is closed of a mounts is closed of a mounts is closed of a mounts of the control of the co	made. ed or has are repaid. ffective on
SECTION 5	Financial Institution Ro Type of Account at Fi Provider's Account N Account Number Link Pro SUBMISSION INFORM Reason for Submission Include with Enrollment AUTHORIZATION Pursuant to A.R.S. Sec. 35- owed to me via Automated * I recognize that if I fail I authorize the State of Aria an insufficient balance to change or revet the day that ADOA (GAO. I certify that I have read an amended, or repealed. I cor I authorize the State of Aria	al Institution Tele buting Number mancial Institution umber with Finar tage to Provider vider's Federal T ATION 185, I authorize the Clearing House (AC 1 to provide comple com and AHCCCS, low withdrawal, the set his authorizatio and AHCCSA pro d agree to comply wesent to, and agree to com and AHCCSS, ed to contract for the	ephone Number Accial Institution	OR Num OR OR Int of A A State of I must izona a ser rule dectron eposits	* Woide Bank Bank Administration on Administration forward Arizonaand AH and A	New Enrollment d Check: A void Letter: A letter o ration (ADOA), G na and AHCCCSA this authorization d account all amous and AHCCCSA t such notice to AF CCCSA's rules go they conflict with fers to my account	OR ed check is at n bank letterf seneral Account shall deposit form, the procents deposited o withhold any ICCCSA, Attn without advant, and that all me the seneral account in a seneral account of the sener	Savings Sav	Change Er provide confine mally certifie (GAO) and the hyments in the i e form may be y in error in acc wed to me by t ept., Mail Drop tronic transfers	urollment mation of is the account of the state of the st	addentifica Number of the state	tion/accorders routing Cost Contaid account of the cost of the co	and accasined to a signature to timeline: CSA until x, AZ 850 signature	ount num ystem (AF d above. onic payme the derrone 002. The cl	ollment	process prices prices of a discount is closed of a mounts is closed of a mounts is closed of a mounts of the control of the co	made. ed or has are repaid. ffective on
SECTION 5	Financial Institution Ro Type of Account Ni Provider's Account Ni Account Number Link Prov SUBMISSION INFORM Reason for Submission Include with Enrollment: AUTHORIZATION Pursuant to A.R.S. Sec. 35- owed to me via Automated 1 recognize that H H all I authorize the State of Aria ninsufficient balance to al If decide to change or reve the day that ADOA GAO I certify that I have read an amended, or repealed. I co I authorize the State of Aria I certify that I an authorize The financial institution	al Institution Tele outing Number mancial Institution umber with Finar tage to Provider vider's Federal T ATION Submission 185, I authorize the Clearing House (AC I to provide comple cona and AHCCCS.) low withdrawal, the to submission and AHCCCS. con and AHCCCS. do to contract for the can process CCD+	ephone Number Accial Institution	OR Num OR OR Int of A A State of I must izona a ser rule dectron eposits	* Woide Bank Bank Administration on Administration forward Arizonaand AH and A	New Enrollment d Check: A void Letter: A letter o ration (ADOA), G na and AHCCCSA t this authorization d account all amou and AHCCCSA t such notice to AE CCCSA's rules go they conflict with first to my account and they account that they are they account that they are they account and they account that they are they account that they are they account that they are the they are the they are the they are the they are the they are they are they are the they are the they are they are they are they are the they	OR ed check is at a n bank letter from the process of the process	Savings Sav	Change Er provide confine mally certifie (GAO) and the hyments in the i e form may be y in error in acc wed to me by t ept., Mail Drop tronic transfers	urollment mation of is the account of the state of the st	and emperature and an emperature and an emperature and emperature	Cost Control da daccount of Arnules and and AHCCC 20, Phoenin	and accasined to a signature to timeline: CSA until x, AZ 850 signature	ount num ystem (AF d above. onic payme the derrone 002. The cl	ollment	process prices prices of a discount is closed of a mounts is closed of a mounts is closed of a mounts of the control of the co	made. ed or has are repaid. ffective on
SECTION 5	Financial Institution Ro Type of Account Ni Type of Account Ni Account Number Link Prov SUBMISSION INFORM Reason for Submission Include with Enrollment: AUTHORIZATION Pursuant to A.R.S. Sec. 35- owed to me via Automated * I recognize that HI Ini I authorize the State of Aria an insufficient balance to al If Jecide to change or revet the day that ADOA/GAO I certify that I have read an amended, or repealed. I authorize the State of Aria I certify that I an authorize The financial institution Authorized Signature * Authorized Signature	al Institution Tele outing Number mancial Institution umber with Finar tage to Provider vider's Federal T ATION Submission 185, I authorize the Clearing House (AC I to provide comple cona and AHCCCS.) low withdrawal, the to submission and AHCCCS. con and AHCCCS. do to contract for the can process CCD+	ephone Number Accial Institution	OR Num OR OR Int of A A State of I must izona a ser rule dectron eposits	* Woide Bank Bank Administration on Administration forward Arizonaand AH and A	New Enrollment d Check: A void Letter: A letter o ration (ADOA), G na and AHCCCSA this authorization d account all amous and AHCCCSA t such notice to AF CCCSA's rules go they conflict with fers to my account	OR ed check is at n bank lettern hand lettern hand lettern from, the procurs deposited of withhold any ICCCSA, Attn werning payment this authoriza without advannt, and that all formation.	Savings Savings ttached to: tting Office so the ACH pi payment of the AC	Change Er provide confine mally certifie (GAO) and the hyments in the i e form may be y in error in acc wed to me by t ept., Mail Drop tronic transfers	arollment Arizona Hes account of the State of 1 of 5400, P.O. as they exist	and emperature and an emperature and an emperature and emperature	tion/accorders routing Cost Contaid account of the cost of the co	and accasined to a signature to timeline: CSA until x, AZ 850 signature	ount num ystem (AF d above. onic payme the derrone 002. The cl	ollment	process prices prices of a discount is closed of a mounts is closed of a mounts is closed of a mounts of the control of the co	made. ed or has are repaid. ffective on

For a full, printable PDF of this document, please click on the following link, Click Here



Appendix I – Contact Us

Need Help with:	Contact Us:					
Medicaid Promoting	AHCCCS PI Pre-Payment Staff					
Interoperability (PI) Program	602-417-4333					
	Email: EHRIncentivePayments@azahcccs.gov					
	Website: Arizona Medicaid EHR Incentive Program					
	AHCCCS Promoting Interoperability Post Payment Staff					
	602-417-4440					
	Email: EHRPost-PayAudits@azahcccs.gov					
Having Trouble with:	Help is Available:					
CMS Registration process	CMS Information Center					
	888-734-6433					
	Website: CMS Medicare and Medicaid EHR Incentive Programs					
AHCCCS Provider Number, NPI, or	AHCCCS Provider Registration					
TIN	602-417-7670 (option 5) Maricopa County					
	800-794-6862 Outside Maricopa County					
	800-523-0231 Out-of-State					
	Website: AHCCCS Provider Registration Unit					
Electronic Funds Transfer (EFT)	AHCCCS Finance					
	602-417-5500					
	Website: Automated Clearing House (ACH) Vendor Authorization Form					
ePIP System	AHCCCS PI Staff					
	602-417.4333					
	Website: ePIP Systems for Registration & Attestation					
No-Cost Education & Assistance	Arizona Health-e Connection (AzHeC)					
for HIT / HIE	602-688-7200					
	Email: ehr@azhec.org					





Website: Arizona Medicaid EHR Incentive Program

602.417.4333

EHRIncentivePayments@azahcccs.gov

Thank you for your interest in the Promoting Interoperability Program

